



Revista Facultad Nacional de Agronomía Medellín

ISSN: 0304-2847

ISSN: 2248-7026

Facultad de Ciencias Agrarias - Universidad Nacional de Colombia

Cuenca-Cuenca, Edison W.; Puentes-Páramo, Yina J.; Menjivar-Flores, Juan C.
Efficient use of nutrients in fine aroma cacao in the province of Los Ríos-Ecuador

Revista Facultad Nacional de Agronomía Medellín, vol.
72, no. 3, 2019, September-December, pp. 8963-8970
Facultad de Ciencias Agrarias - Universidad Nacional de Colombia

DOI: <https://doi.org/10.15446/rfnam.v72n3.74862>

Available in: <https://www.redalyc.org/articulo.oa?id=179961330009>

- How to cite
- Complete issue
- More information about this article
- Journal's webpage in redalyc.org

redalyc.org

Scientific Information System Redalyc

Network of Scientific Journals from Latin America and the Caribbean, Spain and Portugal

Project academic non-profit, developed under the open access initiative

Efficient use of nutrients in fine aroma cacao in the province of Los Ríos-Ecuador

Uso eficiente de nutrientes en cacao fino de aroma en la provincia de Los Ríos-Ecuador

doi:10.15446/rfnam.v72n3.74862

Edisson W. Cuenca-Cuenca^{1*}, Yina J. Puentes-Páramo² and Juan C. Menjivar-Flores³

ABSTRACT

Keywords:

Agronomic efficiency
Essential nutrient
Fertilization
Nutrient recovery
efficiency

Soil nutrients are vital to high production of cacao (*Theobroma cacao* L.); however, excessive use of fertilizers affects the environment and profitability of this crop. This research aimed to determine the efficient use of nutrients (EUN) for nitrogen (N), phosphorus (P) and potassium (K) in four fine aroma cacao clones (EET-576, EET-575, EET-103, and CCN-51), which are economically important in Ecuador. The experiment design used split plots, with four treatments and four repetitions. The treatments consisted of applications of different doses of N-P-K (kg ha⁻¹): TR (control), T1 (N₅₉-P₂₉-K₁₁₈), T2 (N₇₄-P₃₇-K₁₄₈), and T3 (N₈₈-P₄₄-K₁₇₆). The results showed highly significant differences for the agronomic (AE) and recovery (RE) efficiency of N-P-K in terms of the clone and treatment. The highest efficiencies were presented for clone CCN-51 and the lowest in clone EET-103. The treatment that obtained the highest efficiency was T2 for clones CCN-51, EET-575 and EET-576, except for EET-103 that reached the highest efficiency with T1. The lowest efficiencies were obtained in T3. The highest yields were presented in clone CCN-51, followed by EET-575, later EET-576, and finally EET-103. Influence of the genotypes on the maximum limit of nutrient absorption was evident under the studied conditions, suggesting that it determines the efficient use of nutrients for each clone in interaction with this specific cultivation area.

RESUMEN

Palabras clave:

Eficiencia agronomía
Nutriente esencial
Fertilización
Eficiencia de recuperación
del nutriente

Los nutrientes en el suelo son importantes para que exista una alta producción en cacao (*Theobroma cacao* L.), sin embargo, el uso excesivo de fertilizantes afecta el medio ambiente y la rentabilidad del cultivo. Por ello, esta investigación tuvo como objetivo determinar el uso eficiente de nutrientes (EUN) para nitrógeno (N), fósforo (P) y potasio (K) en cuatro clones de cacao fino de aroma (EET-576, EET-575, EET-103 y CCN-51), con importancia económica en Ecuador. El diseño experimental fue de parcelas divididas, con cuatro tratamientos y cuatro repeticiones. Los tratamientos consistieron en aplicaciones de diferentes dosis de N-P-K (kg ha⁻¹): TR (control), T1 (N₅₉-P₂₉-K₁₁₈), T2 (N₇₄-P₃₇-K₁₄₈) y T3 (N₈₈-P₄₄-K₁₇₆). Los resultados mostraron diferencias altamente significativas para la eficiencia agronomía (AE) y de recuperación (RE) de N-P-K por efecto del clon y del tratamiento; las eficiencias más altas se presentaron para el clon CCN-51 y las más bajas en el clon EET-103. El tratamiento que obtuvo los mayores valores en las eficiencias fue el T2 para los clones CCN-51, EET-575 y EET-576, excepto el EET-103 que alcanzó la eficiencia más alta con T1; por otra parte, las eficiencias más bajas se obtuvieron con T3. Los mayores rendimientos se presentaron en el clon CCN-51, seguido por el EET-575, posteriormente el EET-576, y por último el EET-103. Siendo evidente la influencia del genotipo en el límite máximo de absorción de nutrientes bajo las condiciones de estudio, sugiriendo determinar el uso eficiente de nutrientes para cada clon en interacción con la zona específica de cultivo.

¹ Departamento de Ciencias Agronómicas. Facultad de Ingeniería Agronómica. Universidad Técnica de Manabí. Av. Urbina/Che Guevara. CP 130105 Portoviejo, Manabí, Ecuador.

² Consultor. Palmira, Colombia.

³ Facultad de Ciencias Agropecuarias. Universidad Nacional de Colombia. AA 237 Palmira, Colombia.

* Corresponding author: <ecuenca@utm.edu.ec>

Cacao (*Theobroma cacao* L.) is a perennial crop of great socio-economic importance in Ecuador, providing a source of income for 100,000 families (Pino, 2017); in addition, the country also ranks third in world exports after Côte d'Ivoire and Ghana, contributing 6% to the world production of cacao beans (Fedecacao, 2018).

The cacao that is cultivated in Ecuador is more than 60% fine aroma; however, the yields are lower than 0.25 t ha^{-1} (Noboa, 2018), resulting from the absence of technological management in farms (Amores *et al.*, 2009), physical and chemical factors of the soil, and the use of clones of low genetic potential (Nakayama, 2010). On the other hand, the lack or excess of fertilization contributes significantly to the yield decrease (Mite, 2016).

Therefore, several researchers have studied the importance of fertilization in cacao (*T. cacao* L.) crops in order to increase yield. For example, Morais (1998) determined that phosphorus is the nutrient that most limits production in Brazil. Rosas *et al.* (2019) determined that the acidity of the soil of the Colombian Amazon is an adverse condition to reach maximum performance; however, they found that CCN-51 clone has greater ability in the use of nutrients. The same authors (Rosas *et al.* 2017) pointed out that applications 7 Mg ha^{-1} of $\text{Mg}(\text{CO}_3)_2$ and $\text{Ca}(\text{CO}_3)_2$ allow a change in the pH of 4.36 to 6.0 in approximately two months, allowing an increase in the availability of nutrients. Uribe *et al.* (1998) observed a high response to nitrogen and potassium fertilization, while Mora *et al.* (2011) reported an increase in yield with different doses of fertilization. Regarding Ecuador, Recalde *et al.* (2012) showed that the influence of fertilization on yield is evident. However, establishing optimal nutritional management requires efficient use of nutrients, as suggested by Romero *et al.* (2016), since fertilizing with more nutrients does not guarantee a higher yield (Puentes *et al.* 2014a).

In that order of ideas, determining the efficient use of nutrients (EUN) will allow the selection of genotypes based on the ability of absorbing nutrients, which could increase crop yields (Baligar *et al.*, 2001), contributing to the mitigation of environmental impacts by the indiscriminate use of fertilizers (FAO, 1999). Stewart

(2007) stated that deficit or excess of fertilization causes low yield and quality in cacao crops. Ribeiro *et al.* (2008) showed that cacao genotypes respond differently to the efficient use of nitrogen. Whereas Puentes *et al.* (2014b) determined the agronomic and recovery efficiency for N-P-K, as well as the physiological efficiency of the crop (Puentes *et al.* 2016), suggesting that a low or high amount of fertilizer limits the EUN.

In Ecuador, despite research on cacao nutrition is scarce, Carrillo *et al.* (2010) reported that balanced fertilization has benefits on the physiology and architecture of the plant. Recalde *et al.* (2012) stated the beneficial effect of fertilization on the crop. Amores *et al.* (2010) reported that the beginning of the productive stage of the crop requires 212, 23, and 321 kg ha^{-1} of nitrogen, phosphorus, and potassium, respectively; as well as $140, 71, 7.1, \text{ and } 0.9 \text{ kg ha}^{-1}$ of calcium, magnesium, manganese, and zinc, respectively. However, studies in cocoa have not evaluated the efficient use of nutrients, and the fertilizations that are carried out do not consider nutrient recovery efficiency results to determine the doses to be applied. This current practice can lead to underdosing or overdosing without correlating the amount of fertilizer used with crop production. Puentes' *et al.* (2014a) research becomes very important in that sense; however, it must be clarified that they worked in soils of very good fertility and with different clones. In their investigation, clones EET-576, EET-575, EET-103, and CCN-51 were used because Amores *et al.* (2006), determined, in a study conducted over five years, that those clones had the best yields in the area of the Ecuadorian coast (Los Ríos). Therefore, this research aimed to determine the efficient use of N-P-K in terms of agronomic efficiency and fertilizer recovery in the fine aroma clones EET-576, EET-575, EET-103, and CCN-51 in the Province of Los Ríos-Ecuador.

MATERIALS AND METHODS

The research was conducted in 2016 and 2017 at the Mocache cacao farm located in Pajarito, Province of Los Ríos ($1^{\circ}03'18''\text{S}$ and $79^{\circ}25'24''\text{W}$), at 73 m.a.s.l. The climatic conditions on average are 77.4% relative humidity, 24.2°C annual temperature, 1,537 mm annual precipitation, and solar brightness of 823 light hours per year (INIAP, 2015). The soil, classified as Typic hapludalfs (Sevillano *et al.*, 2012), was sampled two

months before the application of fertilizers, collecting 15 subsamples at a 0.3m depth and 1.5m from the trunk of the cacao plants for a composite sample. The physical and chemical analysis of the soil showed no limitations for the development of the crop (Amores,

1992); indicating loamy textural class, low apparent density, moderately acidic pH, low organic matter content, medium cation exchange capacity (CIC), high P and K⁺ content and low levels for exchangeable Al³⁺ (Table 1).

Table 1. Main characteristics of the soil at the experimental site.

Parameter	pH	M.O (%)	P mg kg ⁻¹	K ⁺ Cmol kg ⁻¹	CIC Cmol kg ⁻¹	Al ³⁺ Cmol kg ⁻¹	DA g cm ⁻³	Texture
Value	5.3	1.7	24	0.81	17.3	0.36	1.20	Loamy

The experiment design consisted of randomized complete blocks with an arrangement of divided plots (main plot: cocoa clones; subplots: treatments) with four treatments and four repetitions; the experimental unit was made up of four trees. Self-compatible clones of fine flavor and aroma cocoa with six years of age, three from the Tropical Experimental Station (EET-576, EET-575, EET-103) and one from the Castro Naranjal Collection (CCN-51) were used, sown at 3 m between plants and 3 m between rows for a planting density of 1,111 plants per hectare. The test area was 2,304 m² with 256 plants (64 for each clone).

The evaluated treatments included different doses of N-P-K, they were designed using the treatment with the

highest yield obtained by Puentes *et al.* (2014a) and the nutrient ratios of 2:1 for N/P and 1:2 for N/K. Meanwhile, T2 was similar to the one evaluated by Puentes *et al.* (2014a), and, according to this treatment, T1 was 20% less, TR was 40% less (natural N-P-K concentration of soil), and T3 was 20% more than T2 (Table 2).

The application period of fertilizers was divided into three times, 33% in each part: the first part at the beginning of the rainy season (January), the second part at the end of the rainy season (May) and the third part in the dry season (September). Before starting the experiment, the fruits that had more than three months were eliminated to achieve uniform production (Puentes *et al.*, 2014b).

Table 2. Description of the treatments and amount of fertilizer per plant.

Treatments	Nutrients (kg ha ⁻¹)			Source (g per plant)		
	N	P ₂ O ₅	K ₂ O	Urea	(NH ₄) ₂ HPO ₄	KNO ₃
TR	44	22	88	0	0	0
T1	59	29	118	21.7	143.3	393.4
T2	74	37	148	26.0	182.2	493.4
T3	88	44	176	30.9	217.4	586.7

The foliar sampling consisted of taking the fourth leaf of branches located in the middle third of the cacao plants. It was collected a total of 60 leaves per sample (INIAP, 2016) to determine N, through Kjeldahl method; P, through colorimetry; and K, through atomic absorption. Also, the content of N, P, and K in cocoa beans was determined. The coca beans were obtained from ten

completely mature pods, which were selected from each clone in each treatment. This sampling was done from the third semester of study to ensure the plant response to the treatments.

The yield was calculated, as suggested by Puentes *et al.* (2014a), considering the number of pods per tree, the

grain index (GI), the number of grains per pod, and the planting density. The GI was determined with Equation 1, proposed by Allen (1987)

$$GI = \frac{0.38 \times \text{Total grain weight per pod}}{\text{Number of grains per pod}} \quad (1)$$

The efficient use of N-P-K as a function of the recovery efficiency of fertilizer (RE) indicates the ability of the plant to absorb the nutrients applied to the soil, which was determined with Equation 2, proposed by Baligar *et al.* (2001).

$$RE(\%) = \frac{EN(f) - EN(t)}{CNA} \times 100 \quad (2)$$

Where:

RE: Recovery efficiency of fertilizer

EN(f): Extraction of nutrients in grains of the fertilized treatment

EN(t): Extraction of nutrients in grains from the control treatment

CNA: Amount of nutrient applied with the fertilizer

The agronomic efficiency indicated the yield increase in kilograms of dry grain for each kilogram of applied nutrient, which was determined with Equation 3, proposed by Baligar *et al.* (2001).

$$AE(\text{kg kg}^{-1}) = \frac{R(f) - R(t)}{CNA} \quad (3)$$

Where:

AE: Agronomic efficiency

R(f): Grain yield of the fertilized treatment

R(t): Yield of the control treatment grain

CNA: Amount of nutrient applied with the fertilizer

The data of efficiencies in the use of N-P-K and yield were subjected to Analysis of Variance (ANOVA) and Tukey's HSD (honestly significant difference) test at a probability level of 5%, and correlations and regressions using the Statistical Analysis System (SAS) program.

RESULTS AND DISCUSSION

Agronomic efficiency of N-P-K in the cacao clones

The agronomic efficiency of N-P-K showed highly significant differences ($P < 0.01$) because of the clone and treatments according to the Tukey's test.

Meanwhile, the highest nitrogen agronomic efficiency (AEN) was seen in clone CCN-51 in the T2 treatment with 21.19 kg kg^{-1} , which means that, for each kilogram of nitrogen applied, the yield increased by 21.19 kg of dry cacao, followed by clone EET-576 in T2 (12.06 kg kg^{-1}), EET-103 in T1 (9.5 kg kg^{-1}), and EET-575 in T2 with 9.39 kg kg^{-1} (Figure 1). These AEN values exceeded those reported by Puentes *et al.* (2014a); considering that there was greater fractionation (three times) concerning the mentioned study. CCN-51 excelled in terms of the AEN in the edaphoclimatic conditions of this experiment, surpassing the other clones.

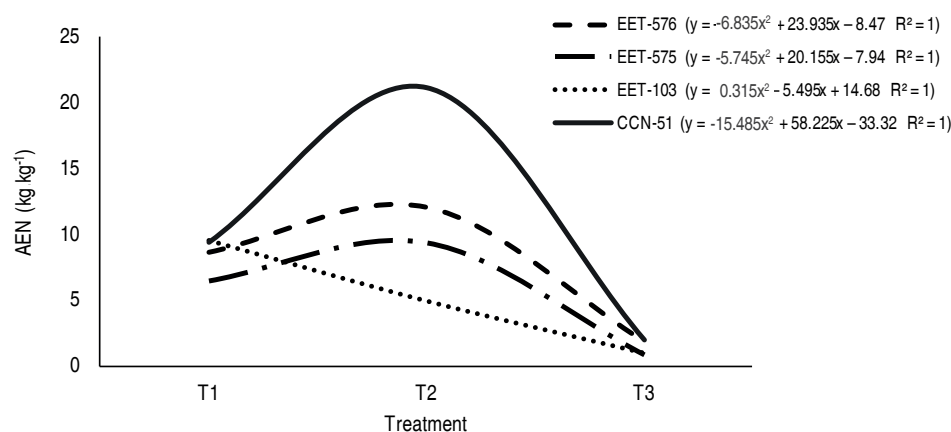


Figure 1. Agronomic nitrogen efficiency in the evaluated cacao clones.

T3 treatment presented the lower values for all the clones, which coincides with the results of Apáez *et al.* (2013), who reported a greater amount of fertilizer decreases the efficiency in the absorption of nitrogen. This efficiency decrease can be attributed to the fact that higher doses of fertilizers modify the nutrient balance in the soil solution (Ferraris *et al.*, 2016). A negative effect can be caused, an antagonism, which would reduce the absorption of other nutrients. For example, if N is added as ammonia, the absorption of other cations such as Ca^{2+} , Mg^{2+} or K^+ could be reduced.

In phosphorus (Figure 2), clone CCN-51 showed the highest agronomic efficiency in T2 (42.39 kg kg^{-1}), followed by clone EET-576 in T2 (24.11 kg kg^{-1}), EET-103 in T1 (19.33 kg kg^{-1}), and clone EET-575 in T2 (18.78 kg kg^{-1}), and the lowest efficiency was seen in T3 for the four clones. Similar results were obtained by Puentes *et al.* (2014a); however, the AEP values were higher because of the low availability of phosphorus in the experiment soil, making the response to fertilization more efficient, as suggested by Díaz *et al.* (2014) and Covarrubias *et al.* (2005).

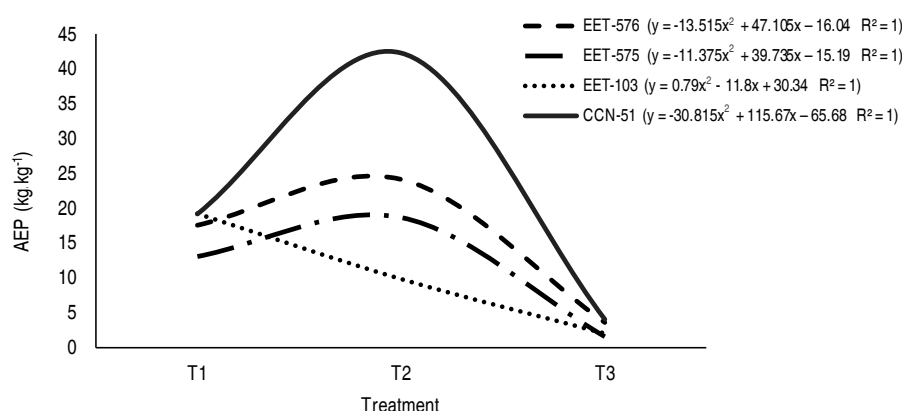


Figure 2. Agronomic efficiency of phosphorus in the evaluated cacao clones.

Figure 3 shows that the higher AEK values were in T2 for clones CCN-51, EET-576, and EET-575, with an increase of 10.6 kg, 6.03 kg, and 4.7 kg, respectively, for each kilogram of potassium applied with the fertilizer, while EET-103 presented its highest value in T1 (4.75 kg kg^{-1}). These

results are higher than those reported by Puentes *et al.* (2014a), which is considered normal since the plants do not respond efficiently when K concentrations are high in the soil (Marschner, 1995), as happened with the potassium in the experiment soil.

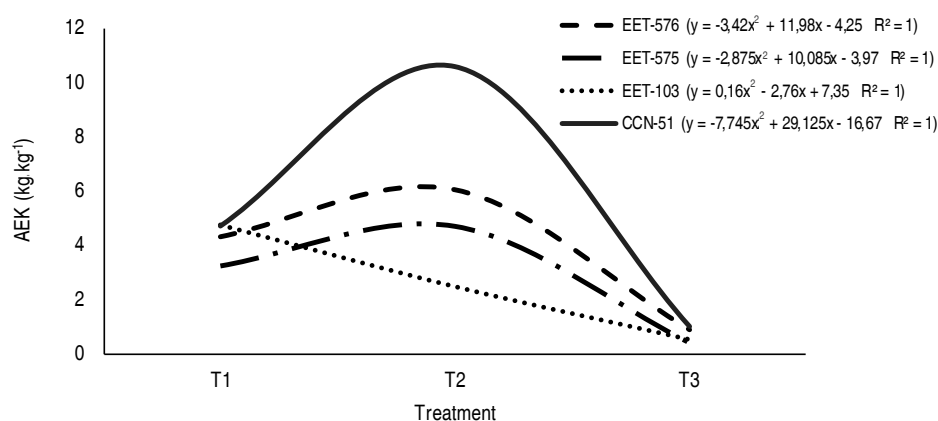


Figure 3. Agronomic efficiency of potassium in the evaluated cacao clones.

Efficiency recovery of NPK in the cacao clones

The recovery efficiency of N, P, and K showed highly significant differences ($P<0.01$) because of the clone and treatments according to the Tukey test (Table 3).

The recovery efficiency of nitrogen (REN) showed the highest efficiency in the CCN-51 clone in the T2, followed by EET-576 in T2, EET-103 in T1, and EET-575 in T2 and the lowest efficiency in T3 for all clones

(Table 3). These values are higher than those reported by Puentes *et al.* (2014a); in the CCN-51 clone of 100% of the fertilizer applied, more than 50% was recovered, exceeding the report by Dass *et al.* (2015), who indicated that the plant recovers 50% of what was added, and the rest is exposed that can be lost by leaching, volatilization and runoff. However, according to Baligar *et al.* (2001), the REN below 50% for the remaining clones was considered normal.

Table 3. Recovery efficiency (%) of nitrogen, phosphorus, and potassium for cocoa clones.

Clone	REN			REP			REP		
	Interaction among nutrient doses per clones ¹								
	T1	T2	T3	T1	T2	T3	T1	T2	T3
EET-576	22.6 b	31.8 a	5.1 c	10.5 b	12.5 a	2.3 c	4.7 b	7.0 a	1.2 c
EET-575	19.4 a	21.4 a	3.5 b	6.6 b	9.2 a	0.7 c	3.5 b	5.6 a	0.6 c
EET-103	27.5 a	15.2 b	3.3 c	9.8 a	5.0 b	1.0 c	4.8 a	2.9 b	0.6 c
CCN-51	26.7 b	61.9 a	8.3 c	10.0 c	22.5 a	1.8 c	5.6 b	11.3 a	1.2 c
Nutrient recovery effect among clones ²									
EET-576	19.72 b			8.43 ab			4.30 b		
EET-575	14.77 b			5.50 bc			3.23 bc		
EET-103	15.33 b			5.27 c			2.77 c		
CCN-51	32.30 a			11.43 a			6.03 a		

¹ Values with the same letter within the row do not differ statistically ($P<0.05$).

² Values with the same letter within the column do not differ statistically ($P<0.05$).

REN: recovery efficiency of nitrogen; REP: recovery efficiency of phosphorus; REP: recovery efficiency of potassium.

The cacao clones showed different percentages of nitrogen recovery, CCN-51 being the one that obtained the highest recovery efficiency of N, for the remaining clones the value was lower, similar to results found by Ribeiro *et al.* (2008), indicating that the cacao genotypes, although they have a close genetic relationship, differ in their ability to extract nitrogen. Likewise, the interaction of plants with environmental factors such as solar radiation, rainfall, temperature, and microorganisms present in the soil greatly influence the efficient use of nitrogen (Baligar *et al.* 2001). Some conditions that could affect the investigation in the rainy season (January to May), since the high rainfall (1537 mm) lead to a greater loss of nutrients and that there is little aeration for the activity that microorganisms must meet.

For the recovery efficiency of phosphorus (REP), it is observed that the highest recovery for clones CCN-51,

EET-576, and EET-575 was seen in T2, while for EET-103 was in T1, attributing itself, that with the application of the lowest dose of nutrients reached its maximum yield potential. Besides, concerning the other clones, it was the one that obtained the lowest yield, therefore the lowest extraction of nutrients. Lower REP values were observed in T3 for all the clones. These REP values are greater than the values reported by Puentes *et al.* (2014a) and Baligar *et al.* (2001). In general, there were differences in REP between the clones, obtaining the highest value CCN-51, followed by EET-576, EET575, and EET-103, this behavior may be directly related to the climatic conditions of the area under study and the interaction genotype by the environment.

For the recovery efficiency of potassium (REK), it was observed that, as with REN and REP, clones CCN-51, EET-576 and EET-575 obtained their highest REK in

T2, while for EET- 103, it was in T1 (Table 2). These values are low when compared with Baligar *et al.* (2001), but greater than those obtained by Puentes *et al.* (2014a); these low REK values can be explained by the presence of illite clays in the soil, which have great affinity for K. It is noted that the higher level of fertilization (T3) decreased the efficiency of recovery for the four clones, indicating a limit in the absorption

of nutrients for each clone, as suggested by Puentes *et al.* (2014b).

Yield

The yield showed highly significant differences between clones and treatments; CCN-51 presented the highest yield, with 41.25% more yield than EET-576 obtained in T2, followed by EET- 575 in T2 and EET-103 in T1 (Table 4).

Table 4. Yield of dry cacao in kg ha⁻¹ (cacao year 2016-2017).

Clone	Interaction between nutrient doses per clone ¹				Interaction of cocoa yield among clones ²
	TR	T1	T2	T3	
EET-576	511.8 d	1020 b	1403.3 a	671.0 c	901 b
EET-575	640.3 d	1049 b	1363.0 a	662.8 c	928 b
EET-103	572.0 d	1097 a	902.0 b	617.0 c	797 b
CCN-51	820.0 d	1376 b	2388.0 a	995.0 c	1394 a

¹ Values with the same letter within the row do not differ statistically ($P < 0.05$).

² Values with the same letter within the column do not differ statistically ($P < 0.05$).

The obtained yields exceeded the values reported by Amores *et al.* (2009) for clones EET-576 and CCN-51, by 16.6% and 81.9%, respectively, while EET-575 presented a 9.8% lower yield. These values also surpassed those reported by Sánchez *et al.* (2015), by 127% for CCN-51 and 150% for EET-103. These results differ with the previous authors because the soil of the studied area presented adequate conditions for the development of cocoa (Amores, 1992). Therefore, it is suggested to perform this type of research in all cocoa-producing areas at the national level.

The lower yields were seen in TR (the treatment without fertilization), in the following order: EET-576, EET-575, EET-103 and CCN-51, similar to results obtained by Remache *et al.* (2017), suggesting that the fertilizer dose in TR was not sufficient to obtain high yields; likewise, the treatment with the highest dose of nutrients (T3) obtained the lowest yield, in comparison with the treatments T1 and T2. According to Puentes *et al.* (2014a), yield can be affected by excess fertilization, which causes an imbalance between nutrients and, consequently, low yield.

CONCLUSIONS

Most of the evaluated clones showed the highest NPK use efficiency with the dose: nitrogen: 74 kg ha⁻¹, phosphorus: 37 kg ha⁻¹ and potassium: 148 kg ha⁻¹ under the conditions of the experimental zone. CCN-51 had an evident, greater

ability for the efficient use of nutrients, allowing to obtain the maximum yields, which suggests a strong influence of its genotype. It is necessary to determine the efficient use of nutrients for each cacao cultivation area in order to obtain better income and mitigate environmental pollution.

ACKNOWLEDGMENTS

The authors thank the Facultad de Ingeniería Agronómica of the Universidad Técnica de Manabí for funding, as well as the Universidad Nacional de Colombia, Palmira, and the Agencia Ecuatoriana de Aseguramiento de la Calidad del Agro (AGROCALIDAD), for their contribution of scientists who contributed to the development of this research.

REFERENCES

- Amores F. 1992. Clima, suelos, nutrición y fertilización de cultivos en el litoral ecuatoriano. Manual Técnico no. 26. Quito, Ecuador: INIAP, Estación Experimental Tropical Pichilingue, Departamento de Suelos y Fertilizantes.
- Amores F, Quiroz J, Agama J, Pilamunga M y Vasco A. 2006. Evaluación multilocal de nuevos clones de cacao nacional para la Costa ecuatoriana. Instituto Nacional Autónomo de Ciencias Agropecuarias. Estación Experimental Santa Catalina, Ecuador.
- Amores F, Agama J, Suárez C, Quiroz J y Motato N. 2009. EET-575 y EET-576 nuevos clones de cacao para la provincia de Manabí. Boletín divulgativo No 346. Instituto Nacional Autónomo de Ciencias Agropecuarias. Estación experimental tropical Pichilingue. Quevedo, Los Ríos. 28 p.
- Amores F, Suárez C y Garzón I. 2010. Producción intensiva de cacao nacional con sabor "Arriba": tecnología, presupuesto

y rentabilidad. Manual Técnico No 82. Instituto Nacional de Investigaciones Agropecuarias. Estación experimental tropical Pichilingue. Quevedo, los Ríos, Ecuador. 172 p.

Apáez P, Escalante J, Ramírez P, Koch S, Sosa E y Olalde V. 2013. Eficiencia agronómica de nitrógeno y fósforo en la producción de frijol chino en espaldera de maíz. Terra Latinoamericana, Chapingo 31(4): 285-293.

Baligar VC, Fageria NK and He ZL. 2001. Nutrient use efficiency in plants. Communications in Soil Science and Plant Analysis 32(7): 921-950. doi: 10.1081/CSS-100104098

Carrillo M, Recalde M y Sánchez J. 2010. Manejo de la nutrición del cultivo de cacao (*Theobroma cacao* L.), tipo nacional y CCN-51 en etapa de establecimiento. pp. 1-10. En: XII Congreso Ecuatoriano de la Ciencia del Suelo. Sociedad Ecuatoriana de la Ciencia del Suelo, Santo Domingo, Ecuador.

Covarrubias J, Castillo S, Vera J, Núñez R, Sánchez P, Avelaño R and Peña J. 2005. Phosphorus uptake and use efficiency by potato cultivar alpha using 32P. Agrociencia 39(2): 127-136.

Dass A, Jat SL and Rana KS. 2015. Part I: Resource conserving techniques for improving nitrogen-use efficiency. pp. 45-58. In: Rakshit A, Bahadur H and Sen A (eds.). Nutrient use efficiency: from basics to advances. Library of Congress: Springer, New Delhi. 417 p.

Díaz LE, Loeza CJM, Brena HI, Campos PJM, Orlando GIJ y Salgado BG. 2014. Eficiencia agronómica del fósforo, biomasa y rendimiento de dos variedades nativas de maíz y un híbrido en el centro de México. Revista Phytón 83: 171-178.

Fedecacao - Federación Nacional de Cacaoteros. Economía internacional. En: Fedecacao, <http://www.fedecacao.com.co/portal/index.php/es/2015-02-12-17-20-59/internacionales>; consulta: abril 2018.

Ferraris GN, Toribio M, Falconi R y Moriones F. 2016. Estrategias de fertilización: efectos sobre rendimientos, balance de nutrientes y fertilidad de los suelos. Revista Táctica Argentina 10(30): 39-44.

INIAP - Instituto Nacional de Investigaciones Agropecuarias. 2015. Estación Meteorológica de Pichilingue. Los Ríos, Ecuador.

INIAP - Instituto Nacional de Investigaciones Agropecuarias. 2016. Muestreo foliar en cacao. Plegable 429. Estación experimental tropical Pichilingue, Departamento Nacional de Manejo de Suelos y Aguas. Quevedo, los Ríos, Ecuador. 2 p.

Marschner H. 1995. Mineral nutrition of higher plants. Second edition. Academic Press, Nueva York. 889 p.

Mite F. A. 2016. Fertilización del cultivo de cacao (*Theobroma cacao* L.). Mocache, Ecuador: INIAP, Estación Experimental Tropical Pichilingue, Departamento Nacional de Suelos y Aguas.

Mora RJ, Burbano OH y Ballesteros PW. 2011. Efecto de la fertilización con diversas fuentes sobre el rendimiento de cacao (*Theobroma cacao* L.). Ciencias Agrícolas 28(2): 81-94.

Morais FIO. 1998. Respostas do cacaueiro à aplicação de N, P e K em dois solos da Amazônia brasileira. Brazilian Journal of Soil Science 22(1): 63-69. doi: 10.1590/S0100-06831998000100009

Nakayama LH. 2010. Avaliação do estado nutricional das combinações híbridas de cacaueiro cultivado no Latossolo Amarelo Distrofio Típico. Agrotropica 22(1): 5-10.

Noboa C. 2018. Tecnificación de fincas de cacao en Ecuador. Sabor Arriba 15(1): 21-24.

FAO. 1999. Guía para el manejo eficiente de la nutrición de las plantas. Roma, Italia. En: <http://www.fao.org/tempref/agl/agll/docs/gepnms.pdf> 30p.; consulta: abril 2018.

Pino PS. 2017. El cacao y la economía, comportamiento en la última década. Sabor Arriba 13(1): 21-23.

Puentes YJ, Menjivar JC y Aranzazu HF. 2014a. Eficiencias en el uso de nitrógeno, fósforo y potasio en clones de cacao (*Theobroma cacao* L.). Bioagro 26(2): 99-106.

Puentes YJ, Menjivar JC, Gómez A y Aranzazu HF. 2014b. Absorción y distribución de nutrientes en clones de cacao y sus efectos en el rendimiento. Acta Agronómica 63(2): 145-152. doi: 10.15446/acag.v63n2.40041

Puentes YJ, Menjivar JC y Ortiz AM. 2016. Eficiencia fisiológica de uso de NPK en clones autocompatible y autoincompatible de cacao (*Theobroma cacao* L.) en Colombia. Revista de investigación agraria y ambiental 7(1): 17-24.

Recalde M, Carrillo M, Sánchez J y Moreno R. 2012. Manejo de la nutrición del cultivo de cacao en la región de Santo Domingo – etapa de establecimiento del huerto. Revista de Investigación UTE (3): 95-104. doi: 10.29019/tsafiqui.v0i3.224

Remache, M, Carrillo M, Mora R, Durango W y Morales F. 2017. Absorción de macronutrientes y eficiencia del N, en híbrido promisorio de maíz, Patricia Pilar, Ecuador. Agronomía Costarricense 41(2): 103-115.

Ribeiro MAQ, Da Silva JO, Aitken WM, Machado RCR and Baligar VC. 2008. Nitrogen use efficiency in cacao genotypes. Journal of Plant Nutrition 31(2): 239-249. doi: 10.1080/01904160701853720

Romero LM, Murillo CF, García, SM, Guerrero JJ, Puentes YJ y Menjivar JC. 2016. Eficiencia de uso de nutrientes en ají tabasco (*Capsicum frutescens* L.) y habanero (*Capsicum chinense* Jacq. Revista de Investigación Agraria y Ambiental 7(2): 121-127.

Rosas G, Puentes YJ y Menjivar JC. (2019). Efecto del encalado en el uso eficiente de macronutrientes para cacao (*Theobroma cacao* L.) en la Amazonia colombiana. Ciencia y Tecnología Agropecuaria 20(1): 17-27. doi: 10.21930/rcta.vol20_num1_art:1247

Rosas G, Puentes YJ y Menjivar JC. 2017. Relación entre el pH y la disponibilidad de nutrientes para cacao en un entisol de la Amazonia colombiana. Ciencia y Tecnología Agropecuaria 18(3): 529-541. doi: 10.21930/rcta.vol18_num3_art:742

Sánchez MD, Medina JS, Díaz CG, Ramos RR, Vera CJ, Vásquez MV, Troya MF, Garcés FF y Onofre NR. 2015. Potencial sanitario y productivo de 12 clones de cacao en Ecuador. Revista Fitotecnia Mexicana 38(3): 265-274.

Sevillano G, Cazar CC, Chasipanta BD, Haro PR, Morales A, Sánchez D, Yáñez BD, Yerovi SF y Maldonado E. 2012. Generación de geo información para la gestión del territorio a nivel nacional escala 1:25 000. Evaluación de las tierras por su capacidad de uso. Memoria técnica CLIRSEN-MAGAP-SINAGAP. Mocache, Los Ríos.

Stewart WM. 2007. Consideraciones en el uso eficiente de nutrientes. Informaciones Agronómicas 67: 1-7.

Uribe A, Méndez HY y Mantilla J. 1998. Efecto de niveles de nitrógeno, fósforo y potasio sobre la producción de cacao en suelos del departamento de Santander. Suelos Ecuatoriales 28: 31-36.