



Revista Facultad Nacional de Agronomía Medellín

ISSN: 0304-2847

ISSN: 2248-7026

Facultad de Ciencias Agrarias - Universidad Nacional de Colombia

Silva, Mariana Bertoncini Peixoto da; Silva, Vanessa Neumann; Vieira, Letícia Câmara
Biopriming of sweet pepper and tomato seeds with *Ascophyllum nodosum*

Revista Facultad Nacional de Agronomía Medellín,
vol. 74, no. 1, 2021, January-April, pp. 9423-9430
Facultad de Ciencias Agrarias - Universidad Nacional de Colombia

DOI: <https://doi.org/10.15446/rfnam.v74n1.88240>

Available in: <https://www.redalyc.org/articulo.oa?id=179966583007>

- How to cite
- Complete issue
- More information about this article
- Journal's webpage in redalyc.org

redalyc.org

Scientific Information System Redalyc

Network of Scientific Journals from Latin America and the Caribbean, Spain and Portugal

Project academic non-profit, developed under the open access initiative

Biopriming of sweet pepper and tomato seeds with *Ascophyllum nodosum*

Acondicionamiento de semillas de pimiento y tomate con *Ascophyllum nodosum*

doi: 10.15446/rfnam.v74n1.88240

Mariana Bertoncini Peixoto da Silva^{1*}, Vanessa Neumann Silva¹ and Letícia Câmara Vieira¹

ABSTRACT

Keywords:

Brown seaweed
Capsicum annuum
Germination
Solanum lycopersicum



Organic agriculture has been growing in recent years; however, one of the limitations in this area is the treatment of seeds with natural products and less aggressive to the environment. Seed biopriming with brown seaweed extract can be used to improve the physiological quality of seeds. This study aimed to evaluate the effect of seed biopriming with *Ascophyllum nodosum* extracts (algae) on pepper and tomato seed quality. Pepper seeds of All Big and Alegria cultivars (cvs), and tomato seeds of Cereja and Rio Grande cvs were used. The extract concentrations were 0, 125, 250, and 375 ppm. A completely randomized design in a 2x4 factorial scheme was used. The variables analyzed were percentage germination; germination speed index; root and shoot length; and root and shoot dry weight. Sweet pepper biopriming at 125 ppm enhanced germination in 16.5% for All Big cv; but it did not benefit Alegria cv. *A. nodosum* as a biopriming provided an increase of 50% in root length growth in Alegria cv; although, it had a negative effect on the growth of pepper seedlings of the All Big cv at 375 ppm. Tomato seed biopriming with *A. nodosum* at 125 ppm, enhanced root and shoot growth by 38 and 31% of Cereja cv; Nevertheless, it did not provide higher levels of germination. For Rio Grande cv, shoot growth was benefited at 125 ppm, with approximately 1.04 cm larger than the control. The effect of *Ascophyllum nodosum* priming depended on its concentration and the cultivar given that, different responses were obtained, also due to the compounds of the extract.

RESUMEN

Palabras clave:

Algas marrones
Capsicum annuum
Germinación
Solanum lycopersicum

La implementación de la agricultura orgánica ha tenido un desarrollo creciente los últimos años. Sin embargo, una de las limitaciones de esta área es el tratamiento de semillas con productos naturales y menos agresivos con el medio ambiente. El acondicionamiento de semillas con extracto de algas marrones se puede utilizar para mejorar la calidad fisiológica de las semillas. El objetivo de este estudio fue evaluar el efecto del acondicionamiento de semillas con extractos de *Ascophyllum nodosum* (alga) sobre la calidad de las semillas de pimiento cvs All Big y Alegria y las semillas de tomate de cvs Cereja y Rio Grande. Extractos de *A. nodosum* a 0, 125, 250 y 375 ppm fueron aplicados a las semillas. Como diseño experimental, se implementó un esquema factorial 2 x 4 completamente aleatorio. Las variables analizadas fueron porcentaje de germinación; índice de velocidad de germinación; longitud de raíz y brote; y el peso seco de la raíz y el brote. Los resultados obtenidos fueron sometidos a análisis de varianza y regresión. El acondicionamiento de semillas de pimiento con *A. nodosum* a 125 ppm, promovió incrementos en la germinación de semillas del 16,5% para el cv All Big; aunque, no benefició a los cv Alegria. El acondicionamiento proporcionó mayores niveles de crecimiento de raíces en un 50% en el cv Alegria, sin embargo, tuvo un efecto negativo en el crecimiento de las plántulas de pimiento del cv All Big a 375 ppm. El acondicionamiento de semillas de tomate con extracto de *A. nodosum*, a 125 ppm, afectó positivamente el crecimiento de cv Cereja mejorando el brote en un 31% y 38% la raíz; sin embargo, no proporcionó mayores niveles de germinación. Para el cv Río Grande, sólo se benefició el crecimiento de brotes a 125 ppm con un promedio 1,04 cm superior al control. El efecto del acondicionamiento de *Ascophyllum nodosum* dependió de su concentración y del cultivar dado que se obtuvieron diferentes respuestas, debido también a los compuestos del extracto.

¹ Universidade Federal Fronteira Sul, Chapecó, Brazil. marianabertoncini48@gmail.com , vanessa.neumann@uffs.edu.br , leticiaacamaravieira@gmail.com 

*Corresponding author

Peppers and tomatoes are among the most produced vegetables in Brazil. They are consumed commonly as raw vegetables and condiment. In 2016, Brazilian's production was 544,900 t of sweet peppers (CNA, 2017) and about 4.1 million t of tomatoes in 2018 (FAOSTAT, 2018).

About 82% of these crops correspond to family farming units (IBGE, 2017). The production of these vegetables has a high value-added per area and a fast-financial return compared to other activities. However, this activity requires a large investment, especially in the purchase of inputs, which creates an obstacle to the productive system (Vendruscolo *et al.*, 2017). Different methodologies should be explored to improve the production process and the profitability.

In addition to this, the large number of pests and diseases is an important issue of these crops that could be mitigated by a seed treatment. This option may improve the physiological quality of plants such as growth and development while protects against pests and diseases (Sharma *et al.*, 2015). According to Mauri *et al.* (2019), the absence of seed treatments can increase severity of attack by pests and diseases reflecting on a low germination and growth.

Organic agriculture system has modified the standard production dabbling sharply on the market without chemical treatments (fungicides and insecticides), which are not allowed in this kind of agriculture (Mauri *et al.*, 2019). Seed priming consists in a controlled hydration of the seeds, which can be used to improve the percentage germination and induce resistance to stress (Papparella *et al.*, 2015; Waqas *et al.*, 2019).

This technique is provided at the beginning of germination, with phases I (imbibition) and II (mobilization of reserves) without protrusion of the primary root. Traditionally, seed priming is performed with water under suitable conditions. However, some studies show that osmotic substances, bioactive molecules and secondary metabolites can be used. Species of vegetable such as lettuce, pepper and eggplant have been tested with this technique (Papparella *et al.*, 2015; Forti *et al.*, 2020). For instance, Delian *et al.* (2017) found that this technique can enhance germination, vigor and productivity of tomato seeds while promoting stress tolerance. Seed priming induces the antioxidant

response and the DNA repair processes associated with the pre-germinative metabolism (Forti *et al.*, 2020).

Seaweed is another bioprimer treatment that has showed a positive effect on improving growth, productivity, and stress tolerance. A wide range of seaweed species has been used in agriculture as biofertilizers and biostimulants (Madruga *et al.*, 2020). The brown seaweed *Ascophyllum nodosum* is found in the Arctic seas and on the rocky shores of the Atlantic, contains substances such as cytokinins, auxins and gibberellic acid, which make it an alternative as bioregulators. They act in oxidative and metabolic processes and have macro and micronutrients that can assist during plant growth (Ali *et al.*, 2019; Castro, *et al.*, 2019).

Priming of chicory seeds with *A. nodosum* caused an increase in the percentage and seedling emergence speed in greenhouse conditions (Ferraz *et al.*, 2019). Spinach, canola and barley were evaluated by Saeger *et al.* (2019) finding a positive impact on the germination and development. Sivritepe and Sivritepe (2016) observed that seaweed priming on tomato seed can increase the germination speed and uniformity. Souza *et al.* (2017) found a significant increase in plant height, number of leaves, stem diameter and length of roots at 0.9 mL L⁻¹ using seaweed extract on tomato seeds.

In this context, the objective of this study was to evaluate the effect of *A. nodosum* extract on sweet pepper and tomato seed quality.

MATERIAL AND METHODS

The research was conducted in a Grain and Seeds laboratory at Federal University of Fronteira Sul, between February and October 2019. Pepper seeds of the All Big and Alegria cvs, and tomato seeds from Cereja and Rio Grande cvs were used. *A. nodosum* extract (brown alga) was used as conditioner at 0, 125, 250 and 375 ppm according to Sivritepe and Sivritepe (2016) for each species and cv. The experimental design was 2×4 factorial scheme (cv×concentration) completely randomized. To identify the pattern of solution absorption of the seeds, soaking curves were made with the different concentrations of the extracts.

Imbibition curve

It was performed with methodology adapted from Ferreira *et al.* (2013). Four replicates of 0.2 g of seeds for each treatment were soaked in the solutions in plastic Gerbox-

type boxes with metal plates and previously moistened Germitest papers (2.5 times their weight) at 25 °C, in a germination chamber until protrusion of the primary root. To determine the ratio water/solution absorbed, the seeds were removed from the Gerbox and dried using paper towels and weighed on a digital balance with an accuracy of 0.001 g at 60 min intervals after the first 12 h, every 3 h from 12 to 36 h, and every 6 h from 36 h; when the primary root protruded, the process was interrupted and the time was recorded in order to calculate later the appropriate time for seed priming procedure. After that, the water/solution absorption data were submitted to regression analysis to determine the imbibition period. This period was different for all species; for the pepper Alegria cv was 24 h, All Big cv was 15 h and for both tomato cvs was 18 h.

Seed priming was performed using a similar methodology to the soaking curve; however, the periods were determined by analyzing the results of the curve. Afterwards, the seeds were submitted to the germination analysis.

Germination test

Five replicates of 50 seeds were placed in plastic boxes of the Gerbox-type (11×11×3.5 cm), on two sheets of moistened Germitest paper, using distilled water by 2.5 times their mass. The boxes were kept in a germination chamber at 25 °C. The evaluations were performed at 7 and 14 days after sowing (DAS) according to Rules for Seed Analysis (MAPA, 2009).

Germination speed index. The number of germinated seeds was counted daily, during the 14 days of the germination test; the germination speed index was calculated by Maguire (1962).

Seedling length. It was determined using a methodology adapted from Nakagawa (1999). Randomly, 20 seedlings from each repetition were taken from the germination test at 14 DAS. These were measured with a graduated ruler and the values were recorded in cm.

Seedling dry mass. After determining the length of seedlings, they were put into Kraft® paper bags and placed in an oven with air circulation at 65 °C for 72 h. After this period, they were weighed to determine the dry mass. The results were recorded in mg per seedling.

The data were submitted to analysis of variance, Tukey multiple comparison test at 5% significance and regression in the Sisvar® software were done separately for each species.

RESULTS AND DISCUSSION

Sweet pepper seeds

The current study revealed a significant variation between cvs in response to priming with brown algae. The effect of seaweed extract concentration was found only for the All Big cv, in all variables except for root length, in which there was also a statistical difference with Alegria cv (Table 1).

Table 1. Effects on physiological quality of sweet pepper seed priming with seaweed extract.

Cultivar	Concentration (ppm)			
	0	125	250	375
	G (%)			
Alegria	76.0 aA*	70.4 aA	73.6 aA	78.0 aA
All Big	55.6 bA	64.8 aA	59.2 bA	40.0 bB
	GSI			
Alegria	75.6 aA	74.5 aA	78.6 aA	75.1 aA
All Big	71.2 bB	74.1 aAB	74.1 aAB	75.7 aA
	SL (cm)			
Alegria	2.14 aA	2.0 aA	2.0 aA	2.67 aA
All Big	1.90 aA	2.0 aA	1.97 aA	1.42 bA
	RL (cm)			
Alegria	1.6 aAB	1.5 aB	1.7 aAB	2.4 aA
All Big	1.2 aA	0.8 bA	1.1 aA	0.8 bA

G(%): averages of germination. GSI: germination speed index. SL: shoot length. RL: root length. *Averages followed by the same lower case letter in the column and upper case in the row do not differ by Tukey-test ($P < 0.05$).

Seed germination of the All Big cv was reduced by the application of seaweed extract at 375 ppm. Although there was no statistical difference between concentrations, a 15.6% reduction in the germination of seeds submitted to seaweed extract at 375 ppm compared to the control was noticed. Also, Alegria cv had superior results compared to All Big cv at all concentrations, except at 125 ppm, where the germination was similar in both cultivars. The response of plants depends on several factors, including the species of plant and cv selected (Castro *et al.*, 2019).

Extracts of the *A. nodosum* seaweed may contain abscisic acid (ABA), auxins and gibberellins (GA). These compounds may have interfered with the hormonal levels of the seeds, causing a hormonal imbalance at the highest dose affecting the germination capacity (Ali *et al.*, 2019). Some authors have shown that ABA and GA antagonistically regulate many plant development processes, including dormancy and germination, root initiation and hypocotyl elongation (Shu *et al.*, 2018).

According to Castro *et al.* (2019), the composition of these extracts can be affected by several processes, such as time of alga collection and extraction method. Therefore, values for the composition of these phytohormones are variable.

As for the germination speed index, the results showed a positive effect after applying seaweed extract at 375 ppm to the All Big cv, compared to the control; however, there was no differences with the other treatments; for Alegria cv, there was no significant effect of seaweed extract dose.

In the All Big cv, the germination percentage was affected by application of the seaweed extract. The germination speed index was positively influenced at the highest concentration. These results are related to the composition of the extract, more specifically, to the hormonal balance. According to Shu *et al.* (2016), auxin affects the physiological effect of ABA on the plant, and high levels of auxin can decrease germination, inducing seed dormancy. However, auxin is one of the hormones responsible for growth, which may be related to an increase in the germination speed.

Regarding seedling growth, there were few differences between the treatments. As for the length of the shoot of seedlings, only at 375 ppm, Alegria cv was superior

to All Big cv and there were no differences between the concentrations of the conditioner extract (Table 1).

Seedling root length increased 50% compared to the control in the Alegria cv at 375 ppm (Table 1). Similar results were obtained by Ali *et al.* (2019), with large increases in root length in pepper seedlings of Ikeda cv, obtained from seeds treated with seaweed extracts.

Marine algae are complex organisms, composed of several substances that could cause this increase in root length. Compounds such as auxins, micronutrients and some amino acids are growth inducers for plants (Castro *et al.*, 2019). Comparing the cultivars, Alegria showed better performance in relation to All Big at 125 and 375 ppm.

Regarding the dry mass of seedlings, the results showed differences between the concentrations and cvs, both roots and the shoot of seedlings (Figure 1). For the shoot dry mass of pepper seedlings, the Alegria cv showed a great increase in mass according to the increase in algae concentration, with an increase of 87% compared to the control at the maximum concentration (Figure 1A). In the All Big cv, a reduction in dry mass was observed with the use of seaweed extract, with no positive effect of treatment for this variable. Comparing the cvs, All Big showed superior performance at all concentrations, except 375 ppm.

The effect of algae extracts is related to gene expression and, therefore, differences in seed responses from different cvs are plausible (Castro *et al.*, 2019).

Regarding the root dry mass of pepper seedlings, the cvs responded differently to the concentration factor. The seeds of Alegria cv obtained dry mass gain with an increase in the concentration of brown alga extract, with greater performance at 230 ppm, according to the presented quadratic model. In the seeds of the All Big cv, there was no positive effect, since dry mass had a reduction while the dose increased (Figure 1B).

The biostimulant effect of brown seaweed extract can be related to many factors. Several studies report an increase in dry matter in seeds under the application of these compounds (Souza *et al.*, 2017; Ali *et al.*, 2019; Saeger *et al.*, 2019). The action of plant hormones mainly controls the dry mass accumulation process.

Therefore, these same studies indicate that the reason for these positive effects is the presence of compounds that interfere with the hormonal balance of plants, in addition to macro and micronutrients that have a biofertilizer effect. However, Sorgatto and Silva (2018)

found a negative impact on the dry mass of seedlings following the application of seaweed extract to parsley seeds, which indicates the need for more specific studies on the action of these compounds on different plants and concentrations.

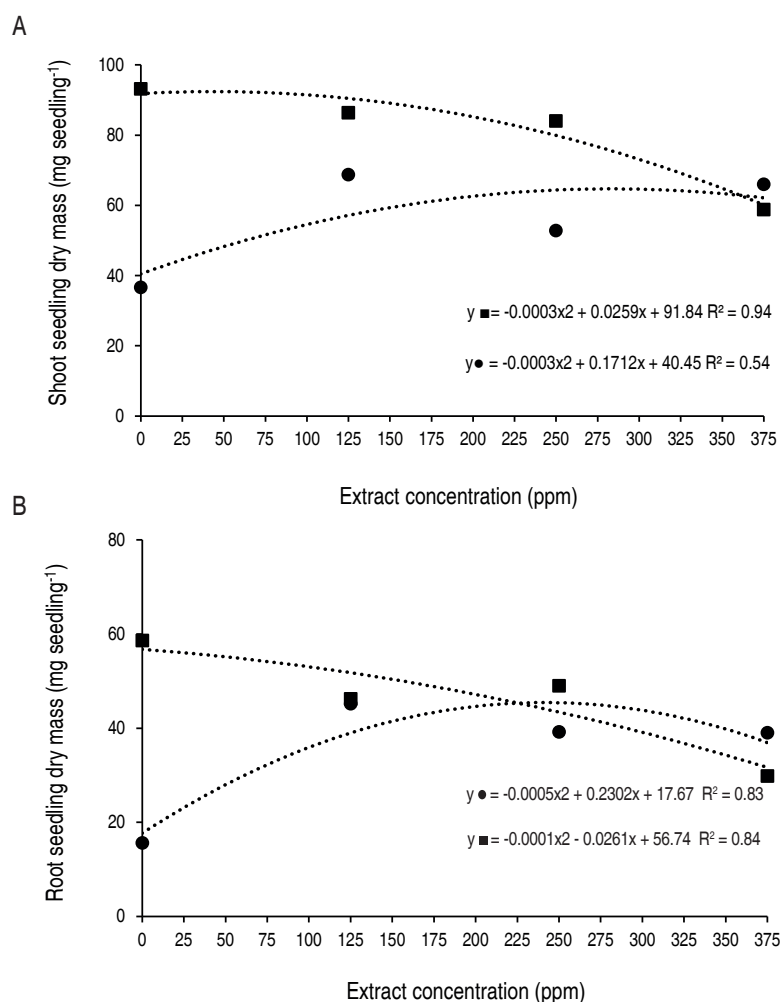


Figure 1. Averages of shoot (A) and root (B) pepper seedlings dry mass, Alegria (●) and All Big (■) cultivars, obtained from seeds conditioned with different concentrations of *Ascophyllum nodosum* extract.

Tomato seeds

In the conditioning stage of tomato seeds, an effect of treatments only on the variable length of seedling roots was observed (Table 2). Germination was not affected by the concentrations of *A. nodosum* extract (Table 2) and did not differ between the cvs used.

Some studies have demonstrated a positive effect of the application of *A. nodosum* on tomato germination,

however at different doses, usually higher than the dose used in this experiment (Sivritepe and Sivritepe, 2016; Souza *et al.*, 2017; Delian *et al.*, 2017).

The germination speed index and shoot length of tomato seedlings did not show a significant difference between the concentrations of extract used for either cv (Table 2). Rio Grande presented earlier germination than Cereja.

Table 2. Effects on physiological quality of tomato seeds priming with seaweed extract.

Cultivar	Concentration (ppm)			
	0	125	250	375
	G (%)			
Cereja	81.6 aA*	85.2 aA	82.4 aA	82.4 aA
Rio Grande	85.2 aA	93.2 aA	87.6 aA	91.2 aA
	GSI			
Cereja	91.2 aA	91.1 bA	93.7 aA	92.0 aA
Rio Grande	98.2 aA	104.8 aA	97.6 aA	96.4 aA
	SL (cm)			
Cereja	2.55 bA	3.54 bA	2.68 bA	2.49 bA
Rio Grande	3.75 aA	4.79 aA	3.66 aA	3.70 aA
	RL (cm)			
Cereja	1.83 bAB	2.40 aA	1.69 bB	1.95 bAB
Rio Grande	2.73 abA	2.84 aA	2.43 aAB	2.13 aB

G%: averages of germination. GSI: germination speed index. SL: shoot length. RL: root length. *Averages followed by the same lower case letter in the column and upper case in the row do not differ by Tukey-test ($P<0.05$).

For the shoot length of seedlings, the Rio Grande cv exhibited better results compared to Cereja cv at all concentrations. This difference could be due to the genetic character of the cvs. According to Isla (2020a, 2020b), the Rio Grande and Cereja cvs present around 345 and 420 seeds per gram, respectively, which indicates that Cereja seeds are smaller and possibly have a lower content of reserve substances, compared to Rio Grande cv. According to Khan *et al.* (2012), seed weight has a strong effect on seedling vigor and growth. Still, the authors explain that there is a strong correlation between the vigor and the size and weight of the seeds, which could have a strong effect on the initial growth of the main root and the aerial part of seedlings. This positive effect of heavy seeds may be due to common genetic mechanisms that control these traits and also, to the high amount of reserve substances in larger seeds compared to small ones.

It is also worth mentioning that in the two cvs evaluated in this research, at 125 ppm the extract caused a significant increase in the length of the shoot, although there was no statistical difference. Ferraz *et al.* (2019) obtained results similar to these with application of extracts of *A. nodosum* on chicory seeds of the Lisa cv, with an increase of 0.9 cm at the lowest concentration, but with no effect at higher doses. The reason for this increase is related to the presence of plant regulators, such as auxins and cytokinins, which induce cell division and elongation.

Regarding seedling root length, in both cases, there was no significant increase in growth with the use of seaweed extract (Table 2); for the Cereja cv, the highest root growth was at 125 ppm, but no treatment caused improvements in relation to the control. In the Rio Grande cv, at 375 ppm the growth was reduced comparing to the control but at 125 ppm the seedling increased its length regarding the control.

In this study, the presence of seaweed extract resulted in an inhibitory effect at concentrations greater than 125 ppm on tomato seedling roots. There is a wide variation in the auxin content in *A. nodosum* extracts reported in the literature (Shukla *et al.*, 2016). It is known that auxins, like other plant hormones, act at low concentrations, and the balance between the various classes of hormones is what stimulates or inhibits a physiological process in plants. In addition, as the auxins, there are substances that at high concentrations can cause an inhibitory effect on growth (Taiz *et al.*, 2017).

It was possible to verify that the Cereja cv presented a better general performance with the treatment at 125 ppm; values higher than this, the alga extract causes some type of inhibition, which makes the performance equal or worse than the control. As for the Rio Grande cv, the effect of brown seaweed extract at the concentrations used is indifferent, but it was inhibitory in root length.

According to Saeger *et al.* (2019), *A. nodosum* extracts act on hormonal balance and regulate important processes in nutrient absorption and photosynthesis. However, the exact molecular basis of growth promotion caused by this application still needs to be elucidated, as it involves several processes in the plant (genome, enzyme activity and transcription, among others). For this reason, future studies must be carried out to discover the effect of these extracts on each metabolic process.

CONCLUSIONS

Biopriming of pepper seeds with *A. nodosum* extract at 125 ppm promoted increments in seed germination of the All Big cv. However, it did not benefit seed germination of the Alegria cv. Bio-conditioning with *A. nodosum* extract provided higher levels of growth in the Alegria cv, but it had a negative effect on the growth of pepper seedlings of the All Big cv at 375 ppm.

Biopriming of tomato seeds with *A. nodosum* extract at 125 ppm positively affected the root and shoot growth of Cereja cv. Yet, it did not provide higher levels of germination. Nevertheless, for Rio Grande cv only shoot growth was benefited by bio-conditioning at 125 ppm.

It was possible to verify the difference in the response of plants by the application of *Ascophyllum nodosum* extract, with great differences between cultivars in the variables analysed. According to these results, the use of *Ascophyllum nodosum* extract is an important tool for enhance germination levels of the pepper and tomato; however future studies should be done to better elucidate its effect on vegetable seeds.

REFERENCES

- Ali O, Ramsubhag A and Jayaraman J. 2019. Biostimulatory activities of *Ascophyllum nodosum* extract in tomato and sweet pepper crops in a tropical environment. *Plos One* 14(9): 1-19. doi: 10.1371/journal.pone.0216710
- Castro PRC, Campos GR and Carvalho MEA. 2019. Biorreguladores e bioestimulantes agrícolas. First edition. Esalq – USP, Piracicaba. 74 p.
- CNA. 2017. Mapeamento e qualificação da cadeia produtiva das hortaliças. First edition. CNA, Brasília.
- Delian E, Bavulescu L, Dobrescu A, Chira L and Lagunovschi-Luchian V. 2017. A brief overview of seed priming benefits in tomato. *Romanian Biotechnological Letters* 22 (3): 12505-12513.
- FAOSTAT-Statistics Database. 2018. <http://www.fao.org/statistics/en/>. Accessed: May 2019.
- Ferraz A, Silva VN and Radunz AL. 2019. Condicionamento fisiológico de sementes de chicória com *Ascophyllum nodosum*. *Cultura Agronômica: Revista de Ciências Agronômicas* 28(2): 215-226. doi:10.32929/2446-8355.2019v28n2p215-226
- Ferreira RL, Forti VA, Silva, VN and mello S C. 2013. Temperatura inicial de germinação no desempenho de plântulas e mudas de tomate. *Ciência Rural* 43(7): 1189-1195. doi: 10.1590/S0103-84782013000700008
- Forti C, Ottobriño V, Bassolino L, Toppino L, Rotino GL, Pagano A, Maconei A and Balestrazzi A. 2020. Molecular dynamics of pre-germinative metabolism in primed eggplant (*Solanum melongena* L.) seeds. *Horticulture Research*. 7(87): 1-12. doi: 10.1038/s41438-020-0310-8
- IBGE – Instituto Brasileiro de Geografia e Estatística. Censo Agropecuário. 2017. Available: <https://sidra.ibge.gov.br/tabela/6953#resultado>. Accessed: April 2020.
- Isla. Tomate cultivar Cereja. 2020a. Available: <https://isla.com.br/produto/tomate-cereja/261>. Accessed: May 2020
- Isla. Tomate cultivar Rio Grande. 2020b. Available: <https://isla.com.br/produto/tomate-rasteiro-rio-grande/265>. Accessed: May 2020
- Khan N, Kazmi RH, Willems LAJ, Van Heusden AW, Ligterink W and Hilhorst HWM. 2012. Exploring the natural variation for seedling traits and their link with seed dimensions in tomato. *Plos One* 7(8): 1-14. doi: 10.1371/journal.pone.0043991
- Madruza YP, Padrón IL and Guerrero YR. 2020. Algae as a natural alternative for the production of different crops. *Cultivos Tropicales* 41(2): 1-20.
- Maguire JD. 1962. Speeds of germination-aid selection and evaluation for seedling emergence and vigor. *Crop Science* 2(1): 176-177. doi:10.2135/cropsci1962.0011183X000200020033x
- Mauri AL, Araujo EF, Amaro HTF, Araujo RF and Posse SCP. 2019. Tratamentos sanitários na qualidade fisiológica e sanitária de sementes de tomate produzidas sob manejo orgânico. *Revista de Ciências Agrárias* 42(4): 991-999. doi: 10.19084/rca.17142
- MAPA. Ministério da Agricultura, P. e A. 2009. Regras para análise de sementes. First edition. Brasília. 399 p.
- Nakagawa J. 1999. Capítulo 2: Testes de vigor baseados no desempenho das plântulas. pp. 21-24 In: Krzyzanoski FC, Vieira RD and França Neto JB (eds.). *Vigor de sementes: conceitos e testes*. First edition. ABRATES, Londrina. 218 p.
- Papparella S, Araujo SS, Rossi G, Wijayasinghe M Carbonera D and Balestranni A. 2015. Seed priming: state of the art and new perspectives. *Plant Cell Rep* 34(8): 1281-1293. doi:10.1007/s00299-015-1784-y
- Saeger JD, Praet SV, Vereecke D, Park J, Jacques S, Han T and Depuydt S. 2019. Toward the molecular understanding of the action mechanism of *Ascophyllum nodosum* extracts on plants. *Journal of Applied Phycology* 32(1): 574-597. doi: 10.1007/s10811-019-01903-9
- Sharma KK, Singh US, Sharma P, Kumar A, Sharma L. 2015. Seed treatments for sustainable agriculture - A review. *Journal of Applied and Natural Science* 7(1): 521-539. doi: 10.31018/jans.v7i1.641
- Schukla PS, Borza T, Critchley AT and Prithiviraj B. 2016. Carrageenans from Red Seaweeds as promoters of growth and defense response in plants. *Frontiers in Marine Science* 3(81):1-8. doi:10.3389/fmars.2016.00081
- Shu K, Zhou W, Chen F, Luo X and Yang W. 2018. Absciscic acid and gibberellins antagonistically mediate plant development and abiotic stress responses. *Frontiers in Plant Science* 9(416): 1-8. doi:

10.3389/fpls.2018.00416

Shu K, Liu XD, Xie Q and He ZD. 2016. Two Faces of one seed: hormonal regulation of dormancy and germination. *Molecular Plant* 9(1): 34-45. doi:10.1016/j.molp.2015.08.010

Sivritepe HO and Sivritepe N. 2016. Organic seed hydration-dehydration techniques improve seedling quality of organic tomatoes. *Notulae Botanicae Horti Agrobotanici* 44(2): 399-403 doi: 10.15835/nbha44210518

Sorgatto KP and Silva VN. 2018. Embebição de sementes de salsa com *Ascophyllum nodosum*: efeitos na germinação e crescimento de plântulas sob estresse térmico. *Acta Biológica Catarinense* 3(3): 98-106. doi: 10.21726/abc.v5i3.518

Souza ABG, Pereira LAF, Souza JVGA, Albuquerque JRT, Sousa LV and Barros Júnior AP. 2017. Crescimento e desenvolvimento de

mudas de tomate sob efeito de extrato *Ascophyllum nodosum*. *Revista Verde de Agroecologia e Desenvolvimento Sustentável* 4(12): 712-716. doi: 10.18378/rvads.v12i4.4932

Taiz L, Zeiger E, Moller IM and Murphy A. 2017. *Fisiologia e desenvolvimento vegetal*. Sixth edition. Artmed, Porto Alegre. 858 p.

Vendruscolo EP, Campos LFC, Arruda EM, Seleguini A. 2017. Análise econômica da produção de alface crespa em cultivo sucessivo de plantas de cobertura em sistema de plantio direto. *Revista Brasileira de Ciências Agrárias*. 12(4): 458-463. doi: 10.5039/agraria.v12i4a5478

Waqas M, Korres NE, Khan MD, Nizami AS, Deeba F, Ali I and Hussain H. 2019. Advances in the concept and methods of seed priming. 11-43 pp. In: Hasanuzzaman, Mirza, Fotopoulos, Vasileios (eds.) .*Priming and pretreatment of seed and seedlings*. First edition. Springer, Singapore, 604 p.