



RAM. Revista de Administração Mackenzie

ISSN: 1518-6776

ISSN: 1678-6971

Universidade Presbiteriana Mackenzie

DE FREITAS, PABLO F. P.; ODELIUS, CATARINA C.
MANAGERIAL COMPETENCIES AND RESULTS IN RESEARCH GROUPS
RAM. Revista de Administração Mackenzie, vol. 19, no. 5, eRAMG180034, 2018
Universidade Presbiteriana Mackenzie

DOI: 10.1590/1678-6971/eRAMG180034

Available in: <http://www.redalyc.org/articulo.oa?id=195460172002>

- How to cite
- Complete issue
- More information about this article
- Journal's webpage in redalyc.org

UABM
redalyc.org

Scientific Information System Redalyc

Network of Scientific Journals from Latin America and the Caribbean, Spain and Portugal

Project academic non-profit, developed under the open access initiative

MANAGERIAL COMPETENCIES AND RESULTS IN RESEARCH GROUPS



PABLO F. P. DE FREITAS¹

 <https://orcid.org/0000-0003-0369-0783>

CATARINA C. ODELIUS¹

 <https://orcid.org/0000-0002-2152-5194>

To cite this paper: Freitas, P. F. P., & Odelius, C. C. (2018). Managerial competencies and results in research groups. *Revista de Administração Mackenzie*, 19(5). doi:10.1590/1678-6971/eRAMG180034

Submission: Mar. 26, 2018. **Acceptance:** July 1, 2018.

¹ Universidade de Brasília (UnB), Brasília, DF, Brazil.



This is an open-access article distributed under the terms of the Creative Commons Attribution License.

This paper may be copied, distributed, displayed, transmitted or adapted if provided, in a clear and explicit way, the name of the journal, the edition, the year and the pages on which the paper was originally published, but not suggesting that RAM endorses paper reuse. This licensing term should be made explicit in cases of reuse or distribution to third parties. It is not allowed the use for commercial purposes.

Este artigo pode ser copiado, distribuído, exibido, transmitido ou adaptado desde que citados, de forma clara e explícita, o nome da revista, a edição, o ano e as páginas nas quais o artigo foi publicado originalmente, mas sem sugerir que a RAM endosse a reutilização do artigo. Esse termo de licenciamento deve ser explicitado para os casos de reutilização ou distribuição para terceiros. Não é permitido o uso para fins comerciais.



ABSTRACT

Purpose: The aim of this paper is to identify relationships between “managerial competencies” (MCs) and the resulting extension in Brazilian “research groups” (RGs), as well as differences resulting from sociodemographic/functional characteristics.

Originality/value: Just like general organizations, RGs need to invest in aspects that enhance their results, taking more strategic approaches to efficiently gather and manage resources and establish networks and partnerships, features that are influenced by the leader’s competencies, which are not always satisfactorily displayed. In addition, the study is innovative in applying a scale of results in RGs (for the first time), identifying their relationships with MCs.

Design/methodology/approach: We employed the Correlation Analysis (Kendall-Tau) and Difference tests between medians (Mann-Whitney and Kruskal-Wallis) from the questionnaires electronically completed by 387 RG leaders who accepted the invitation that was sent to 6,723 researchers.

Findings: The study was based on scales with validity evidence, and its findings indicate that to achieve better results, it is not enough for the RGs leaders to control the management of people and research results; they also need to dedicate themselves to gathering resources and people because these MCs are more related to results in RGs. We also identified differences resulting from educational level, gender, scholarship grants, knowledge area, and/or research experience and group relation time.



KEYWORDS

Managerial competencies. Research group results. Kendall-Tau correlation. Mann-Whitney U Test. Kruskal-Wallis H Test.



1. INTRODUCTION

It is expected that organizations will engage in the achievement of more and more meaningful results, and researchers are encouraged to identify features that improve organizational results. Among such features, we find “managerial competencies” (MCs), which prove to be fundamental when creating or maintaining opportunities to generate competitive advantages aligned with the strategic vision of an organization. The same occurs with “research groups” (RGs) related to research universities and institutes that, in order to train their members and leverage research, have invested in a more strategic approach on the part of their leaders, allowing for efficient resource management, fundraising and establishment of networks and partnerships (Berche, Holovatch, Kenna, & Mryglod, 2016; Bueno, 2014; Harvey, Pettigrew, & Ferlie, 2002).

However, the relationship between mastery of competencies and results is not always properly articulated in the literature (Brandão, Borges-Andrade, & Guimarães, 2012; Santos, Caetano, & Jesuíno, 2008). General studies that simultaneously deal with MCs and organizational results are rare, and their results are not uniform: while some indicate only small positive relationships between the phenomena, others did not even present statistically significant relationships (Brandão et al., 2012).

Therefore, it is recommended that research is done to verify how managerial practices actually modify organizational results (Brito-de-Jesus et al., 2016), including in the RG context, since the theoretical association between these variables is usually present in the literature (Bueno, 2014; Harvey et al., 2002). The purpose of this paper is therefore to identify existing relationships between the MCs and the resulting scope of Brazilian RGs, as well as eventual differences resulting from sociodemographic or functional characteristics.

According to the National Council for Scientific and Technological Development (Conselho Nacional de Desenvolvimento Científico e Tecnológico [CNPq], 2015), an RG may be defined as a set of individuals hierarchically organized around one or, eventually, two leaders, while the organizing foundation of such a hierarchy is experience, prominence, and leadership in the scientific or technological field where there is professional and personal involvement with the research activities, whose work is organized around common research lines that to some degree shares facilities and equipment. Despite the choice of such a definition, it is worth



mentioning that, in a systemic perspective, the RG may be analyzed both as a group, due to its relationship with greater institutions, and as an organization—thus highlighting its autonomous character and its internal subdivision (Sierra-Flores & Russell-Barnard, 2009). Therefore, the RG results may be compared to organizational results.

Some of the things that are considered as RG results are the integration of teaching, research, and academic extension (Backes et al., 2012; Riquelme & Langer, 2010); the connection between the research system and the wishes of funding institutions (Pereira & Andrade, 2008; Santana, Silva, Sobral, & Ferreira, 2014; Sutton, 2010); and the industrial, governmental, environmental, and social applications resulting from their actions (Araujo, Mascarini, Santos, & Costa, 2015; Backes et al., 2012; Caliar, Santos, & Mendes, 2016; Garcia, Araújo, Mascarini, Santos, & Costa, 2014; Ramos-Vielba, Sánchez-Barrioluengo, & Woolley, 2016; Riquelme & Langer, 2010).

The problem that this study has to deal with is directly related to the scope of these results in RGs, which depend on the actions of the RG leaders who, generally, are research teachers working in public universities and who had competence for teaching and research but not for acting as managers. Therefore, knowing that the MCs are relevant to obtaining RG results may contribute to defining policies and actions that can promote managerial development for current and future leaders.

Some authors even recommend research of MCs' influence in the RG context, including Higueta-López, Molano-Velandia, and Rodríguez-Merchán (2011), who suggest a deeper study of the general competencies of RG members, including leadership; and Haythornthwaite (2006), who proposes studies on managerial competencies that are necessary for the leaders to conduct research projects.

Furthermore, there are uncountable gaps identified that the current work seeks to contribute to, albeit indirectly this paper focuses on 1. identifying the influence of professional competencies expressed by people and work teams on the variations in organizational results (Brandão & Borges-Andrade, 2008); 2. a more comprehensive analysis of the management of the creation and performance of RGs (Alonso, Fernández, & Arroyo, 2008); 3. studying the impact of social and managerial competencies on the organizational performance of several segments (Lopes et al., 2010); and 4. identifying an association between mastery of competencies and productivity, performance in RGs and other measures of organizational behavior (Fernandez & Odelius, 2013).



In addition, it is even expected that the results found will generate some debate on the need for training researchers regarding the mastery of MCs (which transcend technical competencies related to the research itself). It is important to draw more attention from educational and funding institutions to this reality (Bueno, 2014; Odelius et al., 2011).

Institutionally, this research is aligned and justified by its contribution to the Brazilian policies of scientific, technological and innovation research, under the responsibility of the Ministry of Science, Technology, Innovation and Communication (Ministério da Ciência, Tecnologia, Inovações e Comunicações [MCTIC]) and the CNPq, regarding the education of researchers and group leaders, from the identification of the behaviours that indicate MCs dominance in RGs, contributing, therefore, to the fulfilment of the function of promoting economic and social development in Brazil, generating benefits to the society.

After defining the context, problem, objectives, justification, and gaps indicated by other researchers, this article includes a brief theoretical framework (MCs and Results in RGs); method; presentation and discussion of the results of correlational analysis and non-parametric tests; and final considerations.

2. MANAGERIAL COMPETENCIES IN RESEARCH GROUPS

Starting from the behavioral assumption in 1982, Richard Boyatzis was the first person to coin the expression “managerial competencies” as referring to observable behaviors of managers who lead organizations to higher levels of performance (Wickramasinghe & Zoyza, 2008). Since it aggregates constitutive elements included in several studies, this article will be guided by Freitas’ (2016) definition of MCs:

Managerial competencies are observable or potential behaviours whereby managers, as individuals, could demonstrate not only their knowledge, skills, attitudes or the synergy among them, but also their personal attributes, adding value and better results to themselves, other individuals and teams, departments, organizations or networks, in harmony with the context, available resources and adopted strategy (Freitas, 2016, p. 26).

When searching for scales that could represent the mastery of MCs, the scale that is highlighted is developed by Denison, Hooijberg, and

Quinn (1995), based on the Quinn model (1988) and used by several researchers, such as Vilkinas (2000), Paiva and Ferreira (2013) and Paiva, Santos and Lacerda (2014). However, in contrast to the adopted definition of MCs, the instrument referred to is composed of items that are very generic, transversal and oblivious to the context. Thus, we decided to use the ‘Scale of Managerial Competencies in RG’ by Freitas and Odelius (2017a), which operationally defines competencies as observable behaviours, based on the RG concept adopted herein, and by the development of MCs, based on the revision of literature centred on empirical articles on RG classifications, published between 2005 and 2015, and on qualitative data previously collected in RGs (audio recordings, interview transcriptions, field reports, and preliminary instruments). The scale was submitted for evaluation by judges and subjected to pre-test, making it, therefore, more adherent to the context of RGs.

The scale referred to is composed of 50 items, grouped into two factors (Figure 2.1).

(Figure 2.1)

DEFINITIONS OF FACTORS RELATED TO MANAGERIAL COMPETENCIES

Factor-related to Managerial Competencies in Research Groups	Constitutive definition
MC1 – people and research results management	Set of managerial competencies essential to managing teams that interact in order to achieve results from research activities and projects of the group.
MC2 – fundraising and people acquisition	Set of managerial competencies that aim at the supply of resources, acquisition of researchers and cooperation of specialists who may contribute to research activities and projects in the group.

Source: Freitas and Odelius (2017a).

The first factor, “people and research results management” (MC1) concentrates on competencies essential to the activity of research, whether in dealing with people or in achieving results (Fericotti & Fernandes, 2014; Higueta-López et al., 2011; Odelius & Sena, 2009; Odelius et al., 2011; Prahalad & Hamel, 1990). For instance: “ensure compliance with activities deadlines”; “stimulate information exchange among the members of the group”; “solve conflicts that emerged from members of the group”; and “discuss issues relative to the research with members of the group” (Freitas & Odelius, 2017a).

The second factor focuses on “fundraising and people acquisition” (MC2). The items are clearly residual, covering competencies related to the search for provision of financial, infrastructural and technological resources, as well as attraction and selection of members for the RG and establishment of partnerships with other researchers and experts on topics of interest (Furigotti & Fernandes, 2014; Harvey et al., 2002; Higuera-López et al., 2011; Morris & Goldstein, 2007). For example: “establish partnerships with productive sector companies”; “establish partnerships with other researchers or RG”; “obtain funding from external funding agencies for researches”; “attract new members for the group (undergraduate, masters, doctoral students, or researchers) by several recruitment instruments”; and “search for the help of researchers and other professionals to upgrade and deepen topics of interest of the group” (Freitas & Odelius, 2017a).

It is worth mentioning that the selected scale holds validity evidence, although being tested only with an exploratory approach. In any case, the instrument revealed good statistical parameters, embracing 51.1% of the construct variance and an excellent reliability rating (Cronbach’s alpha over 0.903) (Field, 2009; Rozzett & Demo, 2010).

3. RESULTS IN RESEARCH GROUPS

In order to achieve the expected results, RG members are usually organized into fields and lines of research and interact with the intention of bringing together education, research, extension and practical application (Araujo et al., 2015; Backes et al., 2012; Caliani et al., 2016; Garcia et al., 2014; Ramos-Vielba et al., 2016), as well as meeting the needs of funding agencies (Pereira & Andrade, 2008; Santana et al., 2014; Sutton, 2010).

When searching for scales or metrics that could identify the achievement of results in RGs, attention was paid to criticisms from authors such as Berche, Holovatch, Kenna, and Mryglod (2016), who refute the use of rankings or qualifying tables of institutions, groups and researchers and from simplistic criteria idealized by journals, magazines or inexperienced individuals.

Some methodologies used for measuring results of RGs, such as the ones by Viotti and Macedo (2003) and Vásquez-Rizo (2010), were analyzed. However, it was possible to conclude that those instruments excessively value the productivity index to the detriment of perceptual and qualitative evaluations. In this regard, Berche et al. (2016) warn of the need to go

beyond indexes concerning the RG’s productivity because it is necessary to demonstrate qualitative results and the “critical mass” derived from the group. Thus, this study resorted to the “Scale of Results in RG” validated by Freitas and Odelius (2017b), which is composed of 28 items grouped into three factors (Figure 3.1).

(Figure 3.1)

DEFINITIONS OF FACTORS RELATED TO RESULTS IN RG

Factor	Constitutive definition
R1 – distal results of external repercussion	It is the grouping of indirect results from research activities and projects. They have a remote and peripheral character; they complement, impact or derive from proximal and tangible results initially reached by the group.
R2 – proximal research results	It is the grouping of direct results from research activities and projects. They have immediate connections with knowledge production and contribute to the achievement of further distal results.
R3 – tangible research results	It is the grouping of concrete results from research activities and projects. They have a tangible and material character and are usually related to scientific findings and innovations, new technologies or new methods and contribute to the achievement of further distal results.

Source: Freitas and Odelius (2017b).

The first factor, “distal results of external repercussion” (R1), deals with recognition and visibility of RGs (Odelius et al., 2011), for example, upon provision of technical services and consultancy (Restrepo & Villegas, 2007) and creation of research networks and interinstitutional partnerships (Harvey et al., 2002; Odelius et al., 2011; Ramos-Vielba et al., 2016; Robson & Shove, 1999). For instance: “participation in interviews, roundtables, radio or TV programs or similar”; “mobilization of relationship networking to perform research activities”; and “provision of counseling or technical consultancy for public or private organizations” (Freitas & Odelius, 2017b).

The second factor, “proximal research results” (R2), concentrates on items concerning the primary role of RGs, such as the development of the research field (Araujo et al., 2015); publications (Araujo et al., 2015; Caliari et al., 2016; Restrepo & Villegas, 2007; Viotti, 2003); development of members’ competencies (Odelius & Sena, 2009; Odelius, Abbad, Resende Jr., Sena, & Ono, 2010); and support for the conclusions of academic papers

(Araujo et al., 2015; Restrepo & Villegas, 2007). It also covers the inclusion of RG members in the market (Freitas & Odelius, 2017b).

The third factor, “research tangible results” (R3), embraces more concrete items derived from the research and considered in CNPq’s production list, such as protocols, processes and techniques; products (prototypes, artefacts, patents, software, etc.); and books or their subparts (Mugnaini, Jannuzzi, & Quoniam, 2004).

Lastly, it is worth stressing that the selected scale also possesses validity evidence within exploratory research and showed good statistical parameters, covering 51.9% of the construct variance. With respect to the reliability rating (Cronbach’s alpha), the first and second factors are excellent (0.927 and 0.872, respectively); however, the third one has a rating of 0.624. Nevertheless, Hair, Anderson, Babin, and Black (2010) indicate 0.7 as a lower limit but make an exception for 0.6 in the case of exploratory factor analysis.

4. METHODOLOGY

The research has an explicative-exploratory nature since it aims to identify the factors that contribute to or determine the occurrence or way of occurring of RG results from the association with mastery of MCs. However, at the same time, it was not possible to identify any research that correlates the phenomena concomitantly in the context of RGs.

With respect to population and sample, the CNPq’s census (2014) showed that there are 35,424 RGs and 180,262 researchers in Brazil, of which 30,155 were considered as the population for this study since they assume the role of leader. In order to calculate the minimum sample size, Cochran’s formula (2007) was used, which recommended at least 380 respondents as necessary for a statistical generalization.

Given a quantitative approach, transversal delimitation, correlational design and statistical scope (Creswell, 2013), this study intends to reach validity and generalization. However, such generalization shall not be considered as of the “statistical” type, since the subjects were included through accessibility. Due to its exploratory character, the generalization intended hereby might be considered as of the “analytical” and “naturalistic” type; the researcher may test theoretical propositions or hypotheses with the potential for being tested or copied in different contexts from the original and, therefore, future researchers might establish associations and connections

regarding the observed phenomena, analysing them in new contexts (Stake, 2000; Yin, 2013).

The scales with additional demographic and functional questions were forwarded on three fronts: 1. the “snowball method” (Polit, Beck, & Hungler, 2004), initiated by coordinators of 93 postgraduate programs in several fields of knowledge at a federal university; 2. requests for response to RGs with open profiles on Facebook, located through the website’s search tool; and 3. forwarding the link to 6,630 email addresses of RG members from all over Brazil.

The research carried out with the use of SurveyMonkey, received responses from November 2, 2015, until January 4, 2016. The first two fronts had 111 responses, whilst the latter had the contribution of 420 leaders (generating a rate of return of 6.3%). However, out of 531 responses received, 144 were considered incomplete, and only 387 responses were accepted. Due to preliminary analyses were done by using the Statistical Package for the Social Sciences (SPSS), 13 univariate or multivariate outliers were detected and excluded (Neiva, Abbad, & Tróccoli, 2011), thus reducing the number of responses to only 374. This does not preclude the minimum sample since its verification occurs before the exclusion of extreme cases (Field, 2009). The characteristics of the sample are presented in Figure 4.1.

(Figure 4.1)

CHARACTERISTICS OF THE SAMPLE

Sociodemographic or functional variable	Categories	Frequency	%	% accumulated (valid)
Gender	Male	230	61.5	62.3
	Female	139	37.2	100
	Total	369	98.7	
	No answer	5	1.3	
	Total 2	374	100	
Age	26–35 years old	8	2.1	2.2
	36–45 years old	53	14.2	16.6
	46–55 years old	122	32.6	49.7
	56–65 years old	136	36.4	86.7

(continue)

(Figure 4.1 (continuation))
CHARACTERISTICS OF THE SAMPLE

Sociodemographic or functional variable	Categories	Frequency	%	% accumulated (valid)
Age	66 years or older	49	13.1	100
	Total	368	98.4	
	No answer	6	1.6	
	Total	374	100	
Level of education	Doctorate	132	35.3	35.6
	Post-doctorate	239	63.9	100
	Total	371	99.2	
	No answer	3	0.8	
	Total 2	374	100	
Period of research experience	1-4 years	2	0.5	0.5
	5-9 years	15	4	4.5
	10-29 years	195	52.1	56.7
	30 years or over	162	43.3	100
	Total	374	100	
Period of participation in the current group	Less than 1 year	21	5.6	5.6
	1-4 years	99	26.5	32.1
	5-9 years	37	9.9	42
	10-29 years	195	52.1	94.1
	30 years or over	22	5.9	100
	Total	374	100	
Research Productivity Scholarship	I have a scholarship	285	76.2	76.2
	I don't have a scholarship	88	23.5	99.7
	Total	373	99.7	
	No answer	1	0.3	100
	Total	374	100	

(continue)

(Figure 4.1 (conclusion))
CHARACTERISTICS OF THE SAMPLE

Sociodemographic or functional variable	Categories	Frequency	%	% accumulated (valid)
Geographic region where group meetings occur	North	11	2.9	2.9
	Northeast	68	18.2	21.1
	Central-West	36	9.6	30.7
	Southeast	183	48.9	79.7
	South	76	20.3	100
	Total	374	100	
Type of education/ research institution to which the group is linked	Public	343	91.7	91.7
	Private	31	8.3	100
	Total	374	100	
Great field of knowledge of the group	Exact and Earth Sciences	80	21.4	21.4
	Biological Sciences	58	15.5	36.9
	Engineering	25	6.7	43.6
	Health Sciences	51	13.6	57.2
	Agricultural Sciences	56	15	72.2
	Applied Social Sciences	52	13.9	86.1
	Human Sciences	42	11.2	97.3
	Linguistics and Arts	10	2.7	100
	Total	374	100	

Source: Elaborated by the authors.

When comparing the characteristics of the sample and population, based on CNPq's census (2014), it is notable that there are some differences in the percentages of participation by group members representing several great fields of knowledge. Regarding other variables, such as education, gender, age and geographical distribution, percentages of the sample follow the population distribution. Therefore, it is believed that the sample distribution may serve as a parameter of the studied population, although there are some differences in isolated data.

Concerning the verification of parametric assumptions, the data distribution was found to be devoid of normalcy by histograms with a normal curve, skewness and kurtosis indices, and the Kolmogorov-Smirnov Test with Lilliefors correction. Even though there was an attempt to parameterize the variables with the Box-Cox technique (Osborne, 2010; Tabachnick & Fidell, 2008), the data were not converted to the normal distribution, which is why we decided to use raw data. Thus, as a result of the lack of normalcy, we resorted to the most suitable analyses: Kendall's Tau Correlation, which allows a clear demonstration of the level of association between two variables, (Tabachnick & Fidel, 2007) is equivalent to the Pearson Regression or Correlation, which is, however, more appropriate for data that do not present normality; and the non-parametric Mann-Whitney U Test and Kruskal-Wallis H Test, through which it is possible to clarify eventual differences between groups of factors and to detail cases with differences considered as statistically significant but not demanding the normality presupposition (Field, 2009).

5. PRESENTATION AND DISCUSSION OF RESULTS OF THE KENDALL'S TAU CORRELATION ANALYSIS

The correlation coefficients found for the five main variables presented in Figure 5.1 indicate the degree of association between variables and when squared, point to the coefficient of determination (R^2), which represents the percentage of the extent that the variance of one variable is explained by the other.

(Figure 5.1)

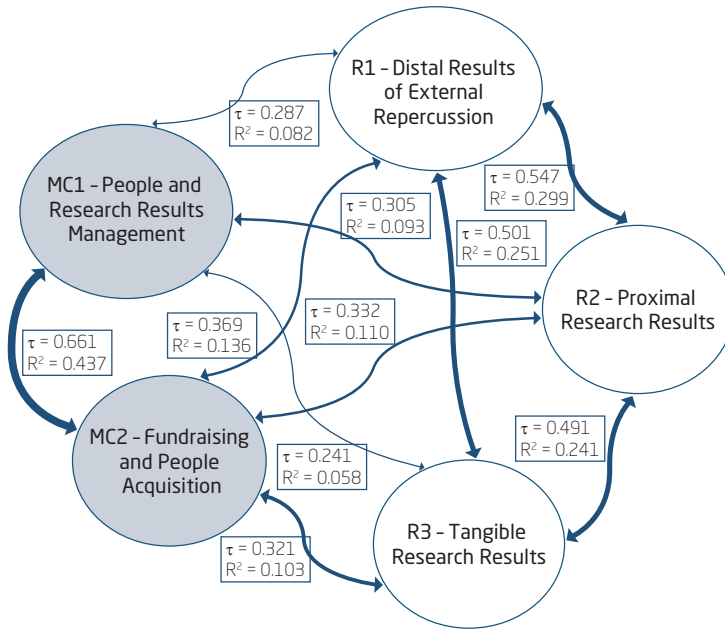
CORRELATIONS (τ) BETWEEN MANAGERIAL COMPETENCIES AND RESULTS

Variable	MC1	MC2	R1	R2	R3
MC1 – Managerial Competencies for People and Research Results Management	1.000				
MC2 – Managerial Competencies for Fundraising and People eAcquisition	.661	1.000			
R1 – Distal Results of External Repercussion	.287	.369	1.000		
R2 – Proximal Research Results	.305	.332	.547	1.000	
R3 –Tangible Research Results	.241	.321	.501	.491	1.000

Source: Elaborated by the authors.

Figure 5.2 illustrates those correlations by the thickness of double arrows linking variables and by the respective coefficients of correlation (τ) and determination (R^2).

(Figure 5.2)
CORRELATIONS (τ) AND R^2 BETWEEN THE FIVE VARIABLES OF MANAGERIAL COMPETENCIES AND RESULTS



Source: Elaborated by the authors.

MCs for fundraising and people acquisition is associated more with RG results since this factor has a greater percentage of explanation when compared to the percentage of MCs for people and research results management.

When analyzing Figure 5.1, it is possible to see that the correlations obtained with MC2 are higher than with MC1 for all three result factors. It is also demonstrated in Figure 5.2 since the association between MC2 and RG results varied from 10.3% to 13.6%, and the association between MC1 and results ranged from 5.8% to 9.3%. For factors of the same scale, it is possible to conclude that 43.7% of the MC1 variance is explained by MC2 and vice versa. Having correlation grades slightly lower, levels of association between result factors varied from 24.1% to 29.9%.

The correlations between the RG results and RG trajectory analysis (Sutton, 2010) allow the supposition of the existence of a dependency

relationship between the results, which initially leads to a necessity to produce proximal results of research, from which distal and tangible results might be reached. The literature indicates that the formation and mobilization of relationship networks (Harvey et al., 2002) depend on the resulting impact of the proximal results, such as the establishment of partnerships with groups and researchers, or progress in knowledge related to the research field.

It should also be underscored that tangible results are more associated with external repercussion results than proximal research results. This finding could mean that the publishing of a book, a patent, a protocol or software may be more associated with the RG's external performance, such as consultancy, interviews and collaboration networks, than with proximal results. It is also noticeable that there is a greater association between proximal and distal results than between them and tangible ones. This finding could mean that, in order for tangible results to occur, the existence of proximal research results and of interaction and relationships with the environment outside the group may be necessary.

Studied sociodemographic and functional variables have very low or non-existent correlations with mastery of MCs and results of RGs.

Statistically significant associations found between sociodemographic and functional variables, both for results and for MCs, were very low, from 0.4% (tangible results and length of experience of the academic research leader) to 1.1% (tangible results and great knowledge area) and between 0.6% (MC1 and length of experience of the leader with academic research) and 2.1% (MC2 and post-doctorate study). Even when not dealing with RGs, it is possible to have in mind that prior studies found that organizational features, such as managerial and environmental policies and practices, exert more influence on the results (Molina, 2016; Propheter, 2016) than sociodemographic features.

As for MCs, there were no significant correlations with the variables Region, Unit of the Federation, Type of institution (public or private), and Great field of knowledge (Figure 5.3), which indicates uniformity concerning the research leaders' perception of mastery of competencies with regard to those variables. This result is different from the one obtained by Riquelme and Langer (2010), who found that activities developed by academic and research groups (and consequently the results achieved) depend on the context in which the RGs are contained (university tradition, characteristics, and consolidation of the fields of knowledge, social and productive demands of local, regional, or national scope) and on the group's knowledge trajectory and area.

(Figure 5.3)

CORRELATIONS (τ) AND R^2 BETWEEN MCS AND SOCIODEMOGRAPHIC/FUNCTIONAL VARIABLES

Sociodemographic or functional variable	MC1 - people and research results management		MC2 - fundraising and people acquisition	
	τ	R^2	τ	R^2
Length of academic research experience of the leader	0.078	0.006	0.119	0.014
Period of participation of the leader in the current group	0.101	0.010	0.138	0.019
Leader's age	0.109	0.012	0.100	0.010
Leader's gender	0.115	0.013		
Presence or absence of a post-doctorate	0.101	0.010	0.144	0.021

Source: Elaborated by the authors.

Finally, for result factors, significant correlations were not found for the Region and Unit of the Federation variables and for the period of participation of the leader in the current RG (Figure 5.4).

(Figure 5.4)

CORRELATIONS (τ) AND R^2 BETWEEN RESULTS AND SOCIODEMOGRAPHIC/FUNCTIONAL VARIABLES

Sociodemographic or functional variable	R1 - distal results of external repercussion		R2 - proximal research results		R3 - tangible research results	
	τ	R^2	τ	R^2	τ	R^2
Length of academic research experience of the leader	0.130	0.017	0.084	0.007	0.065	0.004
Leader's age	0.088	0.008				
Leader's gender			0.076	0.006		
Presence or absence of a post-doctorate	0.077	0.006	0.083	0.007	0.086	0.007
Type of institution to which the group is linked	-0.081	0.007	-0.097	0.009	-0.096	0.009
Great field of knowledge					0.106	0.011

Source: Elaborated by the authors.

Finally, it is worth mentioning that even though there are negative coefficients, this sign should be ignored, and only the magnitude of the associations should be interpreted since they refer to categorical variables (Field, 2009).

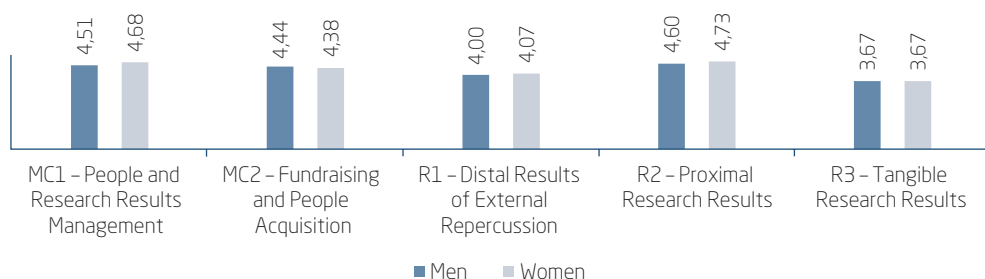
6. PRESENTATION AND DISCUSSION OF THE NON-PARAMETRIC TESTS' RESULTS

The following charts present medians for all five factors, although, as a general rule, only statistically significant differences and the ones reported in the literature were commented upon, in terms of confronting or confirming them.

Women leaders reported a higher or equal level of mastery of people and research results management MCs when compared to men leaders, $U = 13233.5$, $p = 0.008$, $r = -0.14$) – Figure 6.1.

(Figure 6.1)

MEDIAN OF VARIABLES ACCORDING TO THE RESEARCH GROUP LEADER'S GENDER

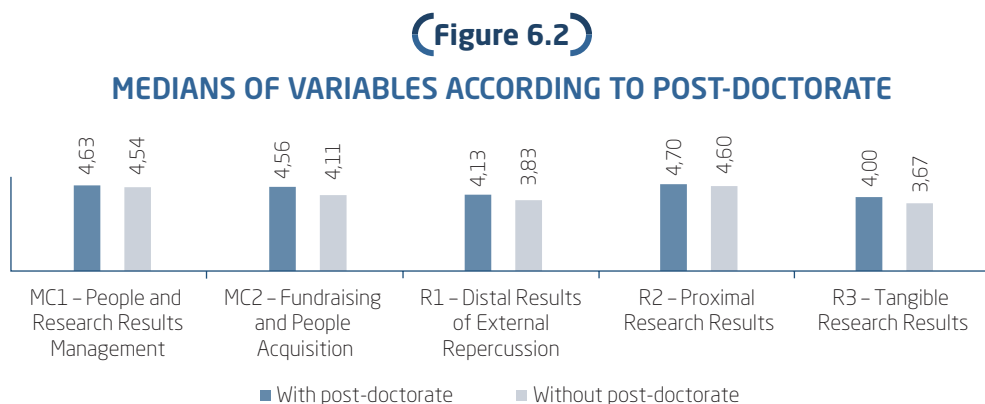


Source: Elaborated by the authors.

Indeed, Brito and Leone (2012), Cardoso (2014), Santos and Honório (2014) and Silva, Gil, and Okabayashi (2015) had already published similar findings related to several research contexts. According to those authors, female managers are, or consider themselves as more competent, regarding competencies equivalence, from those of the MC1 factor, such as interest in people, planning, organization, flexibility, willingness to do teamwork, conflict management and delegation. However, despite that level of superior mastery of competencies by women, results produced in groups headed by men and women are similar. Thus, it is suggested that future studies

investigate possible reasons for the discrepancy between the MCs domain and the results obtained.

Leaders with post-doctorates consider themselves to be better at mastering both people and research results management MCs and fundraising and people acquisition MCs ($U = 13087$, $p = 0.003$, $r = -0.15$). The results are statistically equivalent—Figure 6.2.



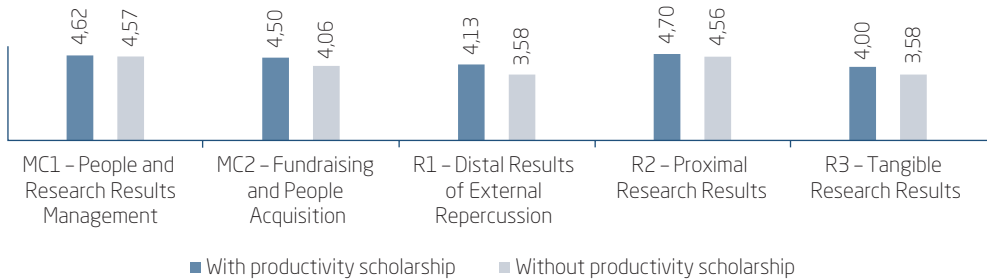
Source: Elaborated by the authors.

The research results ratify the expectation that researchers who participated in post-doctorate internships have a greater command of MCs in comparison with those who did not have this experience. However, it must be underscored that the length of the leader's experience and the realization of a post-doctorate have correlations both with MCs and with RG results. These results confirm the discoveries of Propheter (2016) in the scope of general organizational studies and of Riquelme and Langer (2010) and Sutton (2010) in the RG context. Sutton (2010), for example, identified that the trajectory of the RG is influenced by its leader, who, with his/her experience over the years, changes his/her acting mode according to the RG's objectives.

Leaders who have CNPq's productivity scholarship reported that they are better at mastering fundraising and people acquisition MCs than those who do not have the scholarship ($U = 9713$, $p = 0.001$, $r = -0.17$). Concerning results achieved by the group, a leader who has a CNPq productivity scholarship reports better results in all three factors ($U = 9873.5$, $p = 0.002$, $r = -0.16$; $U = 10794$, $p = 0.046$, $r = -0.10$; $U = 10088.5$, $p = 0.013$, $r = -0.13$, respectively)—Figure 6.3.

(Figure 6.3)

MEDIAN OF VARIABLES ACCORDING TO THE POSSESSION OF A SCHOLARSHIP



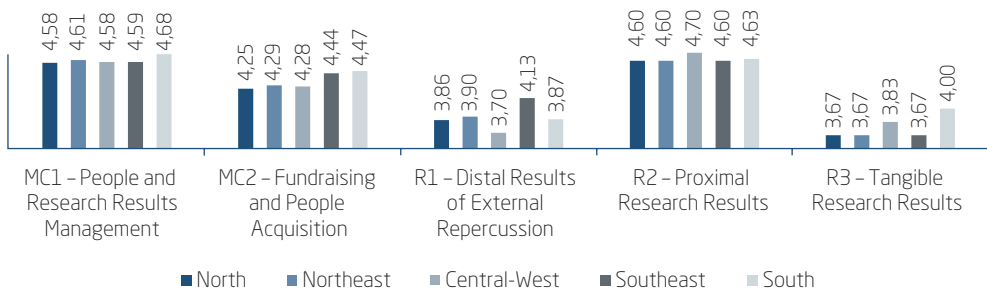
Source: Elaborated by the authors.

Riquelme and Langer (2010) underscore that an RG's consolidation depends on getting resources and discuss the impacts of the necessity of obtaining financing, which is somehow related to getting scholarships: determination of investigation lines, search for results/productivity; and choice of research lines that may be competitive, both regarding other RGs and to be attractive to the market. Anyway, it is recommended that further studies be done about relationships among MCs, group results and types of productivity scholarships received from CNPq, since the type of scholarship may appear to be a predictor variable, criterion, mediator or moderator when interacting with the other mentioned variables.

Geographic locations of RGs in Brazil, by region, do not have an impact on statistically significant differences in medians of variables—Figure 6.4.

(Figure 6.4)

MEDIAN OF VARIABLES BY REGION

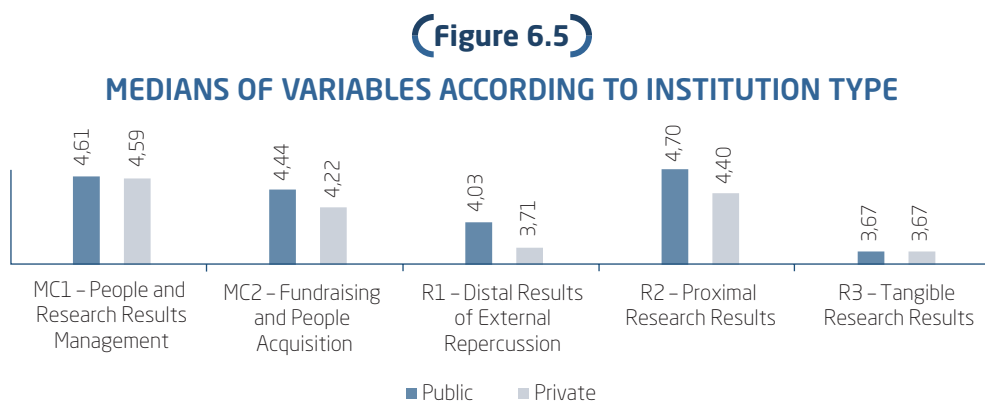


Source: Elaborated by the authors.

This result differs from studies by Backes et al., (2012), Bueno (2014), Canever, Prado, Backes, and Lino, 2014, Ferraz and Dornelas (2015) and Vieira, Welter and Mello-Carpes (2014), which found signs that geographic location could influence the results of groups due to infrastructural deficits experienced by groups from certain locations with a small number of professors with doctorates and lower Gross Domestic Products (GDP).

Probably because 91.7% of the sample is composed of leaders from public institutions, which are subject to similar promotion policies, rules, and guidelines, it is possible that there is a balance between groups' results and leaders' MCs researched, causing no significant differences among respondents from several regions and units of the Federation. It is also possible that promotion policies for the neediest places may have already minimized the infrastructural gap. In any case, further research is essential in order to confirm or refute those hypotheses.

The type of institution to which the group is linked, public or private, interferes with the factors Distal Results of External Repercussion and Proximal Research Results, which are more prevalent in groups from public institutions—Figure 6.5.



Source: Elaborated by the authors.

Since the number of leaders from public institutions researched was 11 times larger than from private institutions (343 versus 31), we randomly selected, through SPSS, groups with 31 respondents from public institutions to be compared with 31 leaders from existing private institutions, with regard to the medians of R1 and R2 results. Indeed, even when the number of respondents is compared, those two factors are more frequent in public institutions.

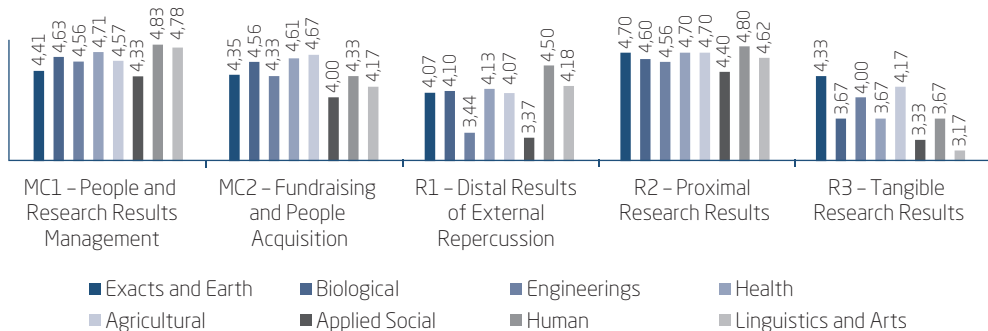
There are significant differences due to the Great Fields of Knowledge among all variables, except for Proximal Research Results—Figure 6.6.

There is a greater incidence of R3 among groups of Exact and Earth Sciences, as well as Agricultural Sciences. As for MC2 and R3, the least meaningful medians are Applied Social Sciences and the great field of Linguistics and Arts.

Regarding MC2, it is worth highlighting that the leaders of the Health Sciences and Agricultural Sciences have the highest degrees of mastery, while Applied Social Sciences and Linguistics and Arts have lower degrees of mastery. Concerning the emphasis on Agricultural Sciences, this finding is compatible with the study by Garcia et al. (2014) which pointed out this great field of knowledge as the one that establishes partnerships with the productive sector the most.

(Figure 6.6)

MEDIANS OF VARIABLES ACCORDING TO THE GREAT FIELDS OF KNOWLEDGE



Source: Elaborated by the authors.

Finally, as for R1, the comparison among medians indicates that the best results are achieved by groups in Human Sciences and Linguistics and Arts, while the least meaningful is in Applied Social Sciences and Engineering. Regarding Engineering, this finding differs from the study by Garcia et al. (2014), which pointed out that distal results of external repercussions, such as counseling services or technical consultancy for companies, are results frequently achieved by groups in the great field of engineering. It is possible that the divergence occurs because the external repercussion of RGs is not limited to consultancy or counseling services.

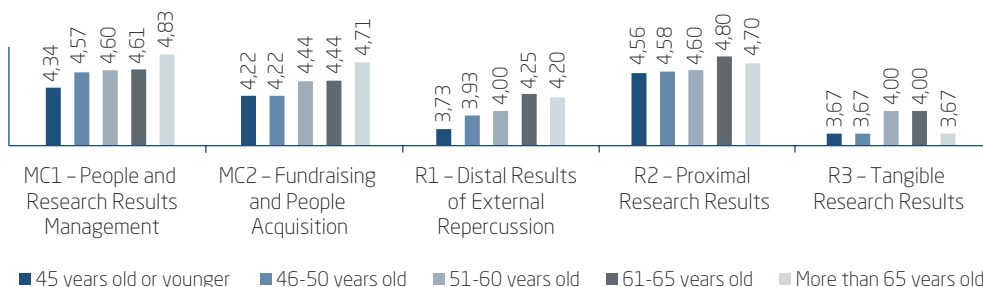
There are no significant differences in terms of age in any of the five factors.

It should be noted that the respondents' ages were collected as discrete variables in years. Subsequently, they were categorized into groups: 25 years old or younger; 26–35 years old; 36–45 years old; 46–55 years old; 56–65 years old; and 66 years or older. Even without the presence of statistically significant differences, it is noticeable in Figure 6.7 that the older the leader, the greater the mastery of MCs.

The results of RGs, especially the ones of external repercussion, are reported more frequently by more mature leaders because they usually require greater experience and a longer period dedicated to academic research, aspects that cannot be dissociated from the leader's age. In this regard, Lee and Bozeman (2005) found that researchers who are older and had long careers have more time to develop competencies, create networks, and increase productivity through collaboration.

(Figure 6.7)

MEDIANS OF VARIABLES ACCORDING TO AGE GROUP

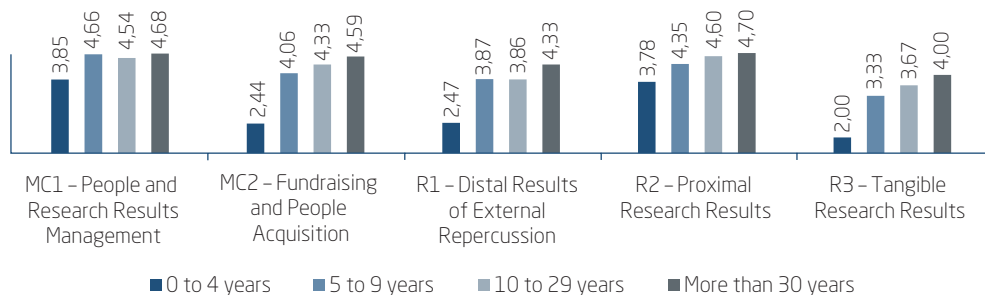


Source: Elaborated by the authors.

The period of academic research experience results in significant differences in People and Research Results Management MCs ($H[4] = 9.04$, $p = 0.029$); Fundraising and People Acquisition MCs ($H[4] = 9.37$, $p = 0.025$); and Proximal Research Results ($H[4] = 8.02$, $p = 0.046$)—Figure 6.8.

(Figure 6.8)

MEDIAN OF VARIABLES ACCORDING TO THE PERIOD OF ACADEMIC RESEARCH EXPERIENCE



Source: Elaborated by the authors.

Regarding MC1, leaders with 5–9 and 10–29 years of experience present similar medians for the degree of mastery, and leaders with 1–4 years of experience have less mastery than leaders with more than 30 years of research experience. On that subject, Santos and Honório (2014) found that the competence to manage conflicts, an aspect that integrates MC1, is greater among managers with more acting time.

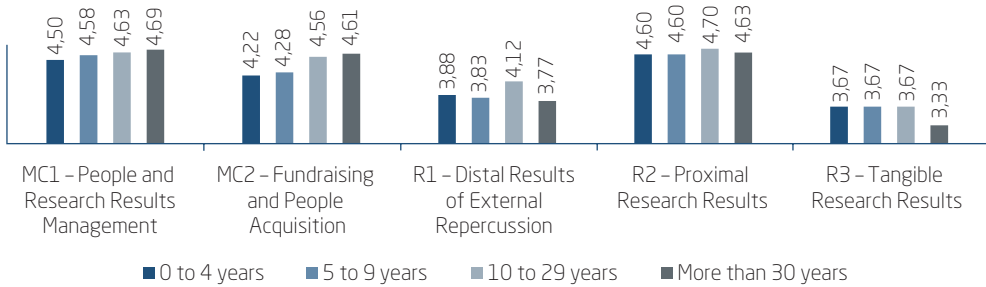
On the other hand, concerning MC2 and R2, the greater the leader's experience, the higher the mastery of competencies and achievement of results. This finding is compatible with propositions by Odelius et al. (2010), who state that RG performance is dependent on the leader's technical and scientific experience because effects and rules hierarchical relations established in the group. It is possible to infer that the fourth year of academic research experience represents a milestone from which both MCs and group results reach a maturity level where they remain stable or go through minor progress over the years.

Leaders presented different degrees of mastery of Fundraising and People Acquisition MCs ($H[4] = 12.47, p = 0.014$), depending on the bonding period with the current RG.

The main difference seems to be in the mastery of MC2 for leaders with less than 10 years of experience with the RG (1–4 years and 5–9 years) and with more than 10 years of experience with the RG (10–29 years and more than 30 years), according to Figure 6.9. In other words, there are competencies related to fundraising and people acquisition that develop after a minimum bonding period of the leader with the RG (around 10 years).

(Figure 6.9)

MEDIANS OF VARIABLES ACCORDING TO THE BONDING PERIOD WITH THE CURRENT GROUP



Source: Elaborated by the authors.

Although it is not about the same variable, Mejía, Sánchez, and Leza (2008) indicated that the period of existence of the group positively influences its results. Considering that RGs are formalized after registration with the CNPq and the respective leader's investiture, and that cases of exchange or succession of leaders are exceptional, it is possible to infer that the bonding time of the leader with the current group is similar to the period of existence of the group, as it is possible to affirm that those authors' findings are similar to the ones exposed in this study.

Finally, it is recommended that further studies use Figure 5.2 as a theoretical model to test the relations of prediction among the studied variables. In addition, the future study schedule should include the levels of prediction of the sociodemographic or functional variables that present statistically significant differences in at least one of the main variables.

7. FINAL CONSIDERATIONS

Besides considerably fulfilling the academic, social and institutional justifications listed in the introduction, this research provided for the exploration of research agendas chosen as investigative loci by researchers who study the MCs and results in phenomena in the context of RGs.

We identified statistically significant associations between MCs and aspects that emphasize the results of Brazilian RGs, as well as between the latter and sociodemographic and functional variables, although with insignificant magnitude.

Non-parametric tests showed statistically significant differences in MCs or RG results regarding the variables gender, age, experience with research, bonding period of the leader with the group, CNPq's productivity scholarship, whether or not the leader completed a post-doctorate course and great field of knowledge.

The main discoveries were: 1. in order for the RG to achieve more results, it is not enough that the leader master people and research results management because the dedication to fundraising and people acquisition is also necessary, since the latter MC is more related to results than the former one; 2. women want to be better than men in people and research results management; 3. post-doctorate leaders want to dominate more in MCs; 4. leaders who have CNPq productivity scholarships want to dominate more in resource and people gathering and state that their groups have more results; 5. greater mastery of people management and research results was indicated by leaders of Human Sciences, and the lowest was from leaders of the Applied Social Sciences; 6. the greatest mastery of resource and people gathering was indicated by leaders of the Health Sciences and the Agricultural Sciences, and the lowest was indicated by leaders of the Applied Social Sciences; 7. the greatest incidences of distal results of external repercussion were achieved by leaders of Human Sciences and the lowest by leaders of the Applied Social Sciences; 8. the greatest incidences of tangible research results were achieved by Agricultural Sciences and Exact and Earth Sciences leaders and the lowest by Linguistic, Letters, and Arts leaders; 9. generally, older leaders consider that their groups have more results of external repercussion; and 10. generally, the greater the experience, the leader's age, and the time spent with the group, the greater the self-perception regarding superiority in MCs and the scope of results.

Concerning the limitations, it should be highlighted that: 1. it was not possible to select a random sample; however, when comparing the population with the sample, there is a similarity between them in terms of sociodemographic and functional data; and 2. although it was attempted, the research did not incorporate hard indicators usually collected by secondary data.

As for the recommendations, it is suggested that longitudinal studies and evaluation of the leaders' mastery of competencies by hetero-evaluation, for example, by group members (subordinates) and leaders of other groups (peers), even if comparative, would reduce the self-evaluation bias. Moreover, it is suggested that studies may re-evaluate this study's findings, prioritizing the prediction level analysis between the variables for the relationships present in Figure 5.2, as well as the power of prediction originating from

sociodemographic and functional variables. It is also suggested that qualitative research characterize the infrastructure of RGs from several fields of knowledge and units of the Federation because the predominance of certain fields of knowledge in a certain region may require less infrastructure and resources, and this justifies the equivalence of results indicated in this study.

Therefore, aside from the above agendas and recommendations, it is necessary to move towards the analysis of relationships between MCs and RG results, especially because this study focused on identifying the magnitude of the associations between variables. Further studies may seek to ascertain the degree of prediction and relationships of causality among them.

COMPETÊNCIAS GERENCIAIS E RESULTADOS EM GRUPOS DE PESQUISA

RESUMO

Objetivo: Este estudo tem o objetivo de identificar relações entre “competências gerenciais” (CG) e o alcance de resultados em “grupos de pesquisa” (GP) brasileiros, bem como eventuais diferenças decorrentes de características sociodemográficas ou funcionais.

Originalidade/valor: Assim como as organizações em geral, GP precisam investir em aspectos que potencializem seus resultados, assumindo uma abordagem mais estratégica, voltada a eficiência na captação e gestão de recursos e estabelecimento de redes e parcerias, aspectos que são influenciados pelas competências do líder, que nem sempre as detém satisfatoriamente. Ademais, o estudo é inovador em aplicar a escala de resultados em GP (pela primeira vez), identificando suas relações com CG.

Design/metodologia/abordagem: Foram empregadas a Análise de Correlação (Kendall-tau) e Testes de diferenças entre medianas (Mann-Whitney e Kruskal-Wallis) a partir de questionários eletrônicos respondidos por 387 líderes de GP, que aceitaram o convite enviado a 6.723 pesquisadores.

Resultados: O estudo baseou-se em escalas com evidências de validade e seus achados indicaram que, para alcançar melhores resultados, não é suficiente que o líder do RG domine a gestão de pessoas e de resultados

de pesquisa, sendo necessária a dedicação à captação de recursos e de pessoas, pois essas CG estão mais associadas a resultados em GP. Foram identificadas diferenças decorrentes de nível instrucional, gênero, recebimento de bolsa de produtividade, área do conhecimento e/ou tempo de experiência de pesquisa e de vínculo com o grupo.

PALAVRAS-CHAVE

Competências gerenciais. Resultados de grupos de pesquisa. Correlação de Kendall-tau. Teste U de Mann-Whitney. Teste H de Kruskal-Wallis.

REFERENCES

- Alonso, M., Fernández, L., & Arroyo, J. (2008). Grupos de investigación en contextos organizacionales académicos: Una reflexión sobre los procesos de cambio y los retos futuros. *Investigación Bibliotecológica*, 22(44), 103–141. Retrieved from http://www.scielo.org.mx/scielo.php?pid=S0187-358X2008000100007&script=sci_arttext&tlng=en
- Araujo, V., Mascarini, S., Santos, E., & Costa, A. (2015). A influência das percepções de benefícios, resultados e dificuldades dos grupos de pesquisa sobre as interações com empresas. *Revista Brasileira de Inovação*, 14(1), 77–104. doi:10.20396/rbi.v14i1.8649090
- Backes, V., Prado, M., Lino, M., Ferraz, F., Reibnitz, K., & Canevar, B. (2012). Grupos de pesquisa de educação em enfermagem do Brasil. *Revista da Escola de Enfermagem da USP*, 46(2), 436–442. doi:10.1590/S0080-62342012000200023
- Berche, B., Holovatch, Y., Kenna, R., & Mryglod, O. (2016). Academic research groups: Evaluation of their quality and quality of their evaluation. *Journal of Physics: Conference Series*, 681(1). doi:10.1088/1742-6596/681/1/012004
- Brandão, H., & Borges-Andrade, J. (2008). Causas e efeitos da expressão de competências no trabalho: Para entender melhor a noção de competência. *Revista de Administração Mackenzie*, 8(3) 32–49. Retrieved from <http://editorarevistas.mackenzie.br/index.php/RAM/article/view/136>

- Brandão, H., Borges-Andrade, J., & de Guimarães, T. (2012). Desempenho organizacional e suas relações com competências gerenciais, suporte organizacional e treinamento. *Revista de Administração*, 47(4), 523–539. Retrieved from <https://www.sciencedirect.com/science/article/pii/S0080210716302461>
- Brito, L. M. P., & Leone, N. M. de C. G. P. (2012). Competências gerenciais requeridas em empresas familiares: Um olhar feminino. *Revista de Ciências da Administração*, 14(32), 50–64. Retrieved from <https://periodicos.ufsc.br/index.php/adm/article/view/19517>
- Brito-de-Jesus, K. C., dos-Santos, M. G., de Souza-Silva, J. C., & Rivera-Castro, M. A. (2016). Desenvolvimento de competências gerenciais de gestores públicos em instituições federais de educação. *Revista Interdisciplinar de Gestão Social*, 5(1), 37–60. Retrieved from <https://portalseer.ufba.br/index.php/rigs/article/view/12292/11642>
- Bueno, W. (2014). A investigação em comunicação organizacional no Brasil: Uma leitura abrangente dos grupos de pesquisa cadastrados no CNPq. *Comunicação & Inovação*, 15(28), 32–40. doi:10.13037/ci.vol15n28.2388
- Caliari, T., Santos, U., & Mendes, P. (2016). Geração de tecnologia em universidades/institutos de pesquisa e a importância da interação com empresas: Constatações através da base de dados dos grupos de pesquisa do CNPQ. *Análise Econômica*, 34(66), 285–312. doi:10.22456/2176-5456.54149
- Canever, B. P., Prado, M. L., Backes, V. M. S., & Lino, M. M. (2014). Caracterização dos grupos de pesquisa em educação em enfermagem do estado de São Paulo. *Texto Contexto – Enfermagem*, 23(1), 21–28. doi:10.1590/S0104-07072014000100003
- Cardoso, A. (2014). Questão de gênero: A percepção de alunos e ex-alunos de pós-graduação *stricto sensu* em Administração sobre competências gerenciais. *Revista de Carreiras e Pessoas*, 4(1), 18–34. Retrieved from <https://revistas.pucsp.br/index.php/ReCaPe/article/view/19407/14371CNPq>
- Cochran, W. (2007). *Sampling techniques*. Hoboken, NJ: John Wiley & Sons.
- Creswell, J. (2013). *Research design: Qualitative, quantitative, and mixed methods approaches*. Thousand Oaks, CA: Sage Publications.
- Denison, D., Hooijberg, R., & Quinn, R. (1995). Paradox and performance: Toward a theory of behavioral complexity in managerial leadership. *Organization Science*, 6(5), 524–540. doi:10.1287/orsc.6.5.524

- Ferigotti, C., & Fernandes, B. (2014). Competências gerenciais e capacidade para inovação: O caso da Electrolux do Brasil S/A. *Revista de Administração e Inovação*, 11(1), 73–96. doi:10.5773/rai.v11i1.1060
- Fernandez, F., & Odelius, C. (2013). Validação de uma escala de domínio de competências em grupos de pesquisa. *Revista de Administração FACES Journal*, 12(2). doi:10.21714/1984-6975FACES2013V12N2ART1277
- Ferraz, I., & Dornelas, S. (2015). Repertório compartilhado de recursos em comunidades virtuais de prática: Um estudo dos mecanismos de interação, organização e controle em grupos de pesquisa científica. *Organizações & Sociedade*, 22(72) 90–122.
- Field, A. (2009). *Discovering statistics using SPSS*. Thousand Oaks, CA: Sage Publications.
- Freitas, P. F. P. (2016) *Relações entre competências gerenciais de líderes de grupos de pesquisa e resultados alcançados* (Master's thesis). Universidade de Brasília, Brasília, DF, Brazil. Retrieved from http://repositorio.unb.br/bitstream/10482/19827/1/2016_PabloFernandoPessoadeFreitas.pdf
- Freitas, P., & Odelius, C. (2017a). Escala de competências gerenciais em grupos de pesquisa. *Revista de Administração FACES Journal*, 16(4), 45–65. doi:10.21714/1984-6975FACES2017V16N4ART4134
- Freitas, P., & Odelius, C. (2017b). Scale of results in research groups. *Revista de Administração Mackenzie*, 18(4), 87–108. doi:10.1590/1678-69712017/administracao.v18n4p87-108
- Garcia, R., Araújo, V., Mascarini, S., Santos, E., & Costa, A. (2014). Interações universidade-empresa e a influência das características dos grupos de pesquisa acadêmicos. *Revista de Economia Contemporânea*, 18(1), 125–146. doi:10.1590/141598481816
- Hair, F. Jr., Anderson, R., Babin, B., & Black, W. (2010). *Multivariate data analysis: A global perspective* (Vol. 7). Upper Saddle River, NJ: Pearson.
- Harvey, J., Pettigrew, A., & Ferlie, E. (2002). The determinants of research group performance: Towards mode 2? *Journal of Management Studies*, 39(6), 747–774. doi:10.1111/1467-6486.00310
- Haythornthwaite, C. (2006). Learning and knowledge networks in interdisciplinary collaborations. *Journal of the American Society for Information Science and Technology*, 57(8), 1079-1092. doi:10.1002/asi.20371
- Higueta-López, D., Molano-Velandia, J., & Rodríguez-Merchán, M. (2011). Necessary skills among research groups at the Universidad Nacional de Colombia that work to generate technologically based developments. *Innovar*, 21(41), 209–224. Retrieved from <http://www.scielo.org.co/pdf/inno/v21n41/21n41a16.pdf>



- Lee, S., Bozeman, B. (2005). The impact of research collaboration on scientific productivity. *Social studies of science*, 35(5), 673–702. doi:10.1177/0306312705052359
- Lopes, M., Fialho, F., Leonardi, J., Lopes, L., Ribeiro, S., & Wihelm, P. (2010). Análise da relação entre aptidões cerebrais e competências gerenciais: O caso de uma empresa têxtil. *Gestão & Produção*, 17(1), 123–136. doi:10.1590/S0104-530X2010000100010
- Mejía, A., Sánchez, A., & Leza, F. (2008). Determinantes de éxito en la participación de los grupos de investigación latinoamericanos en programas de cooperación científica internacional. *Interciencia: Revista de Ciencia y Tecnología de América*, 33(11), 821–828. Retrieved from <http://www.redalyc.org/pdf/339/33913607.pdf>
- Molina, A. (2016). A manager is a manager is a manager? Race and managerial impact on organizational performance. *Public Organization Review*, 16(1), 39–53. doi:10.1007/s11115-014-0292-9
- Morris, S. A., & Goldstein, M. L. (2007). Manifestation of research teams in journal literature: A growth model of papers, authors, collaboration, coauthorship, weak ties, and Lotka's law. *Journal of the American Society for Information Science and Technology*, 58(12), 1764–1782. doi:10.1002/asi.20661
- Mugnaini, R., Jannuzzi, P., & Quoniam, L. (2004). Indicadores bibliométricos da produção científica brasileira: Uma análise a partir da base Pascal. *Ciência da Informação*, 33(2), 123–131. doi:10.1590/S0100-19652004000200013
- Neiva, E., Abbad, G., & Tróccoli, B. (2011). *Roteiro para análise fatorial de dados*. Brasília, DF: Universidade de Brasília.
- Odelius, C., & Sena, A. (2009). Atuação em grupos de pesquisa: competências e processos de aprendizagem. *Revista de Administração FACES Journal*, 8(4), 13–31. Retrieved from <http://www.fumec.br/revistas/facesp/article/view/162/159>
- Odelius, C., Abbad, G., Resende Junior, P., Sena, A., Viana, C., Freitas, T., & Santos, T. (2011). Processos de aprendizagem, competências aprendidas, funcionamento, compartilhamento e armazenagem de conhecimentos em grupos de pesquisa. *Cadernos EBAPE*, 9(1), 199–220. doi:10.1590/S1679-39512011000100012



- Odelius, C., Abbad, G., Resende Junior, P., Sena, A., & Ono, R. (2010). Grupos de pesquisa: Atividades, competências e processos de aprendizagem. *Anais do Encontro Nacional da Associação Nacional de Pós-Graduação e Pesquisa em Administração*, Rio de Janeiro, RJ, Brazil, 34.
- Osborne, J. (2010). Improving your data transformations: Applying the Box-Cox transformation. *Practical Assessment, Research & Evaluation*, 15(12), 1–9. Retrieved from <https://pareonline.net/pdf/v15n12.pdf>
- Paiva, K., & Ferreira, L. (2013). Competências Gerenciais na área de Tecnologia de Informação: Um estudo com gestores de empresas localizadas no Triângulo Mineiro. *Revista Gestão & Tecnologia*, 13(1), 205–229. Retrieved from <http://revistagt.fpl.edu.br/get/article/view/484>
- Paiva, K., Santos, A., & Lacerda, M. (2014). Competências gerenciais e sua gestão na hotelaria: Um estudo com gestores brasileiros. *Tourism & Management Studies*, 10(2), 84–93. Retrieved from <http://www.scielo.mec.pt/pdf/tms/v10n2/v10n2a11.pdf>
- Pereira, G., & Andrade, M. (2008). Aprendizagem científica: Experiência com grupos de pesquisa. In L. Bianchetti & P. Meksenas (Org.). *A trama do conhecimento: Teoria, método e escrita em ciência e pesquisa* (pp. 163–168). Campinas, SP: Papirus.
- Polit, D., Beck, C., & Hungler, B. (2004). *Pesquisa em enfermagem: Métodos, avaliação e utilização*. Porto Alegre, RS: Artmed.
- Prahalad, C., & Hamel, G. (1990). The core competence concept. *Harvard Business Review*, 64, 79–91.
- Propheter, G. (2016). Managerial experience and organizational performance: A 15-year panel study of local assessors. *Public Administration Review*, 76(3), 438–446. doi:10.1111/puar.12440
- Quinn, R. (1988). *Beyond rational management: Mastering the paradoxes and competing demands of high performance*. San Francisco, CA: Jossey-Bass.
- Ramos-Vielba, I., Sánchez-Barrioluengo, M., & Woolley, R. (2016). Scientific research groups' cooperation with firms and government agencies: Motivations and barriers. *The Journal of Technology Transfer*, 41(3), 558–585. doi:10.1007/s10961-015-9429-4
- Restrepo, M., & Villegas, J. (2007). Ranking Colombian research groups applying data envelopment analysis. *Revista Facultad de Ingeniería Universidad de Antioquia*, (42), 105–119. Retrieved from <http://www.scielo.org.co/pdf/rfiua/n42/n42a08.pdf>



- Riquelme, G., & Langer, A. (2010). Capacidades de los grupos de docencia e investigación en la circulación y producción del conocimiento: el caso de tres universidades argentinas. *Revista de la Educación Superior*, 39(154), 19–49. Retrieved from <http://www.scielo.org.mx/pdf/resu/v39n154/v39n154a2.pdf>
- Robson, B., & Shove, E. (1999). Interaction and influence: Individuals and institutions. In *A Summary Report of six pilot studies commissioned by the ESRC*. Swindon: ESRC.
- Rozzett, K., & Demo, G. (2010). Development and factor validation of the Customer Relationship Scale (CRS). *Revista de Administração de Empresas*, 50(4), 383–395. doi:10.1590/S0034-75902010000400004
- Santana, G., Silva, F., Sobral, N., & Ferreira, M. (2014). Indicadores dos grupos de pesquisa da área de Gestão da Informação na região Nordeste: Um enfoque para a colaboração em artigos de periódicos. *Em Questão*, 20(3), 229–252. Retrieved from <http://seer.ufgrs.br/index.php/EmQuestao/article/download/49322/32437>
- Santos, E., & Honório, L. (2014). Competências gerenciais em uma rede mineira de farmácias. *Revista Alcance*, 21(4), 650–673. doi:10.14210/alcance.v21n4.p650-673
- Santos, J., Caetano, A., & Jesuíno, J. (2008). As competências funcionais dos líderes e a eficácia das equipas. *Revista Portuguesa e Brasileira de Gestão*, 11(2–3), 95–106. Retrieved from <http://www.scielo.mec.pt/pdf/rpb/v7n3/v7n3a04.pdf>
- Sierra-Flores, M., & Russell-Barnard, J. (2009). Los grupos de investigación más productivos de la Universidad Nacional Autónoma de México (UNAM) en el área de física: 1990 a 1999. *Investigación Bibliotecológica*, 23(48), 127–155. Retrieved from <http://www.scielo.org.mx/pdf/ib/v23n48/v23n48a6.pdf>
- Silva, E., Gil, A., & Okabayashi, S. (2015). Competências na gestão pública: uma avaliação dos servidores públicos do Grande ABC paulista. *Gestão Pública: Práticas e Desafios*, 5(1).
- Stake, R. (2000). Case studies. In N. Denzin & Y. Lincoln (Eds.). *Handbook of qualitative research* (pp. 435–455). Thousand Oaks, CA: Sage Publications.
- Sutton, M. (2010). Estructura de organización en la trayectoria de dos grupos de investigación científica de Ciencias Básicas de la Salud en la generación de conocimiento. *Revista Mexicana de Investigación Educativa*, 15(46), 713–738. Retrieved from <http://www.scielo.org.mx/pdf/rmie/v15n46/v15n46a3.pdf>



- Tabachnick, B., & Fidell, L. (2008). *Using multivariate statistics* (5 ed.). Boston, MA: Pearson.
- Vásquez-Rizo, F. (2010). Modelo de gestión del conocimiento para medir la capacidad productiva en grupos de investigación. *Ciencia, Docencia y Tecnología*, (41), 101–125. Retrieved from <http://www.scielo.org.ar/pdf/cdyt/n41/n41a05.pdf>
- Vieira, A., Welter, M., & Mello-Carpes, P. (2014). Perfil dos grupos de pesquisa em neurofisiologia do Brasil. *Revista Neurociências*, 22(1), 37–44. doi:10.4181/RNC.2014.22.913.8p
- Vilkinas, T. (2000). The gender factor in management: How significant others perceive effectiveness. *Women in Management Review*, 15(5/6), 261–272. doi:10.1108/09649420010372922
- Viotti, E., & Macedo, M. D. M. (2003). *Indicadores de ciência, tecnologia e inovação no Brasil*. Campinas, SP: Unicamp.
- Wickramasinghe, V., & Zoyza, N. (2008). Gender, age and marital status as predictors of managerial competency needs: Empirical evidence from a Sri Lankan telecommunication service provider. *Gender in Management: An International Journal*, 23(5), 337–354. doi:10.1108/17542410810887365
- Yin, R. (2013) *Case study research: Design and methods*. Thousand Oaks, CA: Sage Publications.

AUTHOR NOTE

Pablo Fernando P. De Freitas, Faculty of Economics, Administration, Accounting and Public Policy Management, Universidade de Brasília (UnB); and **Catarina Cecília Odelius**, Institute of psychology, Universidade de Brasília (UnB).

Pablo F. P. Freitas is now PhD student of Administration at Faculty of Economics, Administration, Accounting and Public Policy Management at Universidade de Brasília (UnB); Catarina C. Odelius is now Collaborator Researcher at the Post-Graduate Program of Administration at Universidade de Brasília (UnB).

Correspondence concerning this article should be addressed to Pablo F. P. Freitas, SQS 413 Bloco C, 206, Asa Sul, Brasília, Distrito Federal, Brazil, CEP 70.296-030.

E-mail: freitaspfp@gmail.com



EDITORIAL BOARD

Editor-in-chief
Silvio Popadiuk

Associated Editor
Fabiano Larentis

Technical Support
Vitória Batista Santos Silva

EDITORIAL PRODUCTION

Publishing Coordination
Irina Migliari

Editorial Trainee
Maria Luiza Vanz

Copy Editor
Irina Migliari

Language Editor
Daniel Leão

Layout Designer
Emap

Graphic Designer
Libro

