



Ingeniería y competitividad

ISSN: 0123-3033

ISSN: 2027-8284

Facultad de Ingeniería, Universidad del Valle

Ortega-Toro, Rodrigo; Tejada-Tovar, Candelaria; Villabona-Ortíz, Ángel; Aguilar-Bermúdez, Fabián; Pájaro-Moreno, Yeraldin
Effective adsorption of Tartrazine by modified biomaterial from wheat residues
Ingeniería y competitividad, vol. 24, no. 1, e22211139, 2022, January-June
Facultad de Ingeniería, Universidad del Valle

DOI: <https://doi.org/10.25100/iyv.24i1.11139>

Available in: <https://www.redalyc.org/articulo.oa?id=291371829022>

- How to cite
- Complete issue
- More information about this article
- Journal's webpage in redalyc.org

redalyc.org

Scientific Information System Redalyc




Network of Scientific Journals from Latin America and the Caribbean, Spain and Portugal

Project academic non-profit, developed under the open access initiative

Effective adsorption of Tartrazine by modified biomaterial from wheat residues

INGENIERÍA QUÍMICA

Adsorción efectiva de Tartrazina por biomaterial modificado a partir de residuos de trigo

Rodrigo Ortega-Toro^{1§} , Candelaria Tejada-Tovar² , Angel Villabona-Ortíz² , Fabián Aguilar-Bermúdez², Yeraldin Pájaro-Moreno²

¹*Universidad de Cartagena, Facultad de Ingeniería, Departamento de Ingeniería, Food Packaging and Shelf Life research group (FP&SL) y grupo de investigación de Ingeniería de Fluidos Complejos y Reología de Alimentos (IFCRA), Cartagena de Indias, Colombia*

²*Universidad de Cartagena, Facultad de Ingeniería, Departamento de Ingeniería, Grupo de investigación Diseño de Procesos y Aprovechamiento de Biomasa (IDAB), Cartagena de Indias, Colombia*

§*rortegap1@unicartagena.edu.co, ctejadat@unicartagena.edu.co, avillabonao@unicartagena.edu.co, faguilarb@unicartagena.edu.co, ypajarom@unicartagena.edu.co*

Recibido: 10 de abril de 2021 – **Aceptado:** 30 de octubre de 2021

Abstract

The use of adsorbents from wheat residues (WR), wheat cellulose (WC) and wheat cellulose (MWC) treated with Cetyl trimethyl ammonium chloride (CTAC) was studied in the removal of tartrazine in an aqueous solution. The effect of adsorbent dose (15, 25 and 35 mg) and initial concentration (40, 70 and 100 mg/L) was evaluated. WC was obtained by double alkaline extraction, and the modification was performed with CTAC at 25 %w. Adsorption tests were performed following a multifactorial experimental design 3³, placing 5 mL of solution in contact with the bioadsorbent for 24 h, at 30 °C and 250 rpm. UV-Vis determined the concentration of tartrazine at 500 nm. FTIR analysis showed that the prepared adsorbents present a diverse structure, with functional groups such as OH, carboxyl, amino and hydrocarbon compounds. Decreasing the adsorbent dose and increasing the initial concentration positively affect the removal efficiency, achieving the removal of 97.65 % with MWC. Adsorption kinetics showed that equilibrium was reached at 480 min when MWC and WC were used. The Freundlich model fitted the adsorption equilibrium data,

Como citar:

Ortega-Toro R, Tejada-Tovar C, Villabona-Ortíz A, Aguilar-Bermúdez F, Pájaro-Moreno Y. Adsorción efectiva de Tartrazina por biomaterial modificado a partir de residuos de trigo. INGENIERÍA Y COMPETITIVIDAD. 2022;24(1):e22211139. <https://doi.org/10.25100/iyv.24i1.11139>



Este trabajo está licenciado bajo una Licencia Internacional Creative Commons Reconocimiento–NoComercial–CompartirIgual 4.0

showing that removal occurs in multilayers due to chemical interactions. CTAC-modified wheat cellulose is a good adsorbent for tartrazine in an aqueous solution.

Keywords: *adsorption, anionic dye, tartrazine, water treatment.*

Resumen

Se estudió el uso de adsorbentes a partir de residuos de trigo (WR), celulosa de trigo (WC) y celulosa de trigo (MWC) tratada con Cloruro de Cetil trimetil amonio (CTAC), en la remoción de tartrazina en solución acuosa. Se evaluó el efecto de la dosis de adsorbente (15, 25 y 35 mg) y concentración inicial (40, 70 y 100 mg/L). La WC se obtuvo por doble extracción alcalina, y la modificación se realizó con CTAC al 25 %w. Los ensayos de adsorción se realizaron siguiendo un diseño de experimentos multifactorial 3^3 , colocando 5 mL de solución en contacto con el bioadsorbente durante 24 h, a 30 °C y 250 rpm. La concentración de tartrazina se determinó por UV-Vis a 500 nm. El análisis FTIR mostró que los adsorbentes preparados presentan una estructura diversa, con presencia de grupos funcionales como OH, carboxilo, amino y compuestos hidrocarbonados. La disminución de la dosis de adsorbente y el aumento de la concentración inicial tiene un efecto positivo sobre la eficiencia de remoción, logrando una remoción del 97.65 % con la MWC. La cinética de adsorción mostró que el equilibrio se alcanzó a los 480 min cuando se usó MWC y WC. El modelo de Freundlich ajustó los datos de equilibrio de adsorción, mostrando que la remoción se da en multicapas debido a interacciones químicas. La celulosa de trigo modificada con CTAC es un buen adsorbente de tartrazina en solución acuosa.

Palabras clave: *adsorción, colorante aniónico, tartrazina, tratamiento de agua.*

1. Introduction

Tartrazine (Trisodium 1-(4-sulfonatophenyl)-4-(4-sulfonatophenylazo)-5-pyrazolone-3-carboxylate) is a deep yellow to bright orange petroleum derivative with a molecular weight of 534.4 g/mol. It is an azo dye widely used in the pharmaceutical industry in the coating of medicinal capsules, syrups and cosmetics. It is also used in a variety of edible materials and candied products as a colorant ⁽¹⁾. Its high solubility in water maximizes the probability of finding it contaminating industrial effluents. Tartrazine is considered responsible for allergy and toxicity problems in humans and can act as a catalyst in various behavioral problems such as hyperactivity. It can also cause asthma, migraines, eczema, thyroid cancer and lupus ⁽²⁾.

Due to its azo-anionic nature, tartrazine has low biodegradability under environmental conditions. For this reason, it is necessary to treat wastewater containing dyes before discharge into the environment. Several chemical and physical

processes, such as photocatalysis ⁽³⁾, flocculation, chemical coagulation, precipitation and adsorption, have been widely used to treat dye-bearing wastewater, with adsorption being one of the most efficient methods ⁽⁴⁾. Among these methods, adsorption is one of the most widely used since it is inexpensive, works for low contaminant concentrations, and various materials can be used as adsorbents ⁽⁵⁾. Agricultural wastes are a good source for dye adsorption because they are cheap and abundantly available; they consist mainly of cellulose, hemicellulose and lignin, which bind as effective adsorbents for a wide range of contaminants since they contain hydroxyl, carboxyl, phenol, methoxy and amino functional groups ⁽⁶⁾. These natural lignocellulosic materials are good adsorbents for cationic contaminants such as heavy metals and dyes such as methylene blue due to the net negative charge on their surface ⁽⁷⁾.

Natural lignocellulosic materials are good adsorbents for cationic contaminants such as

heavy metals and dyes such as methylene blue due to the net negative charge on their surface ⁽⁸⁾, bentonite modified with hexadecyltrimethylammonium bromide ⁽⁹⁾, rice ash/polypropylene membranes ⁽¹⁰⁾, biochar from moringa ⁽¹¹⁾ and *Lantana camara* ⁽¹²⁾, and hen feathers ⁽¹³⁾. From the kinetic and equilibrium study, excellent results have been obtained, achieving high adsorption capacities of the pollutant, fast kinetics and a positive effect of the increase of the initial concentration at low amounts of adsorbents.

In the present investigation, we used cetyl trimethyl ammonium chloride (CTAC) to modify the cellulose extracted from the wheat husk (WR) for its evaluation in the removal of tartrazine; we obtained the new adsorbent MWC (modified wheat waste cellulose) and performed a comparative study with unmodified cellulose (WC). Characterization analysis was performed before and after adsorption using Fourier transform infrared spectroscopy (FTIR). The effect of adsorbent dosage, initial dye concentration and contact time on the removal efficiency was studied. The effect of contact time, adsorbent dose and initial concentration were determined. The adsorption equilibrium was studied, and the experimental data were fitted to the Langmuir and Freundlich models.

2. Methodology

2.1. Materials and reagents

The determination of tartrazine in solution was carried out in a UV/Vis spectrophotometer Shimadzu UV 1700 Hach DR 2700 (Japan). Hydrochloric acid and sodium hydroxide solutions at 0.1 M were used for pH adjusting. Tartrazine (Trisodium 1-(4-sulfonatophenyl)-4-(4-sulfonatophenylazo)-5-pyrazolone-3-carboxylate) >85% of dye content by Sigma Aldrich® (USA) was used for the preparation of the dye solution.

2.2. Variables and design of experiments

The experiment was carried out following a multilevel factorial experimental design 3³. The response variable was the removal efficiency, and the independent variables were the variation of the adsorbent dose (15, 25 and 35 mg) and the initial concentration (40, 70 and 100 mg/L).

2.3. Biomass pretreatment

The wheat milling residues were washed with deionized water to remove soluble compounds and eliminate dirt and impurities, dried in an oven at 60 °C until constant mass and reduced in size in a knife mill. The size classification was made in a Shaker type sieve shaker by means of a series of sieves, which present the opening sizes of 8, 6.3, 4.75, 3.35, 2.362, 2, 1.7, 1, 0.5 and 0.355 mm ⁽¹⁴⁾.

2.4. Cellulose extraction

The method proposed by Xu et al. ⁽¹⁵⁾ was used for cellulose extraction. Initially, the pretreated wheat milling residues were subjected to double alkaline extraction; for this, 20 g of dry biomass was immersed in 500 mL of 4%w NaOH solution, with the agitation of 200 rpm at 80 °C in a plate with magnetic agitation for 2 h. Then, the sample was washed with abundant distilled water, and the process was repeated. Subsequently, delignification was performed to eliminate lignin or polyphenols and proteins as follow: to the sample was added a delignification solution prepared with 50 g of sodium chloride added to 500 mL of distilled water and 50 mL of glacial acetic acid. The mixture was put under contact for 24 h, at room temperature continuously stirred. The resulting mixture was filtrated and washed with distilled water. Finally, the resulting sample was dried at 50 °C for approximately 2 to 3 h until to constant mass.

2.5. Cellulose quaternization

The quaternization of cellulose was carried out with CTAC at a concentration of 100 mmol/L. It was added 10 mL of CTAC for each 1 g of cellulose, the mixture was placed in contact for 24h with the agitation of 300 rpm. Then, the sample was washed with abundant distilled water until neutral pH.

2.6. Adsorbents characterization

Wheat milling residues, wheat cellulose, and cellulose modified with CTAC were characterized by Fourier transform infrared spectroscopy (FTIR), before and after tartrazine removal, in order to determine the possible functional groups involved in the dye adsorption process ⁽¹⁶⁾. The zero charge point pH (pHpzc) was determined to establish the charge balance on the surface of the bioadsorbent ⁽¹⁷⁾.

2.7. Adsorption Tests

The adsorption tests were carried out following the experiments' proposed design, varying the adsorbent dose and the initial concentration. For this, 5 mL of contaminated solution was placed in contact with 250 rpm agitation at room temperature for 24 h, in a Thermo Scientific MAXQ 4450 orbital shaker. The remaining concentration of tartrazine was determined by infrared spectrophotometry at 500 nm. The removal efficiency (%R) was determined with the Eq.1 ⁽¹⁸⁾.

$$R[\%] = \frac{(C_0 - C_f)}{C_0} * 100 \quad (1)$$

Where $C_0 \left(\frac{mg}{L}\right)$ is the initial dye concentration in the solution and $C_f \left(\frac{mg}{L}\right)$ is the final dye concentration in the solution.

The statistical analysis was performed using Statgraphics Centurion XVIII.I.II software, determining the effect of each of the variables on the material removal efficiency, based on the

analysis of variance, Pareto diagram and response optimization. The effect of contact time was determined at the best experimental condition of initial concentration and adsorbent dose found at 250 rpm and room temperature. Aliquots were taken at different time intervals (5, 10, 20, 30, 30, 60, 60, 120, 240, 480, 720 and 1440 min), and the remaining dye concentration was determined.

2.8. Adsorption isotherms

The adsorption isotherm was determined by varying the initial solute concentration (25, 50, 75, 100, 125 and 150 ppm), at the best condition of adsorbent dose and contact time found experimentally, at 150 rpm and room temperature ⁽¹⁹⁾. The experimental data were fitted to the Langmuir and Freundlich models in order to interpret the adsorbate-adsorbent interactions ⁽²⁰⁾.

3. Results

3.1. Characterization of bioadsorbents

Figure 1 shows the IR spectra for wheat waste (WR), wheat cellulose (WC) and modified wheat cellulose (MWC) before and after tartrazine adsorption. Before adsorption, WR and WC showed a similar spectrum, with a strong and broad peak at 3350 cm^{-1} that is characteristic for stretching vibration of hydroxyl, carboxyl and amine group corresponding to functional groups' vibration in cellulose and hemicellulose ⁽²¹⁾. Amines and carbonyl's appearance by the stretching vibrations of the O-H bond is located between 3400 and 3500 cm^{-1} ^(22,23). At 2904 cm^{-1} a peak attributed to C-H bonds present in the CH_2 and CH_3 hydrocarbon groups is observed. Wavelengths between 2000 and 2500 cm^{-1} show slight signals from alkynes and carboxylic acids. The typical band assigned to cellulose is observed in the region between 1669 and 829 cm^{-1} , exhibiting stretching and bending vibrations by - CH_2 and - CH , - OH and C-O bonds in cellulose

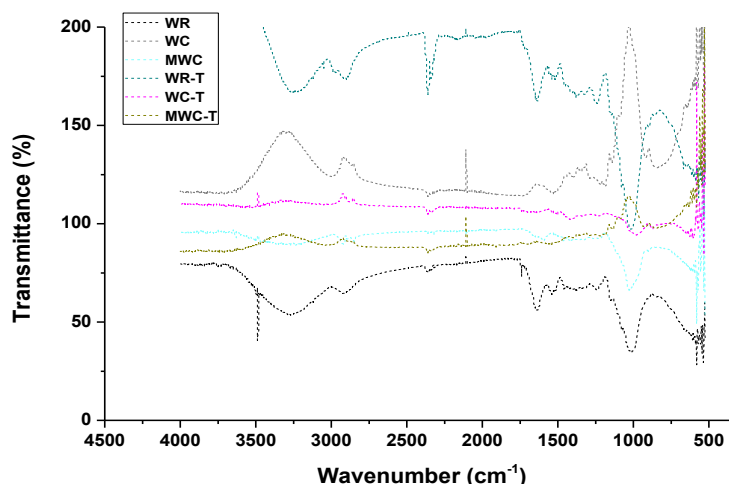


Figure 1. IR spectra of bioadsorbents from wheat residues before and after adsorption of tartrazine. Source: own elaboration

bonds, located from 1490 to 829 cm^{-1} . The absorbance band around 1418 cm^{-1} is associated with the crystalline structure of cellulose, while around 900 cm^{-1} it is related to the amorphous region of cellulose ⁽²⁴⁾. The presence of the aforementioned functional groups in the 400-4000 cm^{-1} spectrum is attributed to the high content of lignin, cellulose and hemicellulose in the structure of the biosorbents ⁽²⁵⁾. After modification, an increase in the % transmittance of the functional groups is evident due to the increase in energy levels, as well as the broadening of bands between 800 and 1200 cm^{-1} , 1250 cm^{-1} , 2178 cm^{-1} and 2850 cm^{-1} , attributed to perturbations in the cellulose structure due to the modification with CTAC.

The point at which the bioadsorbents exhibit zero net charge was determined using the pH_{PZC} ⁽²⁶⁾. Table 1 summarizes the results for the bioadsorbents under study. Bioadsorbents prepared from wheat residues have an acidic pH_{PZC} . The crude biomass and cellulose presented a pH_{PZC} of 4.92 and 4.69, respectively, slightly lower than the pH range for crude celluloses (5.0-7.5) ⁽²⁷⁾. When it is chemically treated with CTAC, its pH increases. From the pH_{PZC} values, it was determined that the operating pH for the adsorption tests would be 4 for the three

adsorbents; this, considering that their adsorptive capacity depends, to a great extent, on the electrostatic exchange with the contaminant; thus, the surface of the material would be positively charged and would attract the anions due to electrostatic forces ⁽²⁸⁾.

Table 1. pH_{pzc} of bioadsorbents from wheat hulls

Bioadsorbent	pH_{pzc}
WR	4.92
WC	4.69
MWC	5.38

Source: own elaboration

3.2. Effect of adsorbent dosage and initial concentration

Figure 2a shows that the adsorption of tartrazine on WR showed negative values, which may be due to the fact that the active centers of the biomass would be negatively charged as a result of the presence of OH, carboxyl and amino groups; likewise, the biomass could contribute color to the contaminated solution ⁽¹¹⁾. However, as the concentration of tartrazine increases, desorption is lower because the concentration gradient becomes smaller ⁽¹²⁾.

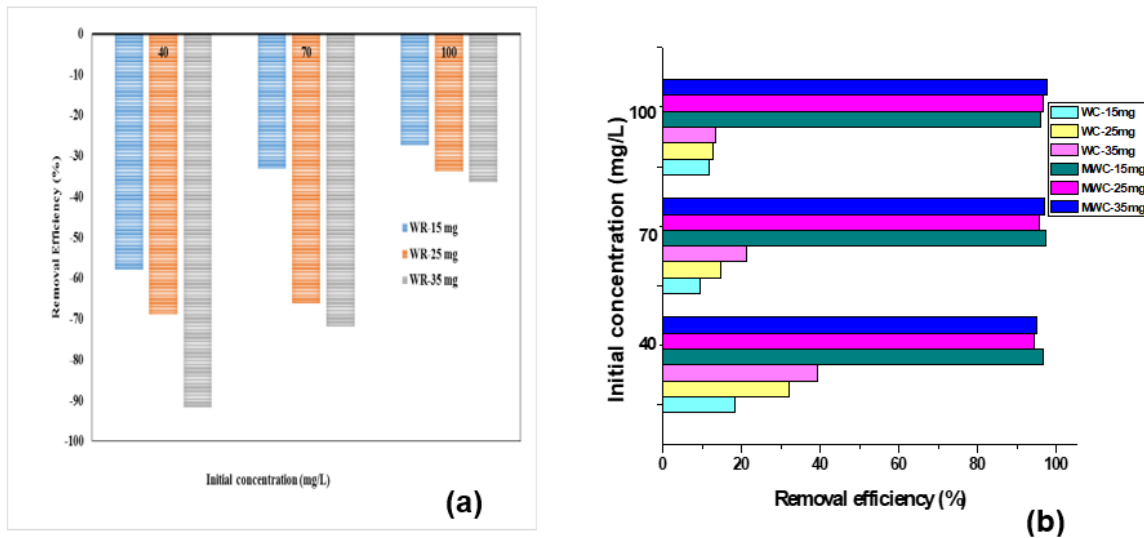


Figure 2. Adsorption efficiency of tartrazine at different adsorbent dosage and initial concentration conditions using (a) WR y (b) WC y MWC. Source: own elaboration

Figure 2b shows that WC presented a maximum adsorption peak of almost 40% for a dose of 35 mg and contaminant concentration of 40 mg/L. This low percentage of removal is due to the fact that the cellulose surface is anionic in nature thanks to the presence of OH⁻ groups⁽²⁹⁾. This behavior on the part of the raw biomass and cellulose evidences the need to treat the biomaterials in order to increase the adsorption sites of anionic contaminants. When using MWC, a significant increase in tartrazine's removal efficiency was evidenced, achieving removal percentages >95 % in all cases, with positive influence of the initial concentration of tartrazine, which would favor diffusive phenomena and mass transfer from the solution to the free surface of the adsorbent⁽¹⁹⁾. Nevertheless, the effect of increasing adsorbent dosage was negative, as it causes a split in the concentration gradient between the solute concentration in solution and on the adsorbent surface⁽³⁰⁾.

The above would cause a decrease in the adsorption capacity due to competition of solute ions for the limited available binding sites, electrostatic interactions, overlapping or aggregation of adsorption sites, low surface area, interference between binding sites and lower ion

contact at higher adsorbent densities⁽³¹⁾. Similar results similar have been previously reported, showing the adsorption capacity reduction from 691.4 mg/g to 295.9 mg/g when evaluating different initial concentrations (300, 500 and 700 mg/L) and increasing the adsorbent mass from 0.2 to 1.0 g⁽³²⁾. Thus can be explained by agglomeration of particles at high doses of adsorbent, decreasing at same time specific surface area and the adsorption sites⁽³³⁾. Further, major adsorbent doses may increase the available adsorption sites, which could results in a lower saturation and a adsorption capacity⁽³⁴⁾.

3.3. Statistical analysis

From the results obtained, the F-factor values shown in Table 2 were determined for the percentage eliminations of tartrazine; the data reported for WR were not considered, due to their negative values. A confidence level for the P-Value of 95% was established. Therefore variables with a P-Value of less than 0.05 are considered significant.⁽¹¹⁾ It was found that the adsorption of the dye on WC showed statistical significance for the adsorbent dose (A), the initial concentration of tartrazine (B), and their interactions AB and BB⁽³⁵⁾.

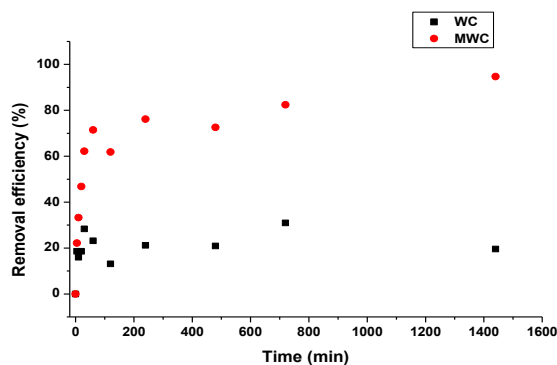
Table 2. ANOVA for the removal efficiency of tartrazine on bioadsorbents prepared from wheat residues.

Source	Bioadsorbent					
	WC			MWC		
	Sum of squares	F-Ratio	P-value	Sum of squares	F-Ratio	P-value
A: Adsorbent dosage	197.021	94.14	0.0023	0.0216	0.08	0.7991
B: Initial concentration	450.202	215.13	0.0007	2.7744	9.92	0.0513
AA	1.4650	0.70	0.4642	1.9339	6.92	0.0783
AB	93.9365	44.89	0.0068	2.3870	8.54	0.0614
BB	76.0371	36.33	0.0092	0.3814	1.36	0.3272
Total error	6.2782			0.8387		
Total (corrected)	824.94			8.3369		

Source: own elaboration

3.4. Effect of time

The effect of contact time at pH 4, initial concentration of 100 mg/L and 15 mg adsorbent dose was evaluated, showing the effect of time on the removal efficiency of tartrazine (Figure 3). It is observed that the equilibrium adsorption of the dye on WC occurred around 200 min, achieving a maximum adsorption efficiency of 30.94 % at 720 min. When using MWC, the adsorption rate was slow, reaching 76 % removal of tartrazine at 240 min and equilibrium at 720 min.

**Figure 3.** Effect of contact time. Source: own elaboration

From the adsorption behavior of tartrazine on the bioadsorbents synthesized from residual wheat husk, adsorption-desorption phenomena during the process are evident. MWC presented an

adsorption capacity at equilibrium of 13.25 mg/g while WC presented an adsorption capacity at equilibrium of 1.49 mg/g. Considering the trend followed by the adsorption kinetics, it can be said that adsorption occurred in two stages: first slow step which was dominated by diffusion from the solution to the adsorbent surface, followed by the second faster phase until reaching equilibrium dominated by mass transfer and electrostatic interactions between the active centers and the dye ⁽³⁰⁾. Equilibration time has been reported between 3 and 4 hours when using defatted soybeans and bottom ash as adsorbent ⁽¹³⁾; an equilibration time of 600 min was obtained when using bioadsorbents prepared from moringa seeds, achieving a removal efficiency of 99%, with adsorption capacities ranging from 3.3 to 3.9 mg/g ⁽¹¹⁾, which were much lower than those presented in the present study for MWC.

3.5. Adsorption isotherms

From the parameters in Table 3, it can be said that the Freundlich model described the adsorption equilibrium of tartrazine on WC and MWC. This indicates that the limiting step controlling the process is the chemical adsorption that occurs in multilayers, with different adsorption energies and a non-uniform heat distribution; this is due to the diversity of the active centers of the two adsorbents ⁽³⁶⁾.

Table 3. Fitting parameters to adsorption isotherm models

Model	Parameters	WC	MWC
Langmuir	q_{\max} (mg/g)	83.1002	752.1868
	b (L/mg)	6.0167E-04	0.0030
	R^2	0.7009	0.7915
	SS	0.0059	0.0321
Freundlich	K_F	0.0474	2.2086
	n	0.9994	0.9999
	R^2	0.9501	0.9910
	SS	0.4544	1.4986

Source: own elaboration

Where: q_{\max} (mg g⁻¹) is the maximum adsorption capacity, b (L mg⁻¹) is the Langmuir's constant related with heat of adsorption, k_F (mg g⁻¹ (L mg⁻¹)^{1/n}) and n are the Freundlich's rate constants referred to the adsorption capacity and adsorption intensity, respectively.

It can be said that active sorption sites are initially occupied by strong bonds, and this strength decreases as they are occupied by ions ⁽³⁶⁾. The k_F is higher when MWC is used as adsorbent, which is evidence that the selectivity of the active centers of that adsorbent for tartrazine is higher than those of WC. The values of Freundlich's constant n are close to 1. Then it is assumed that the chemical bonds formed between the adsorbents and the dye are strong, which could be due to the diversity of the active centers of the biomaterials ⁽³⁷⁾.

Parameters From the analysis of the Langmuir model, the parameter "b" is higher when using MWC; this indicates that MWC presented higher affinity for the pollutant, the values of b ranged between 0 and 1, which indicates favorability of the process; as well as a higher adsorption capacity according to the q_{\max} ⁽³⁸⁾. Different results have been previously reported for Langmuir's q_{\max} parameter, obtaining values of

20.83 mg/g with activated carbon from mandioca peels ⁽³⁴⁾, 24.57 and 21.59 mg/g with activated carbon from nutshells modified with phosphoric acid and potassium hydroxide, respectively ⁽³⁹⁾, 617.8 mg/g on chitosan/polyaniline compound ⁽¹⁹⁾, 59.79 mg/g with iron oxide nanoparticles ⁽⁸⁾, 180 mg/g with methyltrioctylammonium chloride-modified cellulose nanosponges ⁽¹⁶⁾ and 40.79 mg/g with hexadecyltrimethylammonium bromide modified bentonite ⁽⁹⁾. It is observed that the results obtained in the present study when using WC are in the range of 20-617 mg/g reported in the literature, with the q_{\max} of MWC being well above these values. This is due to the large surface area of this kind of adsorbent, especially after chemical and/or thermal modification.

4. Conclusions

The present study concluded that: (1) The prepared adsorbents present a diverse structure, with multiple absorbance bands of functional groups such as OH, carboxyl, amino and hydrocarbon compounds; band deformation was evidenced after adsorption, which is attributed to the presence of the dye in the bioadsorbent. (2) Wheat residues were found to require quaternization for use in tartrazine removal. (3)

Increasing the adsorbent dose and initial concentration positively affects the removal efficiency, achieving 97.65 % removal with MWC. (4) Adsorption kinetics showed that equilibrium was reached at 480 min when MWC and WC were used. (5) Adsorption isotherms on MWC and WC were fitted by the Freundlich model, showing that the removal occurs in multilayers due to chemical interactions. (6) CTAC-modified wheat cellulose is a good adsorbent of tartrazine in aqueous solution.

5. Acknowledgments and funding statement

The authors would like to acknowledge the Universidad de Cartagena for providing the materials, equipment, and laboratory facilities required to conclude this research project successfully.

6. References

- (1) Rovina K, Siddiquee S, Shaarani SM. A Review of Extraction and Analytical Methods for the Determination of Tartrazine (E 102) in Foodstuffs. *Crit Rev Anal Chem.* 2017;47(4):30-9-324. <https://doi.org/10.1080/10408347.2017.1287558>
- (2) Gičević A, Hindija L, Karačić A. Toxicity of azo dyes in pharmaceutical industry. In: *IFMBE Proceedings.* 2020; 73:581-7. https://doi.org/10.1007/978-3-030-17971-7_88
- (3) Alcantara-Cobos A, Gutiérrez-Segura E, Solache-Ríos M, Amaya-Chávez A, Solís-Casados DA. Tartrazine removal by ZnO nanoparticles and a zeolite-ZnO nanoparticles composite and the phytotoxicity of ZnO nanoparticles. *Microporous Mesoporous Mater.* 2020;302:110212. <https://doi.org/10.1016/j.micromeso.2020.110212>
- (4) Petrie B, Barden R, Kasprzyk-Hordern B. A review on emerging contaminants in wastewaters and the environment: Current knowledge, understudied areas and recommendations for future monitoring. *Water Res.* 2015;72:3-27. <https://doi.org/10.1016/J.WATRES.2014.08.053>
- (5) Afroze S, Sen TK. A review on heavy metal ions and dye adsorption from water by agricultural solid waste adsorbents. *Water, Air Soil Pollut.* 2018;229(7):225. <https://doi.org/10.1007/s11270-018-3869-z>
- (6) Yagub MT, Sen TK, Afroze S, Ang HM. Dye and its removal from aqueous solution by adsorption: A review. *Adv Colloid Interface Sci.* 2014;209:172-84. <https://doi.org/10.1016/j.cis.2014.04.002>
- (7) Tan CHC, Sabar S, Hussin MH. Development of immobilized microcrystalline cellulose as an effective adsorbent for methylene blue dye removal. *South African J Chem Eng.* 2018;26:11-24. <https://doi.org/10.1016/j.sajce.2018.08.001>
- (8) De Lima Barizão AC, Silva MF, Andrade M, Brito FC, Gomes RG, Bergamasco R. Green synthesis of iron oxide nanoparticles for tartrazine and bordeaux red dye removal. *J Environ Chem Eng.* 2020;8(1):103618. <https://doi.org/10.1016/j.jece.2019.103618>
- (9) Otavo-Loaiza RA, Sanabria-González

- NR, Giraldo-Gómez GI. Tartrazine Removal from Aqueous Solution by HDTMA-Br-Modified Colombian Bentonite. *Sci World J.* 2019;2019: 11. <https://doi.org/10.1155/2019/2042563>
- (10) da Rocha HD, Reis ES, Ratkovski GP, da Silva RJ, Gorza FDS, Pedro GC, et al. Use of PMMA/(rice husk ash)/polypyrrole membranes for the removal of dyes and heavy metal ions. *J Taiwan Inst Chem Eng.* 2020;110:8–20. <https://doi.org/10.1016/j.jtice.2020.03.003>
- (11) Reck IM, Paixão RM, Bergamasco R, Vieira MF, Vieira AMS. Removal of tartrazine from aqueous solutions using adsorbents based on activated carbon and *Moringa oleifera* seeds. *J Clean Prod.* 2018;171:85–97. <https://doi.org/10.1016/j.jclepro.2017.09.237>
- (12) Gautam RK, Gautam PK, Banerjee S, Rawat V, Soni S, Sharma SK, et al. Removal of tartrazine by activated carbon biosorbents of *Lantana camara*: Kinetics, equilibrium modeling and spectroscopic analysis. *J Environ Chem Eng.* 2015;3(1):79–88. <https://doi.org/10.1016/j.jece.2014.11.026>
- (13) Mittal A, Kurup L, Mittal J. Freundlich and Langmuir adsorption isotherms and kinetics for the removal of Tartrazine from aqueous solutions using hen feathers. *J Hazard Mater.* 2007;146(1–2):243–8. <https://doi.org/10.1016/j.jhazmat.2006.12.012>
- (14) Han Y, Cao X, Ouyang X, Sohi SP, Chen J. Adsorption kinetics of magnetic biochar derived from peanut hull on removal of Cr (VI) from aqueous solution: Effects of production conditions and particle size. *Chemosphere.* 2016;145:336–41. <https://doi.org/10.1016/j.chemosphere.2015.11.050>
- (15) Xu J, Krietemeyer EF, Boddu VM, Liu SX, Liu WC. Production and characterization of cellulose nanofibril (CNF) from agricultural waste corn stover. *Carbohydr Polym.* 2018;192:202–7. <https://doi.org/10.1016/j.carbpol.2018.03.017>
- (16) Shiralipour R, Larki A. Pre-concentration and determination of tartrazine dye from aqueous solutions using modified cellulose nanosponges. *Ecotoxicol Environ Saf.* 2017;135:123–9. <https://doi.org/10.1016/j.ecoenv.2016.09.038>
- (17) Litefti K, Freire MS, Stitou M, González-Álvarez J. Adsorption of an anionic dye (Congo red) from aqueous solutions by pine bark. *Sci Rep.* 2019;9(1):1–11. <https://doi.org/10.1038/s41598-019-53046-z>
- (18) Mahmoud ME, Abdelfattah AM, Tharwat RM, Nabil GM. Adsorption of negatively charged food tartrazine and sunset yellow dyes onto positively charged triethylenetetramine biochar: Optimization, kinetics and thermodynamic study. *J Mol Liq.* 2020;318:114297. <https://doi.org/10.1016/j.molliq.2020.114297>
- (19) Sahnoun S, Boutahala M. Adsorption removal of tartrazine by chitosan/polyaniline composite: Kinetics and equilibrium studies. *Int J Biol*

- Macromol. 2018;114:1345–53.
<https://doi.org/10.1016/j.ijbiomac.2018.02.146>
- (20) Jiang Z, Hu D. Molecular mechanism of anionic dyes adsorption on cationized rice husk cellulose from agricultural wastes. *J Mol Liq.* 2019;276:105–14.
<https://doi.org/10.1016/j.molliq.2018.11.153>
- (21) Fan C, Zhang Y. Adsorption isotherms, kinetics and thermodynamics of nitrate and phosphate in binary systems on a novel adsorbent derived from corn stalks. *J Geochemical Explor.* 2018;188:95–100.
<https://doi.org/10.1016/j.gexplo.2018.01.020>
- (22) Al-Lagtah NMA, Al-Muhtaseb AH, Ahmad MNM, Salameh Y. Chemical and physical characteristics of optimal synthesised activated carbons from grass-derived sulfonated lignin versus commercial activated carbons. *Microporous Mesoporous Mater.* 2016;225:504–14.
<https://doi.org/10.1016/j.micromeso.2016.01.043>
- (23) Rinaldi R, Yasdi Y, Hutagalung WLC. Removal of Ni (II) and Cu (II) ions from aqueous solution using rambutan fruit peels (*Nephelium lappaceum* L.) as adsorbent. In: *AIP Conf Proc* 2026; 2018:020098.
<https://doi.org/10.1063/1.5065058>
- (24) Hospodarova V, Singovszka E, Stevulova N. Characterization of Cellulosic Fibers by FTIR Spectroscopy for Their Further Implementation to Building Materials. *Am J Anal Chem.* 2018;9(6):303–10.
<https://doi.org/10.4236/ajac.2018.96023>
- (25) Johari K, Saman N, Song ST, Chin CS, Kong H, Mat H. Adsorption enhancement of elemental mercury by various surface modified coconut husk as eco-friendly low-cost adsorbents. *Int Biodeterior Biodegrad.* 2016;109:45–52.
<https://doi.org/10.1016/j.ibiod.2016.01.004>
- (26) Afshin S, Rashtbari Y, Shirmardi M, Vosoughi M, Hamzehzadeh A. Adsorption of basic violet 16 dye from aqueous solution onto mucilaginous seeds of *Salvia sclarea*: Kinetics and isotherms studies. *Desalin Water Treat.* 2019;161:365–75.
<https://doi.org/10.5004/dwt.2019.24265>
- (27) Saha N, Saba A, Reza MT. Effect of hydrothermal carbonization temperature on pH, dissociation constants, and acidic functional groups on hydrochar from cellulose and wood. *J Anal Appl Pyrolysis.* 2019;137:138–45.
<https://doi.org/10.1016/j.jaap.2018.11.018>
- (28) Hu Q, Chen N, Feng C, Hu W, Liu H. Kinetic and isotherm studies of nitrate adsorption on granular Fe-Zr-chitosan complex and electrochemical reduction of nitrate from the spent regenerant solution. *RSC Adv.* 2016;6:61944–54.
<https://doi.org/10.1039/c6ra04556a>
- (29) Silva FC, Lima LCB, Bezerra RDS, Osajima JA, Filho ECS. Chapter 5: Use of Cellulosic Materials as Dye Adsorbents — A Prospective Study. In: *Cellulose - Fundamental Aspects and Current Trends.* 2015. p. 115–32.
- (30) Dawood S, Sen TK, Phan C. Synthesis and characterisation of novel-activated carbon

- from waste biomass pine cone and its application in the removal of congo red dye from aqueous solution by adsorption. *Water Air Soil Pollut.* 2014;225:1818. <https://doi.org/10.1007/s11270-013-1818-4>
- (31) Mushtaq M, Nawaz H, Iqbal M, Noreen S. *Eriobotrya japonica* seed biocomposite efficiency for copper adsorption: Isotherms, kinetics, thermodynamic and desorption studies. *J Environ Manage.* 2016;176:21–33. <https://doi.org/10.1016/j.jenvman.2016.03.013>
- (32) Magdy YH, Altaher H. Kinetic analysis of the adsorption of dyes from high strength wastewater on cement kiln dust. *J Environ Chem Eng.* 2018;6(1):834–41. <https://doi.org/10.1016/j.jece.2018.01.009>
- (33) Kırbıyık Ç, Pütün AE, Pütün E. Equilibrium, kinetic, and thermodynamic studies of the adsorption of Fe(III) metal ions and 2,4-dichlorophenoxyacetic acid onto biomass-based activated carbon by ZnCl₂ activation. *Surfaces and Interfaces.* 2017;8:182–92. <https://doi.org/10.1016/j.surfin.2017.03.011>
- (34) Chukwuemeka-Okorie HO, Ekuma FK, Akpomie KG, Nnaji JC, Okereafor AG. Adsorption of tartrazine and sunset yellow anionic dyes onto activated carbon derived from cassava sieve biomass. *Appl Water Sci.* 2021;11(2):27. <https://doi.org/10.1007/s13201-021-01357-w>
- (35) Banerjee S, Chattopadhyaya MC. Adsorption characteristics for the removal of a toxic dye, tartrazine from aqueous solutions by a low cost agricultural by-product. *Arab J Chem.* 2017;10:S1629–38. <https://doi.org/10.1016/j.arabjc.2013.06.005>
- (36) Al-Ghouti MA, Da'ana DA. Guidelines for the use and interpretation of adsorption isotherm models: A review. *J Hazard Mater.* 2020;393:122383. <https://doi.org/10.1016/j.jhazmat.2020.12.2383>
- (37) Shen Z, Zhang Y, McMillan O, Jin F, Al-Tabbaa A. Characteristics and mechanisms of nickel adsorption on biochars produced from wheat straw pellets and rice husk. *Environ Sci Pollut Res.* 2017;24(14):12809–19. <https://doi.org/10.1007/s11356-017-8847-2>
- (38) Zhang Y, Song X, Xu Y, Shen H, Kong X, Xu H. Utilization of wheat bran for producing activated carbon with high specific surface area via NaOH activation using industrial furnace. *J Clean Prod.* 2019;210:366–75. <https://doi.org/10.1016/j.jclepro.2018.11.041>
- (39) Brice DNC, Manga NH, Arnold BS, Daouda K, Victoire AA, Giresse NNA, et al. Adsorption of Tartrazine onto Activated Carbon Based Cola Nuts Shells: Equilibrium, Kinetics, and Thermodynamics Studies. *Open J Inorg Chem.* 2021;11(1):1–19. <https://doi.org/10.4236/ojic.2021.111001>