



Colombia Forestal

ISSN: 0120-0739

ISSN: 2256-201X

Proyecto Curricular de Ingeniería Forestal, Facultad
del Medio Ambiente y Recursos Naturales, Universidad
Distrital Francisco José de Caldas.

De Lima, Israel Luiz; Rosada de Oliveira, Ivanka; Gurgel Vicentin,
Patrícia; Ranzini, Maurício; Nivaldo Garcia, José; Longui, Eduardo Luiz
Wood Properties of 38-year-old *Cariniana legalis* (Mart.) Kuntze Based on Planting Spacing
Colombia Forestal, vol. 25, no. 2, 2022, July-December, pp. 5-16
Proyecto Curricular de Ingeniería Forestal, Facultad del Medio Ambiente
y Recursos Naturales, Universidad Distrital Francisco José de Caldas.

DOI: <https://doi.org/10.14483/2256201X.19037>

Available in: <https://www.redalyc.org/articulo.oa?id=423972115001>

- How to cite
- Complete issue
- More information about this article
- Journal's webpage in redalyc.org

redalyc.org

Scientific Information System Redalyc
Network of Scientific Journals from Latin America and the Caribbean, Spain and
Portugal

Project academic non-profit, developed under the open access initiative



UNIVERSIDAD DISTRITAL
FRANCISCO JOSÉ DE CALDAS



Wood Properties of 38-year-old *Cariniana legalis* (Mart.) Kuntze Based on Planting Spacing

Propiedades de la madera de *Cariniana legalis* (Mart.) Kuntze de 38 años basadas en el espaciamiento de la plantación

Israel Luiz De Lima^{1*} , Ivanka Rosada de Oliveira² , Patrícia Gurgel Vicentin¹ ,
Maurício Ranzini¹ , José Nivaldo García² , Eduardo Luiz Longui¹

De Lima, I. L., Rosada de Oliveira, I., Gurgel-Vicentin, P., Ranzini, M., Nivaldo-García, J. & Longui, E. L. (2022). Wood properties of 38-year-old *Cariniana legalis* (Mart.) Kuntze based on planting spacement. *Colombia Forestal*, 25(2), 5-16.

Recepción: 3 de febrero 2022

Aprobación: 3 de mayo 2022

Abstract

This study aimed to analyze the properties of 38-year-old *Cariniana legalis* wood from trees planted with three spacings between trees: 3 × 2.5, 3 × 2, and 3 × 1.5 m. Five trees were collected from each tree spacing. Discs were collected from the trunk base of each tree and at 2.5 and 5.0 m. The vessel diameter was significantly wider for a spacing of 3 × 2.5 m compared to that of 3 × 1.5 m. Basic density, apparent density, volumetric shrinkage, and natural moisture content were influenced by longitudinal position. However, fiber length and fiber wall thickness showed no significant differences. Basic density and natural moisture content were inversely proportional. Our study shows that the anatomical features of *C. legalis* wood were more sensitive to variations in tree spacing than its physical properties.

Keywords: axial variation, tree density, moisture content, wood anatomy, wood density.

Resumen

El objetivo de este estudio fue analizar las propiedades de la madera árboles de *Cariniana legalis* de 38 años plantados con tres espaciamientos: 3 × 2.5, 3 × 2 y 3 × 1.5 m. Se cortaron cinco árboles por cada espaciamiento. Se recolectaron discos de la base del tronco de cada árbol y a 2.5 y 5.0 m. El diámetro de los vasos fue significativamente más ancho en el espaciamiento de 3 × 2.5 m en contraste con el de 3 × 1.5 m. La densidad básica, la densidad aparente, la contracción volumétrica y el contenido de humedad natural fueron influenciados por la posición longitudinal. Sin embargo, la longitud de la fibra y el grosor de la pared de la fibra no presentaron diferencias significativas. La densidad básica y el contenido de humedad natural fueron inversamente proporcionales. Nuestro estudio muestra que las características anatómicas de la madera de *C. legalis* fueron más sensibles a la variación del espaciamiento entre árboles que sus propiedades físicas.

Palabras clave: variación axial, densidad de árboles, contenido de humedad, anatomía de la madera, densidad de la madera.

¹ Instituto de Pesquisas Ambientais. São Paulo, Brasil.

² Escola Superior de Agricultura Luiz de Queiroz, Universidade de São Paulo. São Paulo, Brasil.

* Corresponding author: israellima@sp.gov.br

INTRODUCTION

Over the last few years, an increase in the consumption and valuation of wood from native tropical species with timber potential has been observed (FAO, 2012). Among the promising timber species for commercial plantations in Brazil, *Cariniana legalis* (Mart.) Kuntze (Lecythidaceae) stands out. It can be used in pure plantations, in consortia, and in degraded areas (Carvalho, 2003). *Cariniana legalis* trees occur naturally in all regions of Brazil except the northern states. It is considered to be one of the largest trees in the Brazilian flora, and it can reach 50 m in height and 100 cm in diameter (Carvalho, 2003). Its growth varies from moderate to rapid, and it can produce up to 17 m³. ha⁻¹ year⁻¹ (Oliveira et al., 2018).

Silvicultural treatments play an important role in wood formation. Tree spacing is one of the most important factors that may influence tree growth and quality, as well as the final use of wood (Zahabu et al., 2015; Soranso et al. 2016; Roque & Ledezma, 2003). The choice of ideal spacing for higher production and better wood quality is one of the major aspects to be defined in a forest plantation. Most studies on tree spacing are focused on growth characteristics (e.g., height, diameter at breast height or DBH, volume, and aboveground biomass) (Fang et al., 1999; Larocque, 1999). However, little is known about its impact on wood properties (e.g., physical and anatomical properties) (Lasserre et al., 2009).

In studies on wood properties, wood density is one of the most important physical properties due to its effect on quality. Wood density is influenced by several factors, especially cellular dimension and moisture content (Sulaiman et al., 2016). Among the cellular elements, vessels play a fundamental role in plants. The size and frequency of vessels play a key role in the efficiency of water conduction (Zimmermann, 1983), transpiration rates, carbon fixation, and tree growth (Poorter et al., 2008). Vessel diameter can directly influence wood density. Studies have shown that larger vessel

diameters result in lower wood densities (Preston et al., 2006; Zanne et al., 2010). However, other authors have found the opposite to be true (Martínez-Cabrera et al., 2009; Poorter et al., 2010). Understanding the relationship between wood density and vessel anatomy is important in order to assess and integrate environmental and biotic influences on tree development (Zanne et al., 2010). The moisture content of wood influences the timber market, so it is essential to know and control it to obtain better products and reduce costs in the industrial process (Donato et al., 2015). Another property to consider is volumetric shrinkage, an indicator of wood quality in the timber industry. However, there is little information about the physical properties of the native wood species that are commercially exploited in Brazil and the impact of silvicultural treatments on wood physical properties (Silveira et al., 2013). Yet, such understanding is the basis for defining the forest management strategy to be adopted, as well as the best way to conduct it.

Thereupon, this paper aimed to evaluate the physical properties (basic density, D_b ; apparent density, ρ_{12} ; volumetric shrinkage, ϵ_v ; natural moisture content, MC_N ; and anatomical characteristics such as fiber length or FL, fiber wall thickness or FWT, vessel diameter or VD, and vessel frequency or VF) of wood along the stem of 38-year-old *Cariniana legalis* planted with three different spacings: 3 × 2.5, 3 × 2, and 3 × 1.5 m. The correlations between wood physical properties and anatomical characteristics were also evaluated.

MATERIALS AND METHODS

Study site

The study was carried out at the Luiz Antônio Experimental Station of the São Paulo Forestry Institute, which is located in the city of Luiz Antônio, São Paulo State, Brazil (21°40' S, 47°49' W) at 550

m above the sea level. The soils are characterized as Purple Latosol (Sebbenn *et al.*, 2009). The climate classification according Köppen is Aw, with an average annual temperature of 21.7 °C, a maximum of 28.2 °C, and a minimum of 15.2 °C. The average annual precipitation is 1516 mm with a monthly minimum of 26.6 mm and a maximum of 273.6 mm (CEPAGRI, 2016).

Experimental design

The experimental design consisted of randomized blocks, which were established in 1975, with three treatments (spacings) and five blocks amounting to 15 plots in a total area of 5568 m². Each plot was established in an area of 18 x 18 m (324 m²) with two buffer rows. *C. legalis* was planted with three different spacings: 3 x 1.5 m (2222 trees.ha⁻¹), 3 x 2 m (1666 trees.ha⁻¹), and 3x 2.5 m (1333 trees.ha⁻¹). At 38 years of age, five trees of *C. legalis* per treatment were harvested according to the DBH class of each treatment, for a total of 15 trees (Table 1).

Table 1. DBH and total mean height of 38-year-old *Cariniana legalis* according to spacing

Spacing (m)	DBH (cm)	Height (m)
3 x 1.5	17.84	20.78
3 x 2.0	18.52	21.46
3 x 2.5	21.94	21.50

For each of the 15 trees selected, discs (70 mm thickness) were taken from the trunk at heights of 2.5 and 5 m. Sampling was performed up to 5 m in height in order to assess the part considered to be most important in terms of industrial sawn wood use. The discs obtained were divided into four wedges, two for the study of physical properties and two for assessing the anatomical properties.

Physical properties

Measurements of basic density (D_b), apparent density (ρ_{12}), and volumetric shrinkage (ϵ_v) were

conducted in 2 x 2 x 3 cm specimens. It should be noted that 45 specimens were evaluated for each physical property. Basic density (D_b) was determined by means of the hydrostatic balance method according to NBR 11941 (ABNT, 2003). To determine the apparent density (ρ_{12}), the specimens were dried for a period of approximately 2 months in order to obtain their air-dry mass (12%) and volume. Specific gravity was determined according to NBR 7190 (ABNT, 1997).

Volumetric shrinkage (ϵ_v) was determined according to NBR 7190 (ABNT, 1997). In order to determine the natural moisture content of the trees (MC_N), one wedge was weighed soon after felling and oven-dried at 103 ± 2 °C until a constant weight was obtained. Equation 1 was used to calculate the MC_N .

$$MC_N = \left(\frac{W_w - W_d}{W_w} \right) 100 \quad 1$$

Where MC_N is the natural moisture content (%), W_w is the weight of the wet wood mass (g), and W_d is the weight of the dry wood mass (g).

Anatomical properties

From the other wedges sampled, blocks of 2 x 2 x 2 (cm) were cut to determine the fiber length (FL), the fiber wall thickness (FWT), the vessel diameter (VD), and the vessel frequency (VF). To obtain histological sections, the blocks were softened in a solution of boiling water and glycerin (4:1) for 1 h. 20 μ m thick transverse sections were obtained with a Leitz 1208 sliding microtome. The sections were bleached with sodium hypochlorite (60%), washed in water, stained with 1% safranin (Johansen, 1940), and mounted temporarily on a solution of water and glycerin (1:1). The terminology used for anatomical analysis followed the recommendations of the IAWA Committee (1989). All measurements were performed under a trinocular optical microscope coupled with a video camera (Olympus model BX 50 with the Pro Express image analysis software, version 6.3). To measure each variable, at least 25 repetitions were made.

Statistical methods

To evaluate the effect of spacing and longitudinal variations in trees on physical and anatomical properties, the variance homogeneity was initially assessed by means of Hartley's test and a subsequent F variance analysis test, in accordance with the randomized blocks experimental design. Once the F test was conducted ($p > 0.05$), the means were compared using a Tukey test. The SAS statistical program (SAS, 1999) was used to this effect.

RESULTS

The mean values of wood basic density, apparent density, natural moisture content, and volumetric shrinkage were 0.51 g.cm^{-3} , 0.61 g.cm^{-3} , 79.26%, and 10.33%, respectively (Table 2). The mean values of fiber length, fiber wall thickness, diameter and vessel frequency were $1544 \text{ }\mu\text{m}$, $3.99 \text{ }\mu\text{m}$, $89.54 \text{ }\mu\text{m}$ and $17.45 \text{ n}^\circ\text{mm}^{-2}$, respectively (Table 2). No significant interaction was noted between tree spacings and longitudinal position (Table 2), which demonstrates no dependency between these two factors.

Planting spacing had no significant effect on any physical properties (Table 2 and Figures 1a, 1b,

1c, and 1d). As for the anatomical properties, the vessel diameter was significantly higher with a $3 \times 2.5 \text{ m}$ spacing than with $3 \times 1.5 \text{ m}$ (Table 2 and Figure 2a). However, the vessel frequency with a $3 \times 2 \text{ m}$ spacing was significantly higher than with 2×1.5 and $3 \times 2.5 \text{ m}$ (Table 3 and Figure 2b). Regarding the fiber length and the fiber wall thickness, no significant differences were observed among the three spacings (Table 2 and Figures 2c and 2d).

Basic density, apparent density, natural moisture content, and volumetric shrinkage differed significantly with respect to the longitudinal position (Table 3 and Figures 1a, 1b, 1c and 1d). Vessel diameter and frequency differed significantly, but fiber length and fiber wall thickness did not differ with respect to tree height (Table 3 and Figure 2).

The basic density of *C. legalis* wood decreased significantly with tree height, with values of 0.55 , 0.51 , and 0.46 g.cm^{-3} at the base and at 2.5 and 5 m, respectively (Figure 1a). This pattern also occurred for apparent density, with values of 0.66 , 0.62 , and 0.55 g.cm^{-3} at the base and at 2.5 and 5 m, respectively (Figure 2b). The opposite pattern was observed for the natural moisture content, with decreasing values from 5 m (85.1%) to 2.5 m (79.3%) to the trunk base (73.3%) (Figure 1c). Volumetric shrinkage was significantly lower at 5 m and at 2.5 m than that at the base (Figure 1d).

Table 2. Basic density (D_b), apparent density (ρ_{12}), natural moisture content (MC_N), volumetric shrinkage (ϵ_v), fiber length (FL), fiber wall thickness (FWT), vessel diameter (VD), and vessel frequency (VF) of 38-year-old *Cariniana legalis*

Cause of variation	LG	Mean squares							
		D_b (g.cm^{-3})	ρ_{12} (g.cm^{-3})	MC_N (%) ^N	ϵ_v (%)	FL (μm)	FWT (μm)	VD (μm)	VF ($\text{n}^\circ\text{mm}^{-2}$)
Block	4	0.0004	0.0026	48.41	5.11	16572	0.0466	520	1.08
Spacing (S)	2	0.0001 n.s.	0.0006 n.s.	30.00 n.s.	1.02 n.s.	6792 n.s.	0.0342 n.s.	673**	26.06**
Longitudinal position (LP)	2	0.0319**	0.0522**	521.55**	37.26**	55144 n.s.	0.3799 n.s.	2118**	18.35**
(S) x (LP)	4	0.0014 n.s.	0.0009 n.s.	43.67 n.s.	6.92 n.s.	3588 n.s.	0.091 n.s.	163 n.s.	1.79 n.s.
Residual	32	0.0019	0.0025	113.99	5.7	28887	0.1582	128	2.85
Average		0.51	0.61	79.26	10.33	1544	3.99	89.54	17.45
CV _e (%)		8.73	8.18	13.47	22.12	11	9.68	12.64	9.68

n.s.: not significant, * at a 5% significance level, ** at a 1% significance level, and CV_e: coefficient of variation

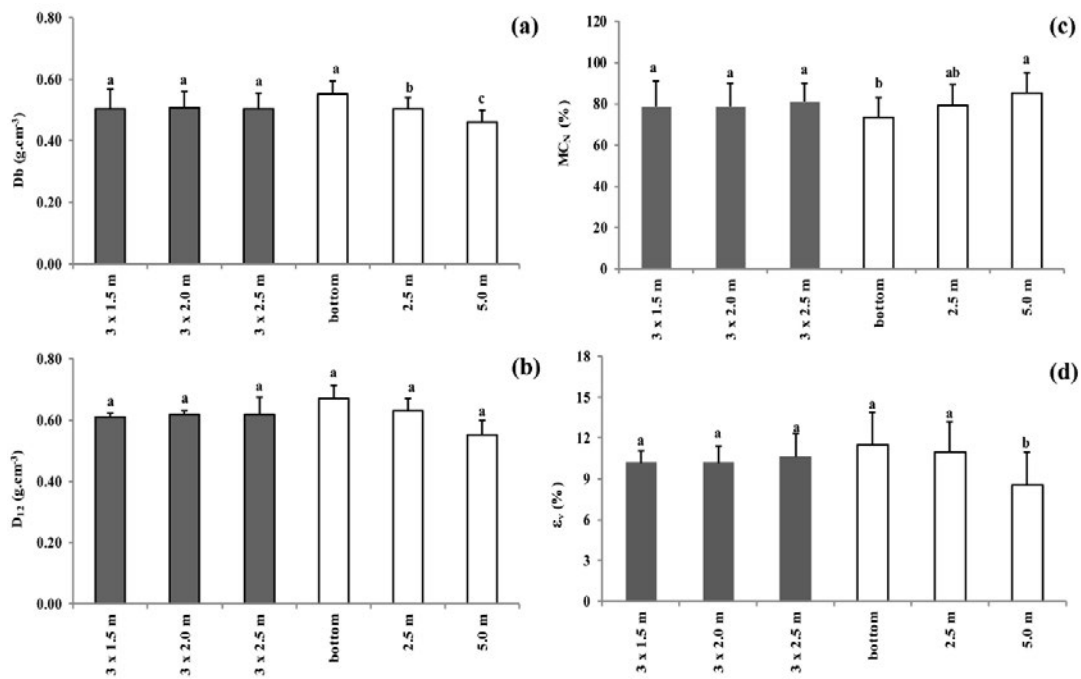


Figure 1. a) Basic density (D_b), b) apparent density (ρ_{12}), c) natural moisture content (MC_N), and d) volumetric shrinkage (ϵ_v) as a function of tree spacing and longitudinal variation of 38-year-old *Cariniana legalis*. *Average values followed by the same distinct letters in columns of the same color differ by Tukey's test ($p < 0.05$)

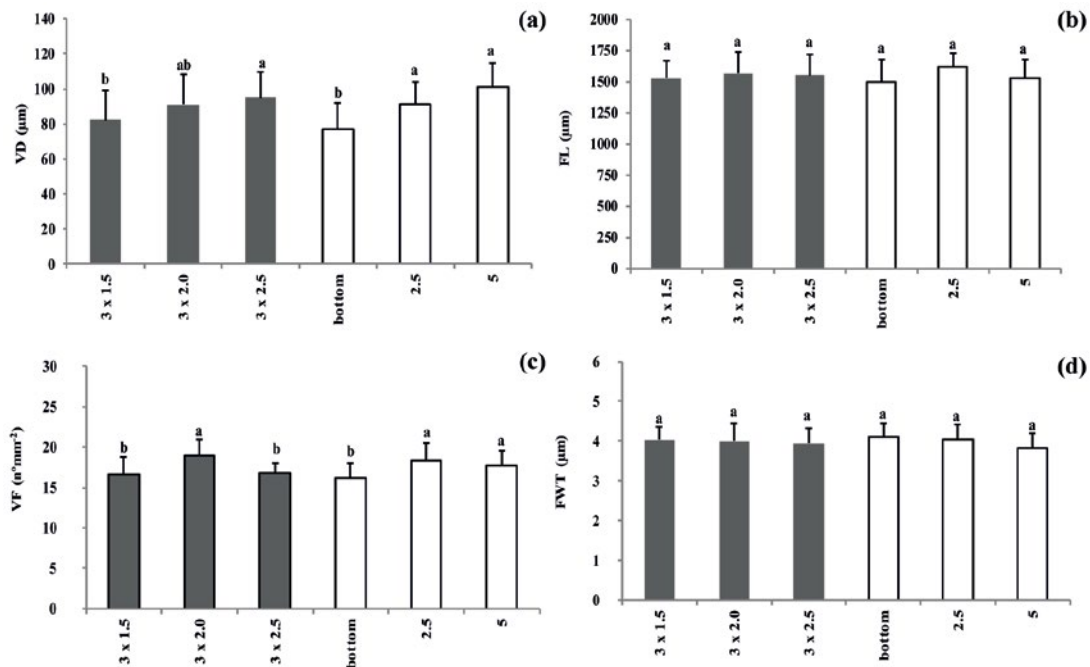


Figure 2. a) Vessel diameter (VD), b) vessel frequency (VF), c) fiber length (FL), and d) fiber wall thickness (FWT) as a function of tree spacing and longitudinal variation of 38-year-old *Cariniana legalis*. *Average values followed by the same distinct letters in columns of the same color differ by Tukey's test ($p < 0.05$)

Fiber length and fiber wall thickness did not vary significantly at 5 m (Figures 2c and 2d). Vessel diameter and vessel frequency at 2.5 and 5 m were significantly higher than at the base (Figures 2a and 2b).

Correlation between properties

To explain the possible dependencies among the analyzed variables, a study of their correlations was conducted (Table 3). However, significant correlations were only observed for basic density and natural moisture content (Table 3, Figure 3).

DISCUSSION

Influence of spacing on wood physical and anatomical properties

In our study, the basic and apparent densities of wood did not differ with tree spacings. Oliveira et al. (2018), while studying the apparent density of *C. legalis* in the same experiment with trees of the same age, found significant differences among tree spacings, with the higher values for spacings of 3 x 2 and 3 x 2.5 in comparison with those for

3 x 1.5 m. However, Oliveira et al. (2018) used twice as many trees for each spacing treatment as those used in our study, they sampled discs at five different tree heights, and they used another method of analysis: x-ray densitometry. This probably led to different results than ours.

Several studies on planting density which used a number of trees similar to that of our study reported that an increased wood density is correlated with a decreased tree spacing (Kang et al., 2004), whereas other works found no differences (Fujimoto & Koga, 2010). In a study with *Acacia mearnsii*, *Aleleia glazioviana*, *Mimosa scabrella*, and *Eucalyptus grandis*, Eloy et al. (2014) also found that different tree spacings did not change the wood basic density. Lima et al. (2009), while studying apparent and basic densities of 31-year-old *Tectona grandis* with the same tree spacings (3 x 1.5, 3 x 2, and 3 x 2.5 m), also found little or no differences. Several factors such as genetic material, site characteristics, and age can influence whether the spacing between trees will or will not have an impact on wood density. For some species, these factors have a more intense effect on wood formation, and this may not happen with other species (Soranso et al., 2016).

As for the volumetric shrinkage, no significant variation was observed among the tree spacings.

Table 3. Pearson correlation coefficients among basic density (D_b), apparent density (ρ_{12}), natural moisture content (MC_N), volumetric shrinkage (ϵ_v), fiber length (FL), fiber wall thickness (FWT), vessel diameter (VD), and vessel frequency (VF) for 38-year-old *Cariniana legalis*

	D_b (g.cm ⁻³)	ρ_{12} (g.cm ⁻³)	ϵ_v (%)	MC_N (%)	FL (μm)	FWT (μm)	VD (μm)	VF (n° mm ⁻²)
D_b (g.cm ⁻³)	1	0.35 n.s.	0.19 n.s.	-0.86 **	-0.3 n.s.	0.21 n.s.	0.40 n.s.	0.04 n.s.
ρ_{12} (g.cm ⁻³)	0.35 n.s.	1	0.58 n.s.	-0.25 n.s.	-0.07 n.s.	0.21 n.s.	-0.03 n.s.	0.11 n.s.
ϵ_v (%)	0.19 n.s.	0.58 n.s.	1	-0.13 n.s.	-0.48 n.s.	0.38 n.s.	0.11 n.s.	-0.12 n.s.
MC_N (%)	-0.86 **	-0.25 n.s.	-0.13 n.s.	1	0.06 n.s.	-0.24 n.s.	-0.38 n.s.	0.01 n.s.
FL (μm)	-0.3 n.s.	-0.07 n.s.	-0.48 n.s.	0.06 n.s.	1	-0.02 n.s.	-0.01 n.s.	0.21 n.s.
FWT (μm)	0.21 n.s.	0.21 n.s.	0.38 n.s.	-0.24 n.s.	-0.02 n.s.	1	-0.01 n.s.	0.19 n.s.
VD (μm)	0.40 n.s.	-0.03 n.s.	0.11 n.s.	-0.38 n.s.	0.01 n.s.	-0.01 n.s.	1	-0.10 n.s.
VF (n° mm ⁻²)	0.04 n.s.	0.11 n.s.	-0.12 n.s.	0.01 n.s.	0.21 n.s.	0.19 n.s.	-0.10 n.s.	1

n.s.: not significant, * significant at 5%, ** significant at 1%

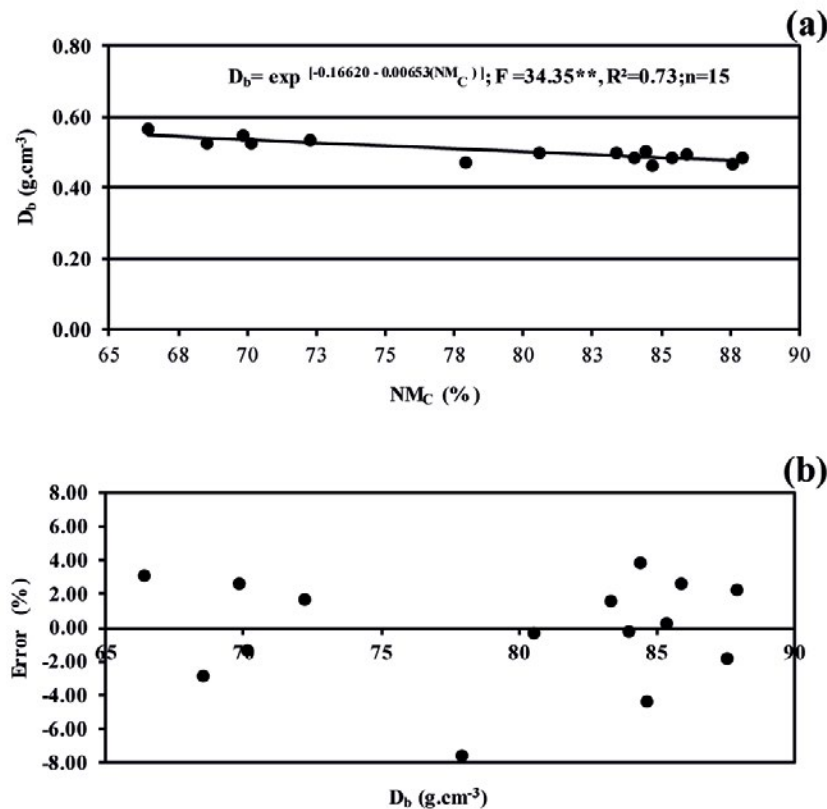


Figure 3. Correlation between a) natural moisture content (NM_C) and both basic density (D_b) and b) error dispersion of 38-year-old *Cariniana legalis*

The same pattern was found by Lima *et al.* (2009) in *Tectona grandis* with the same tree spacings (3 x 1.5, 3 x 2, and 3 x 2.5 m). Roque & Ledezma (2003), however, found that the increase in planting spacing decreased the volumetric shrinkage of 10-year-old *Tectona grandis* wood. However, we would like to emphasize that Roque & Ledezma (2003) used trees younger than those in our study. The natural moisture content was not influenced by tree spacing. Moreover, while evaluating the effect of thinning on the natural moisture content in a *Eucalyptus grandis* plantation, Lima *et al.* (2012) observed an increase in moisture as the thinning intensity increased. In our study, tree spacings likely had no effect on wood natural moisture content because the adopted spacings were not enough to alter the degree of competition in a way that could change the plants' liquid flow and absorption process. In some situations, little variation in wood properties with tree height may be

advantageous for the industrial sector if the aim is to get the most homogeneous products possible.

The largest vessel diameter was observed in the widest tree spacing (3 x 2.5 m), while the vessel frequency was higher in the intermediate spacing (3 x 2 m). Lima *et al.* (2011), while studying the influence of spacing in 31-year-old *Tectona grandis*, found a lower vessel frequency in the widest spacing (3 m x 2.5 m). In our study, the widest spacing (3 m x 2.5 m) produced a larger trunk, with larger vessel diameters in relation to the other spacings, probably because the trees in the widest spacing showed a higher growth in comparison with those in narrower spacings (Table 1). The size and frequency of the vessels vary according to the physiological demand of the plants. As plants grow, their capacity to carry water increases, along with mineral salts, which results from an increase in cell dimension (Sette Jr. *et al.*, 2012).

The low tree natural mortality, the absence of thinning, and the use of spacings with very close densities between them may have led to a similar availability of resources (e.g., water, nutrients, and light) among the trees, possibly justifying the non-significant difference between tree spacings for the physical properties and fiber dimensions of *C. legalis* wood. The use of thinning or wider spacings in forest plantations reduces the competition between trees by increasing the availability of water and nutrients, which consequently improves their growth and productivity. An increased productivity based on wider spacings may be beneficial if it does not negatively interfere with wood properties regarding their industrial use.

Influence of longitudinal position on physical and anatomical properties of wood

The longitudinal variation model found for the basic and specific densities of *C. legalis* wood was the same as that presented for numerous tree species (Yu *et al.*, 2014), in which wood density decreased up to a certain trunk height. While performing the same experiment, Oliveira *et al.* (2018) found a similar result: the apparent density of *C. legalis* decreased from the base up to 5 m, but, after this height, no significant variation was observed.

The natural moisture content value dropped from 5 m to the base, while the volumetric shrinkage showed an inverse pattern. At the tree base, both lower moisture content and higher volumetric shrinkage could be observed, whereas, at the height of 5 m, higher moisture content and lower volumetric shrinkage were reported. In *Eucalyptus saligna* trees, Lopes & Garcia (2002) found no significant variation in the stem with regard to the moisture content. Oliveira *et al.* (2005), while studying several *Eucalyptus* species, confirmed that the moisture content was higher at the trunk base, decreasing up to half the trunk and then increasing from the upper third. The trunk top values were similar to those at tree base. In general, the

proportion of living tissue and sapwood increases from the base to the top, resulting in an increase of wood moisture content at the tree top (Dibdiakova & Vadel, 2012).

The lowest vessel diameter and frequency were observed at the tree base (Figures 2a, 2b, 2c, and 2d). Similar results were found by Longui *et al.* (2017), who reported on 24-year-old *Handroanthus vellosi* trees. The vessel diameter was smaller at the base (91 μm), increasing significantly at 1 m (100 μm) and 2 m (106 μm) of stem height, and the vessel frequency was higher at 2 m (14 cells. mm^{-2}) than that at 1 m (12 cells. mm^{-2}). The authors also found an inverse relationship between hydraulic conductivity and mechanical resistance. The presence of narrower vessels at the stem base, acting as a bottleneck, is a pattern observed in several species, with the purpose of increasing water transport by pressure differences along the vessel elements, thus improving their hydraulic efficiency (Assad *et al.*, 2016) and/or meeting the mechanical demands concerning tree support (Sette Jr. *et al.*, 2012; Longui *et al.*, 2017). A decrease in vessel diameter tends to form denser wood, with greater mechanical resistance, since vessel lumens represent empty spaces that can weaken the wood in terms of its mechanical properties (Baas *et al.*, 2004). Another parameter to be considered is tree age, which does not necessarily coincide with wood age along trunk height. In adult trees, cambium located at trunk base will produce wood with a characteristic typical of the age, while recently formed cambium located at the tree top will produce juvenile wood (Zobel & Sprague, 1998). The variations in cellular dimensions found along the tree trunk may be related to the typical radial pattern, where shorter and narrower cells occur in parts with younger wood (Assad *et al.*, 2016).

In our study, *C. legalis* wood was found to have important variations along the stem, mainly with regard to the physical properties that have a direct correlation with water content and vessel diameter.

Correlation between physical and anatomical properties

According to the regression model, a correlation was identified between the increase in wood basic density and the decrease in natural moisture content (Figure 3). In a *Eucalyptus saligna* plantation, Lopes & Garcia (2002) also confirmed the viability of estimating the wood basic density by determining the natural moisture content. While studying coniferous trees, Dibdiakova & Vadi (2012) found that the proportion of living tissues and sapwood increased from the base to the tree top, thus resulting in an increase in wood moisture content. The same authors observed that moisture content and wood density were inversely proportional. Furthermore, while studying *Astronium graveolens*, Santos et al. (2011) found a good correlation between density and fiber wall thickness, which indicates that this correlation must benefit individual growth and cambium maturation, thus allowing for a balance between water conduction and mechanical resistance. The inverse correlation between the basic density and natural moisture content of the tree implies synchrony among wood properties.

CONCLUSIONS

Wood anatomical features were more sensitive to variations in tree spacing than wood physical properties. Therefore, only vessel diameter and frequency were not influenced by tree spacing. Longitudinal position showed a strong influence on physical properties and anatomical features, with significant variations along the trunk. Wood basic density and natural moisture content were inversely proportional, with an increase in natural moisture content as wood density decreased. Considering that the spacings used had little effect on the wood properties, it is recommended to use spacings larger than those used in this research if

significantly changing the wood properties of *C. legalis* is desired. New research combining forest management (e.g., thinning, planting density, fertilization) with wood quality along the tree stem could be carried out in native Brazilian species planted in order to make better use of the multiple products that these plantations can supply.

ACKNOWLEDGEMENTS

The authors would like to thank Dirceu de Souza for the fieldwork and Sônia Campião and Juraci Barbosa for their laboratory support (Instituto de Pesquisas Ambientais, IPA). Patrícia Gurgel Vicentin was supported by FUNDAP (Fundação do Desenvolvimento Administrativo), and Ivanka Rosada de Oliveira was supported by CAPES (Coordenação de Aperfeiçoamento de Pessoal de Nível Superior, Brazil).

CONFLICT OF INTEREST

The authors declare no conflict of interest.

AUTHOR CONTRIBUTIONS

I.L.L., I.R.O., P.G.V., M.R., J.N.G., E.L.L. collected the data. I.L.L. designed and led the manuscript. I.R.O. and P.G.V. conducted the field and laboratory research. I.L.L., M.R., and J.N.G. performed statistical analyses. I.L.L., M.R., J.N.G., E.L.L. wrote the manuscript. All authors evaluated the final version.

REFERENCES

Associação Brasileira de Normas Técnicas (ABNT) (1997). *NBR 7190. Projeto de Estruturas de Madeira*. ABNT.

- Associação Brasileira de Normas Técnicas (ABNT)** (2003). *NBR 14929. Determinação da umidade da madeira*. ABNT.
- Assad, A. A. V., Longui, E. L., Florsheim, S. M. B., Lima, I. L., Freitas, M. L. M., Zanatto, A. C. S., & Zanata, M.** (2016). Wood axial characterization of 32-year-old *Croton piptocalyx* Müll. Arg. Euphorbiaceae. *Revista do Instituto Florestal*, 28(1), 69-75. <http://dx.doi.org/10.4322/rif.2016.005>
- Baas, P., Ewers, F. W., Davis, S. D., & Wheeler, E. A.** (2004). Evolution of xylem physiology. In I. Poole & A. Hemsley (Eds.), *Evolution of plant physiology* (pp. 273-295). Elsevier Academic Press.
- Carvalho, P. E. R.** (2003). *Espécies arbóreas brasileiras*. Embrapa Informações Tecnológica.
- CEPAGRI** (2016). *Clima dos municípios paulistas*. Centro de Pesquisas Meteorológicas e Climáticas Aplicadas à Agricultura. <https://pt.scribd.com/doc/153363324/Clima-dos-Municipios-Paulistas-Cepagri>
- Dibdiakova J., & Vadla K.** (2012). Basic density and moisture content of coniferous branches and wood in Northern Norway. *EPJ Web of Conferences*, 33, 02005. <https://doi.org/10.1051/epjconf/20123302005>
- Donato, D. B., Castro, R. V. O., Carneiro, A. D. C. O., Carvalho, A. M. M. L., Vital, B. R., & Teixeira, R. U.** (2015). Moisture content determination of the wood Log. *Scientia Forestalis*, 43(107), 703-712. <https://www.ipef.br/publicacoes/scientia/nr107/cap22.pdf>
- Eloy, E., Caron, B. O., Silva, D. A. D., Schmidt, D., Trevisan, R., Behling, A. & Elli, E. F.** (2014). Influência do espaçamento nas características energéticas de espécies arbóreas em plantios de curta rotação. *Revista Árvore*, 38(3), 551-559. <https://doi.org/10.1590/S0100-67622014000300018>
- Fang, S., Xu, X., Lu, S., & Tang, L.** (1999). Growth dynamics and biomass production in short-rotation poplar plantations: 6-year results for three clones at four spacings. *Biomass and Bioenergy*, 17(5), 415-425. [https://doi.org/10.1016/S0961-9534\(99\)00060-4](https://doi.org/10.1016/S0961-9534(99)00060-4)
- FAO** (2012). *States of the world's forests*. FAO.
- Fujimoto, T., & Koga, S.** (2010). An application of mixed effects model to evaluate the effects of initial spacing on radial variation in wood density in Japanese larch (*Larix kaempferi*). *Journal of Wood Science*, 56(1), 7-14. <https://doi.org/10.1007/s10086-009-1045-1>
- IAWA Committee** (1989). List microscope features of hardwood identification. *IAWA Bulletin*, 10(3), 219-232. <https://www.iawa-website.org/uploads/soft/Abstracts/IAWA%20list%20of%20microscopic%20features%20for%20hardwood%20identification.pdf>
- Johansen, D. A.** (1940). *Plant microtechniques*. McGraw-Hill.
- Kang K-Y, Zhang, S. Y. & Ansfield, S. D.** (2004). The effects of initial spacing on wood density, fibre and pulp properties in jack pine (*Pinus banksiana* Lamb.). *Holzforschung*, 58(5), 455-463. <https://doi.org/10.1515/HF.2004.069>
- Larocque, G. R.** (1999). Performance and morphological response of the hybrid poplar DN-74 (*Populus deltoides* x *nigra*) under different spacings on a 4-year rotation. *Annals of Forest Science*, 4(56), 275-287. <https://doi.org/10.1051/forest:19990402>
- Lasserre, J. P., Mason, E. G., Watt, M. S., & Moore, J. R.** (2009). Influence of initial planting spacing and genotype on microfibril angle, wood density, fibre properties and modulus of elasticity in *Pinus radiata* D. Don corewood. *Forest Ecology and Management*, 258(9), 1924-1931. <https://doi.org/10.1016/j.foreco.2009.07.028>
- Lima, I. L. & Garcia, J. N.** (2012). Efeito do desbaste no teor de umidade natural da madeira de *Eucalyptus grandis* Hill ex Maiden. *Ciência da Madeira*, 3(1), 43-54. <https://doi.org/10.12953/2177-6830.v03n01a05>
- Lima, I. L., Florsheim, S. M. B., & Longui, E. L.** (2009). Influência do espaçamento em algumas propriedades físicas da madeira de *Tectona grandis* Linn. *Cerne*, 15(2), 244-250. <https://www.redalyc.org/pdf/744/74413018013.pdf>
- Lima, I. D., Garcia, R., Longui, E. L., & Florsheim, S. M. B.** (2011). Dimensões celulares da madeira de *Tectona grandis* Linn. em função do espaçamento e posição radial. *Scientia Forestalis*, 39(89), 61-68. <http://www.bibliotecaflorestal.ufv.br/handle/123456789/16178>

- Longui, E. L., Oliveira, I. R. D., Graebner, R. C., Freitas, M. L. M., Florsheim, S. M. B., & Garcia, J. N. (2017). Relationships among wood anatomy, hydraulic conductivity, density and shear parallel to the grain in the wood of 24-year-old *Handroanthus vellosi* (Toledo) Mattos (Bignoniaceae). *Rodrigue-sia*, 68(4), 1217-1224.
<http://doi.org/10.1590/2175-7860201768406>
- Lopes, G. A. & Garcia, J. N. (2002). Densidade básica e umidade natural da madeira de *Eucalyptus saligna* Smith, de Itatinga, associadas aos padrões de casca apresentados pela população. *Scientia Forestalis*, 30(62), 13-23.
<http://www.bibliotecaflorestal.ufv.br:80/handle/123456789/17374>
- Martínez-Cabrera, H. I., Jones, C. S., Espino, S., & Schenk, H. J. (2009). Wood anatomy and wood density in shrubs: responses to varying aridity along transcontinental transects. *American Journal of Botany*, 96(8), 1388-1398.
<https://doi.org/10.3732/ajb.0800237>
- Oliveira, I. R. D., Peres Chagas, M., Bouillet, J. P., Longui, E. L., Lima, I. L., Bordron, B., & Tommasiello Filho, M. (2018). Effect of tree spacing on growth and wood density of 38-year-old *Cariniana legalis* trees in Brazil. *Southern Forests*, 80(4), 311-318.
<https://doi.org/10.2989/20702620.2017.1393741>
- Oliveira, J. T. S., Hellmeister, J. C., & Tomazello Filho M. (2005). Variação do teor de umidade e da densidade básica na madeira de sete espécies de eucalipto. *Revista Árvore*, 29(1), 115-127.
<https://doi.org/10.1590/S0100-67622005000100013>
- Poorter, L., McDonald, I., Alarcón, A., Fichtler, E., Licona, J.C., Peña-Claros, M., & Sass-Klaassen, U. (2010). The importance of wood traits and hydraulic conductance for the performance and life history strategies of 42 rainforest tree species. *New Phytologist*, 185(2), 481-492.
<https://doi.org/10.1111/j.1469-8137.2009.03092.x>
- Poorter, L., Wright, S. J., Paz, H., Ackerly, D. D., Condit, R., Ibarra-Manríquez, G., & Wright, I. J. (2008). Are functional traits good predictors of demographic rates? Evidence from five neotropical forests. *Ecology*, 89(7), 1908-1920.
<https://doi.org/10.1890/07-0207.1>
- Preston, K. A., Ornwell, W. K., & Denoyer, J. L. (2006). Wood density and vessel traits as distinct correlates of ecological strategy in 51 California coast range angiosperms. *New Phytologist*, 170(4), 807-818.
<https://doi.org/10.1111/j.1469-8137.2006.01712.x>
- Roque, R. M., & Ledezma, V. A. (2003). Efecto del espaciamiento en plantación sobre dos propiedades físicas de madera de teca a lo largo del fuste. *Madera y Bosques*, 9(2), 15-27.
<https://doi.org/10.21829/myb.2003.921283>
- S.A.S. (1999). Procedures Guide Version 8 (TSMO). SAS Institute Inc.
- Sebbenn, A. M., Freitas, M. L. M., Zanatto, A. C. S., & Moraes, E. (2009). Seleção dentro de progênes de polinização aberta de *Cariniana Legalis* Mart. O. Ktze (Lecythidaceae), visando à produção de sementes para recuperação ambiental. *Revista do Instituto Florestal*, 21(1), 27-37.
https://smastr16.blob.core.windows.net/ifuforestal/ifuforestal/RIF21-1/RIF21-1_27-37.pdf
- Sette Jr., C. R., Oliveira, I. R. D., Tomazello Filho, M., Yamaji, F. M., & Laclau, J. P. (2012). Efeito da idade e posição de amostragem na densidade e características anatômicas da madeira de *Eucalyptus grandis*. *Revista Árvore*, 36(6), 1183-1190.
<https://doi.org/10.1590/S0100-67622012000600019>
- Santos, C. M., Lima, I. L., Longui, E. L., Romeiro, D., Zanatto, A. C. S., Morais, E., Zanata, M., & Florsheim, S. M. B. (2011). A densidade básica e característica anatômicas variam radialmente na madeira de *As-tronium graveolens* Jacq. (Anacardiaceae). *Revista do Instituto Florestal*, 23(2), 191-201.
https://smastr16.blob.core.windows.net/ifuforestal/ifuforestal/RIF23-2/RIF23-2_191-201.pdf
- Silveira, L. H. C., Rezende, A. V., & Vale, A. T. (2013). Teor de umidade e densidade básica da madeira de nove espécies comerciais amazônicas. *Acta Amazonica*, 43(2), 179-184.
<https://doi.org/10.1590/S0044-59672013000200007>
- Soranso, D. R., Vidaurre, G. B., Oliveira, J. T. S.; Tomazello Filho, M. T., Silva, J. G. M., & Arantes, M.

- D. C.** (2016). Variabilidade física e anatômica da madeira de *Khaya ivorensis* A. Chev. em diferentes espaçamentos de plantio. *Scientia Forestalis*, 44(110), 519-526.
<https://www.ipef.br/publicacoes/scientia/nr110/cap24.pdf>
- Sulaiman, S. A., Guangul, F. M., Konda, R. E., Atnaw, S. M., & Moni, M. N.** (2016). Estimation of moisture content of oil palm fronds through correlation with density for the process of gasification. *BioResources*, 11(4), 8941-8952.
<https://doi.org/10.15376/biores.11.4.8941-8952>
- Yu, M., Cheng, X., He, Z., Wu, T., & Yin, Z.** (2014). Longitudinal variation of ring width, wood density and basal area increment in 26-year-old loblolly pine (*Pinus taeda*) trees. *Tree-Ring Research*, 70(2), 137-144.
<https://doi.org/10.3959/1536-1098-70.2.137>
- Zahabu, E., Raphael, T., Chamshama, S. A. O., Iddi, S., & Malimbwi, R. E.** (2015). Effect of spacing regimes on growth, yield, and wood properties of *Tectona grandis* at Longuza forest plantation, Tanzania. *International Journal of Forestry Research*, 10, 469760.
<https://doi.org/10.1155/2015/469760>
- Zanne, A. E., Westoby, M., Falster, D. S., Ackerly, D. D., Loarie, S. R., Arnold, S. E., & Coomes, D. A.** (2010). Angiosperm wood structure: global patterns in vessel anatomy and their relation to wood density and potential conductivity. *American Journal of Botany*, 97(2), 207-215.
<https://doi.org/10.3732/ajb.0900178>
- Zimmermann, M. H.** (1983). *Xylem Structure and the Ascent of Sap*. Springer.
- Zobel, B. J., & Sprague, J. R.** (1998). *Juvenile Wood in Forest Trees*. Springer.

