



Revista de Biología Tropical

ISSN: 0034-7744

ISSN: 2215-2075

Universidad de Costa Rica

Feitosa, Francimário S.; Rezende, Carla F.
Trophic ecology of the fish *Leporinus piau* (Characiformes:
Anostomidae) in an area influenced by a dam in the Parnaíba River
Revista de Biología Tropical, vol. 68, no. 2, 2020, April-June, pp. 426-439
Universidad de Costa Rica

DOI: 10.15517/RBT.V68I2.38641

Available in: <http://www.redalyc.org/articulo.oa?id=44965969005>

- How to cite
- Complete issue
- More information about this article
- Journal's webpage in redalyc.org

UAEH redalyc.org

Scientific Information System Redalyc
Network of Scientific Journals from Latin America and the Caribbean, Spain and
Portugal

Project academic non-profit, developed under the open access initiative

Trophic ecology of the fish *Leporinus piau* (Characiformes: Anostomidae) in an area influenced by a dam in the Parnaíba River

Francimário S. Feitosa^{1,2} & Carla F. Rezende^{2*}

1. Universidade Federal do Vale do São Francisco, Campus Serra da Capivara, São Raimundo Nonato, Rua João Ferreira dos Santos, s/n, CEP: 64770-000, Piauí, Brazil, francimario.feitosa@univasf.edu.br
2. Programa de Pós-Graduação em Ecologia e Recursos Naturais, Departamento de Biologia, Centro de Ciências, Campus Pici, Universidade Federal do Ceará, Av. Mister Hull s/n, CEP: 60455-760, Fortaleza, Brazil, carla.rezende@ufc.br

*Correspondence

Received 14-VIII-2019. Corrected 05-XII-2019. Accepted 19-II-2020.

ABSTRACT. Introduction: Hydroelectric dams have several impacts on migratory fish, such as decreasing their abundance, local extinctions, and changes in the assemblage structure. **Objective:** To investigate the trophic and reproductive strategies of *Leporinus piau* upstream and downstream from a hydroelectric dam in the Parnaíba River. **Methods:** We identified food items and calculated trophic niche breadth in both sites to characterize the feeding strategy. We conducted permutational multivariate analysis of variance (PERMANOVA) to determine differences in diet between sites, followed by a SIMPER analysis in order to show which items were the most dissimilar. To characterize the reproductive strategy, we analyzed weight/length relationship, body condition factor, gonadosomatic index, and size at first maturity. **Results:** *Leporinus piau* was classified as an omnivore with a predominantly plant-based diet at both sites. The diet and niche breadth varied between sites. The condition factor differed between sites while size at first maturity differed between sites and sexes. **Conclusions:** *Leporinus piau* variations upstream and downstream from a hydroelectric dam in the Parnaíba River are results of differences in life histories traits, as identified in the life history theory, which clarifies the differences on trophic and reproductive strategies.

Key words: migratory species, niche, reservoir, threatened species, life history theory.

Feitosa, F.S., & Rezende, C.F. (2020). Trophic ecology of the fish *Leporinus piau* (Characiformes: Anostomidae) in an area influenced by a dam in the Parnaíba River. *Revista de Biología Tropical*, 68(2), 426-439.

Hydroelectric dams have several impacts on migratory fish, such as decreasing their abundance, local extinctions, and changes in assemblage structure (Agostinho, Miranda, Bini, Gomes, Thomaz & Suzuki, 1999; Agostinho, Thomaz, & Gomes, 2005; Franchi et al., 2014). In drainage basins, impacts reduce downstream floodplains and interrupt migratory fish movement (Dugan et al., 2010; Gandini, Sampaio, & Pompeu, 2014), impacting

the availability of food resources (Zheng et al., 2018) and the reproductive success of species (Pompei, Lorenzoni, & Giannetto, 2016). In fact, the implementation and operation of large dams entirely change the physical characteristics of river floodplains (Ritcher, Baumgartner, Powell, & Braun, 1996), being more drastic downstream (Weber et al., 2013).

Environmental changes can select variations in life history attributes (Stearns, 2000;

Reznick, Bryant, & Bashey, 2002), phenotypic plasticity occurs in several fish species (Reznick et al., 2002). Several studies on trophic morphology (e.g., Morita & Suzuki, 1999) and life history traits demonstrate variability in morphological traits (Mazzoni & Iglesias-Rios, 2002) and first maturation size class (Mérona, Mol, Vigouroux, & Chaves, 2009; Ferreira, & Godinho, 1990; Agostinho, Pelicice, & Gomes, 2008), exemplifying how ecological plasticity can explain the persistence of populations in impacted environments, such as dammed rivers (Pereira, Agostinho, & Delariva, 2016).

In lotic environments, food resources availability is defined by headwater-mouth longitudinal processes (Vannote, Minshall, Cummins, Sedell, & Cushing, 1980) and lateral input through the flooding pulse (Junk, Bayley, & Sparks, 1989). Therefore, damming changes longitudinal processes significantly by interrupting their continuity (Ward & Stanford, 1983, 1995). Feeding pattern changes according to variations in a river's hydrological cycle, especially when autochthonous (Roach, Winemiller, & Davis, 2014) and allochthonous production increases. Variations on autochthonous and allochthonous productivity are related to hydrological cycles since a lot of side material comes to the river during flooding in the rainy season (Junk et al., 1989). These cycles can alter resource availability (Rezende & Mazzoni, 2006; Rezende, Lobón-Cerviá, Caramaschi, & Mazzoni, 2013) and therefore, trophic niche breadth, which is an important parameter to the degree of trophic specialization (Amundsen, Gabler, & Staldivik, 1996). Niche breadth is expressed by relationship between composition and abundance of consumed items and high values can result from a population composed of generalist or specialist individuals (Bolnick, Yang, Fordyce, Davis, & Svanbäck, 2002). Species adaptation to environmental changes is associated with generalist habits and trophic plasticity (Krebs, 1989).

Flow regime acts as a selective factor for freshwater fish reproductive strategies (Mims

& Olden, 2013). Reproductive strategies can be inferred through the analysis of life history traits that shows how variabilities are vital for populations (Stearns, 1976; Winemiller & Rose, 1992). Environmental characteristics can influence traits such as size at first maturation, clutch size, and parental care (Reznick et al., 2002; Tedesco et al., 2008).

Leporinus piau Fowler, 1941 is a migratory fish belonging to the family Anostomidae, the second in number of species of the order Characiformes (Ramirez, Birindelli, & Galletti-Jr, 2017). The anostomids are restricted to the Neotropics and are broadly distributed through South America; the genus *Leporinus* occurs in the cis and trans-Andean regions, from Trinidad Island to the North of Argentina (Garavello, Reis, & Strauss, 1992). *Leporinus piau* is a mid-sized species that reaches 25 cm in standard length and is broadly distributed in semiarid climate (Ramos, Ramos, & Ramos, 2014). Previous researchers have reported that, the migratory routes of this species can be impacted by dams (Araújo, Oliveira, Costa, & Novaes, 2016). Migration occurs in the main river basins of the region, including the São Francisco (Arantes et al., 2017) and Parnaíba river Basins (Ramos et al., 2014), as well as intermittent river basins that drain into the Atlantic Ocean. Although it is not the most abundant species in this region or threatened by anthropic pressures, it provides a relevant contribution to artisanal and sport fishing (Araújo et al., 2016). According to the assumptions of the life history theory, we hypothesize that the trophic and reproductive strategies of *L. piau* differ between sites located upstream and downstream from the Boa Esperança Dam, in the Parnaíba river. Based on this hypothesis, we tested the predictions: (1) diet composition will be more restricted and niche breadth will be smaller downstream from the dam, (2) the condition factor will be lower in the population downstream from the dam, and (3) size at first maturation will occur earlier in the downstream population.

MATERIALS AND METHODS

Study site: Parnaíba River drainage basin is around 330 000 km²; most of the main river is located in Piauí state. The air average temperature is 27 °C, precipitation is around 1.726 mm/year and annual evaporation is around 1.517 mm/year (Ramos et al., 2014). Boa Esperança Dam is a hydroelectric power plant that started operating in April 1970 (Companhia Hidro Elétrica do São Francisco e Parnaíba, 2017); it is around 120 km long. We carried out sampling from August 2015 to July 2017 in the middle course of the Parnaíba river, in two lotic sites that were 220 km apart, Uruçuí (Sa) and Floriano (Sb).

Sampling: In each site, we set up three sampling stretches within a 2 km area to sample fish and record physicochemical parameters; the sampling stretches were located at opposite extremes ranging a distance of 1 km from the sampling stretch. Between August 2015 and July 2017, we collected specimens of *L. piau* two days per month, comprising a total of 48 sampling events at each site (Sampling permission # 51281-1 ICMBio). We used three methods to capture fish: gillnets, with 4, 5 and 7 cm between opposite knots; cast net, with 1 cm between opposite knots; and artisanal traps, made out of PET bottles.

Gillnet sets comprised three nets. Each net measured 20x1.5 m (30 m²) and was used twice at each site (180 m² in each point, 540 m² in each site). The gillnet sets soaked for 12 h, i.e., nets were deployed at sunset and removed at sunrise, totaling 24 h per week per site (96 h per point in each month; 288 h per site in each month; 3 456 h per year at each site). We checked nets every three hours or whenever necessary.

We used the cast net five times at each point, always in the morning between 08:00 and 10:00, with throws made at 10 min intervals at each site. Before throwing nets, we attracted fish with residues from leaves, cassava roots (*Maniot esculenta* Crantz), and crushed corn kernels (*Zea mays* spp.).

We used PET bottle traps as an additional sampling method during the rainy season, since water flow increased significantly, preventing fish sampling with gillnets or a cast net at site Sb. The traps were green and cut with scissors at the upper part of the bottle to form a funnel that hindered the exit of animals. The trap was placed on the bottom of the river by free diving, at 10 m from the margin, with a bait prepared with babassu coconut oil residue (*Attalea speciosa* Martius). The trap also contained gravel that was 5-7 cm in diameter, which fixed the trap on the bottom of the river, preventing it from being carried away by the flow. The trap entry was always facing downstream. After approximately 10 min, the trap was removed by free diving, and the diver closed the entry with one hand to prevent the animals from escaping. This procedure lasted approximately one hour, once a month, at the central point of the site. We calculated the catch-per-unit-effort (CPUE) for each trap with the formula $CPUE = N / T^I$ (adapted from Araújo et al., 2016) where *N* is the number of individuals captured and *T* is the time in hours.

After sampling, we anesthetized the *L. piau* specimens with clove oil (eugenol) at a concentration of 150 mg/L in an immersion bath, for later freezing. Then, we took the fish in thermal boxes to the Laboratory of Biodiversity and Bioarcheology of the UNIVASF Campus Serra da Capivara, in São Raimundo Nonato, state of Piauí. In the laboratory, fish were fixed in formalin (10 %) and, 24 h later, preserved in alcohol (70 %). Then we measured (cm) and weighed (g) all specimens and started dissection, which consisted of the removal of the digestive tract and gonads through an abdominal incision. These organs were preserved (alcohol 70 %) for later analyses. Voucher specimens of *L. piau* (CHNUFPI 27, 14 specimens; CHNUFPI 28, 17 specimens; CHNUFPI 29, 22 specimens) collected during the samplings were deposited in the Coleção de História Natural da Universidade Federal do Piauí in Floriano city, Brazil.

Environmental analyses: We recorded monthly abiotic variables with probes: Hanna HI 9146 (dissolved oxygen and water temperature) and Hanna HI 92000 (conductivity and pH). We obtained those parameters in the field making three measures at a depth of 2 m. We obtained river level, flow, and rainfall data from the São Francisco Hydroelectric Power Company website (CHESF, 2017). São Francisco Hydroelectric Power Company recorded these data at Ribeiro Gonçalves (7°34'01" S & 45°14'36" W) and Floriano-Barão de Grajaú (6°45'26" S & 43°01'57" W), approximately 70 km upstream from Uruçuí (Sa) and 30 km downstream from Floriano (Sb), respectively.

Laboratory analyses: We classified stomach repletion by visual observation according to volume content; following range: 0, 25, 50, 75, and 100 % of diet content in relation to maximum volume of the stomach. After that, stomach content was placed on a gridded petri dish and food items were identified using a stereomicroscope. We estimated the volume of each item in cubic centimeters, using a petri dish and mm-gridded paper (Hyslop, 1980; Albrecht & Caramaschi, 2003a, 2003b). We used taxonomic keys, Merritt and Cummings (1996) and Mugnai, Nessimian, and Baptista (2010), to identify food items. Items offered as bait on sampling traps were not considered in the analysis. In total, we analyzed 530 stomachs of 260 individuals from the upstream population and 270 individuals from the downstream population. Among the stomachs analyzed, 41 upstream and 57 downstream samples showed no repletion degree.

Gonads of the individuals collected were classified into (1) immature, (2) at precocious maturation, (3) mature, (4) spent, through the observation of macroscopic aspects (Vazzoler, 1981; Brown-Peterson, Wyanski, Saborido-Rey, Macewicz, & Lowerre-Barbieri, 2011). The condition factor was calculated for each individual through the formula: $K = Wt Ls^b$, where Wt = total weight, Ls = standard length, and b = angular coefficient (Le Cren, 1951). We calculated the gonadosomatic index (GSI)

for each individual with the formula $GSI = Wg Wt \times 100$, where Wg = gonad weight and Wt = total weight.

Statistical analyses: We applied a principal component analysis (PCA) to a correlation matrix to test for possible site groupings, but before that, the variables were submitted to a collinearity analysis

We applied the a priori Shapiro-Wilk test to all data to test normality and homoscedasticity. Permutational multivariate analysis of variance (PERMANOVA) (Anderson, 2017) and SIMPER analyses (Clarke, & Warwick, 2001) were applied to the diet data matrix, which contained the volume of each item, in order to test differences in diet between sites. We also checked niche breadth by using the test of homogeneity of multivariate dispersions (PERMDISP) (Anderson, 2006).

We applied the PERMDISP test to diet data assuming that trophic niche difference was expressed by distance from each individual to the multivariate average of its group (Anderson, 2006; Correa & Winemiller, 2014). The test was applied to the matrix of diet similarity composed of volumetric data, and the analysis was generated using the R software, in the Vegan Package (Oksanen et al., 2019). We used residual permutation (999 permutations) to calculate probability values (Anderson, 2006).

We calculated the length-weight relationship plotting the total weight (Wt , [g]) on the standard length (Ls [cm]) for each site with a linear regression, using log-transformed data and the following \log_{10} formula: $Wt = a + b \log_{10} Ls$, where "a" and "b" are regression constants (Froese, 2006). We also tested the b -value difference with Student t test. Additionally, we tested curves generated for each site data using ANCOVA (Analysis of covariance); weight and size were used as the dependent variables, site as the independent variable, and standard length as the covariable. We estimated the size at first maturation (L_{50}) to evaluate the results of the gonad observations. This estimation occurred through the proportional verification of the average length

in which 50 % of the individuals were at the 2, 3 and 4 (mature) maturation stages. We tested these values using the ANCOVA test, through Generalized Linear Models (GLM) generated from site and sex data, with confidence intervals with 999 iterations (Bootstrap).

Two Linear Mixed Models (LMM) were performed to test the influence of season, sex, and site on the condition factor (K) and the gonadosomatic index (I_G). For each response variable, the condition factor (K) and the gonadosomatic index (I_G) were tested with three models, including all possible combinations of the explanatory variables. In the models, season and sex were selected as fixed effect variables and site as the random effect variable. The model with the lowest value for Akaike's Information Criterion (AIC) was considered the best fit, and then, the others were ranked according to the differences calculated between AICs (ΔAIC). In order to determine the relative significance of the models, the Normalized Akaike's Weight (W_{im}), where $W_{im} = \exp(-0.5 \times \Delta AIC_i) / \sum \exp(-0.5 \times \Delta AIC_i)^{-1}$

was calculated (Johnson, & Omland, 2004). ANOVA was used to test the significance of the best-fitted model. In addition, Wald Chi-square Tests were performed to verify the significance in model interactions variables.

Statistical analyses were performed using packages *ade4* (Dray, & Dufour, 2007), *car* (Fox, & Weisberg, 2011), *FSA* (Ogle, 2018), *lme4* (Bates, Maechler, Bolker, & Walker, 2015), *nlstools* (Baty et al., 2015), *USDM* (Naimi, Hamm, Groen, Skidmore, & Toxopeus, 2014), and *vegan* (Oksanen et al., 2019) in R Software (R-Team, 2016).

RESULTS

Environmental characterization: PCA identified two groups (downstream and upstream) according to environmental variables: water temperature, conductivity, river level, flow, and rainfall (Fig. 1).

Fish sampling: We collected a total of 801 *L. piau* specimens; 391 upstream and 410

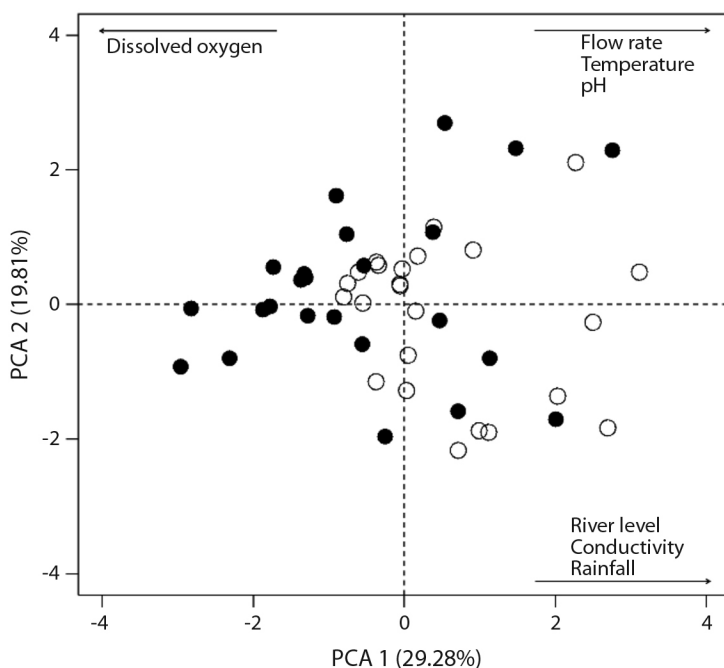


Fig. 1. Principal component analysis (PCA) of the environmental data from middle Parnaíba River, Piauí State, Brazil. Black and white circles represent the upstream and downstream sites, respectively.

TABLE 1
Relative frequency (%Fi) and relative volume (%V) of food items of *Leporinus piau* recorded upstream and downstream of Boa Esperança Dam, Parnaíba River, Piauí State, Brazil

	Upstream		Downstream	
	Fi (%)	V (%)	Fi (%)	V (%)
Chlorophyta				
Green algae	5.38	2.84	8.82	1.32
Lignophyta				
Poacea seeds	24.73	45.97	26.47	93.77
Fruit remains	1.43	1.12	0.98	0.05
Vegetal fragments	14.34	11.38	8.5	0.57
Leaves	0.72	0.83	0.98	0.01
Hydrocharytaceae			0.33	0.08
Nemathelminthes				
Nematodea	0.36	0.07	1.31	0.09
Arthropoda				
Arachnida	0.36	0.02		
Insecta				
Insect fragments	0.72	0.07	3.27	0.05
Insect larvae	0.36	0.2	1.31	0.02
Diptera (Stratiomyidae)			0.65	0.03
Diptera (Simuliidae)			0.33	0.01
Ephemeroptera 1			3.27	0.23
Ephemeroptera (Baetidae)			0.65	0.05
Coleoptera	1.08	0.04	0.98	0.03
Trichoptera	0.36	0.1	1.63	0.06
Hymenoptera	0.72	2.65	1.31	0.02
Plecoptera			0.33	0.01
Lepdoptera			0.65	0.06
Amphipoda			0.33	0.03
Isopoda	0.36	0.01	0.65	0.02
Crustacea	0.72	0.11	1.96	0.08
Decapoda			1.31	0.47
Chordata				
Actinopterygii				
Scales	6.45	0.43	4.58	0.1
Fish bones	1.79	0.39	0.98	0.19
Characiformes	0.72	0.88		
Muscle	10.75	6.85	11.11	1.05
Others				
Unidentified organic matter	27.6	25.69	15.69	1.59
Sediment	1.08	0.36	1.63	0.03
Total items		20		27

downstream. The most efficient method of capture was the PET bottle trap, with CPUE = 6.83 ind./h. The cast net was the second most efficient method, with CPUE = 0.6 at the upstream site and 0.31 ind./h at the downstream

site. The gillnets showed the lowest CPUE; 0.007 upstream and 0.005 ind./h downstream. Upstream, we collected 272 individuals in the dry seasons and 119 in the rainy seasons, whereas downstream, we collected 214

individuals in the dry seasons and 196 in the rainy seasons. The cast net captured 232 specimens upstream and 122 downstream, followed by gillnets, with 159 specimens upstream and 124 downstream. The PET bottle trap collected a total of 164 individuals.

Trophic ecology: Diet was composed of 29 food items from all samples, including upstream and downstream sites (Table 1). PERMANOVA results recorded significant differences between sites ($pseudoF = 4.16$, $P < 0.01$). SIMPER analysis showed that difference between sites was determined by the items unidentified organic matter (average dissimilarity = 0.21, standard deviation = 0.25, ratio = 0.81, cumulative contribution = 0.57, $P = 0.01$) and plant fragment (average dissimilarity = 0.86, standard deviation = 0.17, ratio = 0.49, cumulative contribution = 0.77, $P = 0.03$). PERMDISP showed that upstream and downstream trophic niche breadth were significantly different ($F = 8.23$, $P = 0.004$) (Fig. 2).

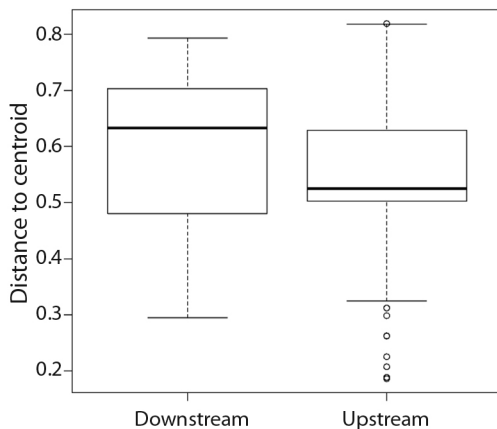


Fig. 2. Trophic niche breadth variation of *Leporinus piau* in sites upstream and downstream from the Boa Esperança Dam, Parnaíba River, Piauí State, Brazil.

Life history: The weight-length relationship was described for $\log_{10} Wt = -4.8291 + 3.0795 \log_{10} Ls$ ($r^2 = 0.9778$) upstream and $\log_{10} Wt = -4.621 + 2.9718 \log_{10} Ls$ ($r^2 = 0.9731$) downstream site. Upstream minimum, maximum, and median lengths were 5.70 cm,

30.69 cm, 13.02 cm, respectively and the standard deviation was 3.58. Downstream minimum, maximum, and median lengths were 5.76 cm, 23.97 cm and 11.80 cm, respectively and the standard deviation was 2.72. The b -value in the regression for the population upstream was significantly different from 3 ($t = 3.37$, $P = 0.0008$), whereas the b -value in the regression for the population downstream was not significantly different from 3 ($t = -1.15$, $P = 0.249$). The curves differed significantly between populations ($F = 9.96$, $P = 0.001$)

The estimated lengths at first maturation were $L_{50} = 10.74$ cm and $L_{50} = 10.57$ cm for females and $L_{50} = 12.64$ cm and $L_{50} = 10.92$ cm for males, upstream and downstream respectively. There were significant differences in L_{50} between sites for female ($z = 6.39$, $P < 0.05$) and males ($z = 5.94$, $P < 0.05$).

The best fitted LMM model for the Conditional Factor (K) had as fixed effect variable season and sex, and site as the random effect ($(K \sim \text{Sex} + (1|\text{Site}))$) (Table 2). Demonstrating that variation in K was not explained by site. The intercept of ex (random effect) showed zero as variance and standard variation, which demonstrates that sex varies across seasons. This result was corroborated by the Wald Chi-square test in which K was significantly different between seasons ($\chi^2 = 10.70$, d.f. = 1, $P < 0.05$) (Fig. 3).

The best fitted LMM model for Gonadosomatic Index (I_G) had site as the fixed effect variable, and sex as the random effect variable ($I_G \sim \text{Site} (1|\text{Sex})$) (Table 2). The intercept variance of sex (random effect) was 0.02 and with a standard variation of 0.13, showing that I_G of females and males indicate differences between sites. The Wald Chi-square test corroborated this result ($\chi^2 = 12.05$, d.f. = 1, $P < 0.05$) (Fig. 4).

DISCUSSION

Environmental variables (flow, temperature, pH, river level, conductivity, and rainfall) grouped the two sites. According to Willis, Winemiller and Lopez-Fernandez (2005), flow

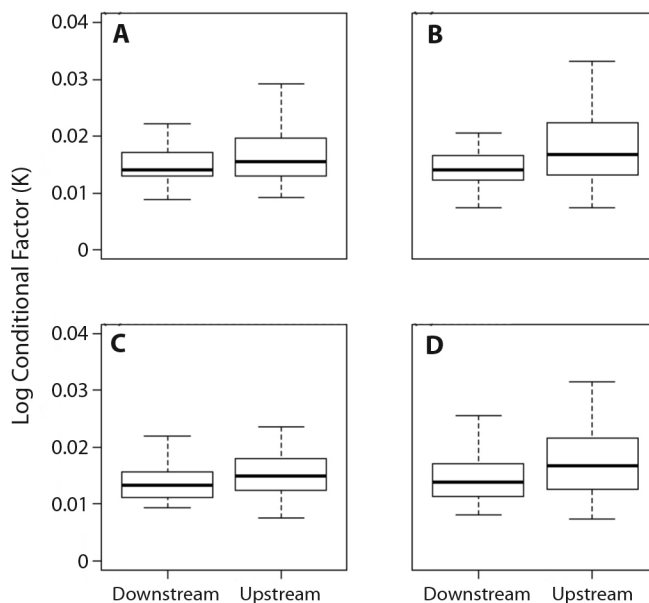


Fig. 3. Condition factor logarithm (K) between seasons and sexes at sites upstream and downstream from the Boa Esperança Dam, Parnaíba River, Piauí State, Brazil. **a)** Female Rainy Season, **b)** Female Dry Season, **c)** Male Rainy Season and **d)** Male Dry Season.

TABLE 2

Results of the Linear Mixed Model (LMM) analysis for the response variables, condition factor (K) and gonadosomatic index (I_G), and predictive variables, season, sex, and flow, gathered at sites upstream and downstream from the Boa Esperança Dam, Parnaíba River, Piauí State, Brazil (AIC = Akaike's Information Criterion; W_{im} = Akaike's weight)

Model (LMM)	AIC	ΔAIC	W_{im}
<i>Condition Factor</i>			
• Sex+(1 Site)	-598.43	0	0.43
• Season+Sex+(1 Site)	-597.16	1.27	0.23
• Sex+Flow+(1 Site)	-596.62	1.81	0.17
• Season + Sex+Flow+(1 Site)	-595.39	3.04	0.09
• Season +(1 Site)	-592.88	5.55	0.02
• Flow+(1 Site)	-592.33	6.10	0.02
• Season +Flow(1 Site)	-591.06	7.37	0.01
<i>GSI</i>			
• Season +Sex(1 Site)	-262.49	0	0.49
• Season +Sex+Flow+(1 Site)	-262.14	0.35	0.41
• Sex+Flow+(1 Site)	-258.86	3.63	0.08
• Sex+(1 Site)	-248.09	14.40	0.0003
• Season +(1 Site)	-238.35	24.14	3^{-6}
• Season +Flow+(1 Site)	-237.44	25.05	1.88^{-6}
• Flow(1 Site)	-236.30	26.19	1.07^{-6}

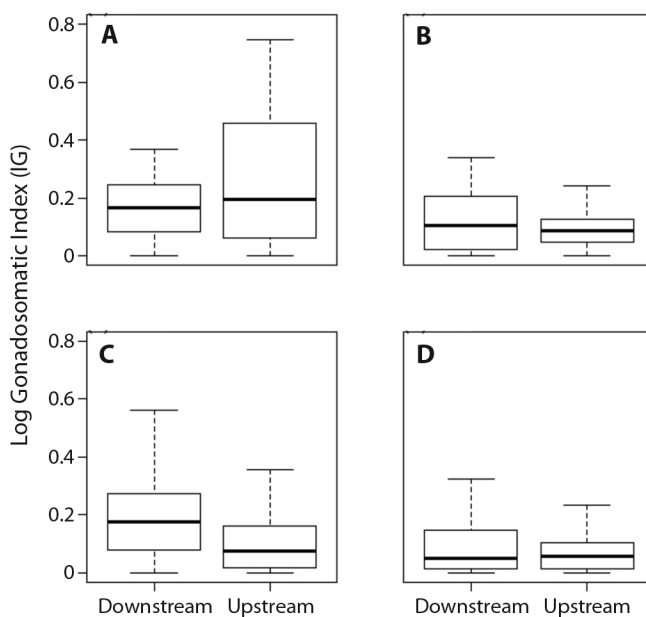


Fig. 4. Gonadosomatic index logarithm (I_G) between seasons and sexes at sites upstream and downstream from the Boa Esperança Dam, Parnaíba River, Piauí State, Brazil. **a)** Female Rainy Season, **b)** Female Dry Season, **c)** Male Rainy Season and **d)** Male Dry Season.

is a structuring factor of fish assemblages owing to material loading from marginal areas that makes the environment more heterogeneous. Jepsen, Winemiller and Taphorn (1997), studying cichlids in Venezuela, showed that resources are partitioned among species of the genus *Cichla* as a function of hydrological fluctuation, which affects the use of habitat for feeding and reproduction. There is high variation in habitat use in the genus *Leporinus* (Araya, Agostinho, & Bechara, 2005); species can use the main channel bottom of large rivers, lagoons, and small streams, where physicochemical parameters, especially dissolved oxygen, have less variation, (Weber et al., 2013). *L. piau* likely selected the main channel bottom of the Parnaíba river owing to less variation in the abiotic factors.

L. piau showed a predominantly omnivorous diet at both sites, mainly composed of plants, but were determined to have significant differences between them based on the variation in the abundance of some food items. Niche breadth was more variable downstream

where *L. piau* also consumed a larger number of animal items. Species of the genus *Leporinus* showed changes in the diet with a greater tendency towards carnivory in rivers impacted by dams (Albrecht, & Caramaschi 2003a, 2003b; Mendonça, Hahn, & Loureiro-Crippa, 2004). This is a common behavior since dams increase the abundance of alien species, negatively affecting the condition of native species (Giannetto et al., 2012), causing sensitive species to spread and occupy areas less affected by the presence of competitors (Pompei, Lorenzoni, & Giannetto, 2016; Pompei, Giannetto, & Lorenzoni, 2018). The increase in niche breadth and the higher richness of items in the downstream site showed that the diet of *L. piau* was altered by environmental changes in the Parnaíba river.

The life history theory predicts that an increase in the size of individuals benefits the species owing to a higher production of offspring (Stearns, 1992, 2000). We observed that the investment in somatic growth was higher, and size at first maturation occurred later

at the upstream site than at the downstream site. In populations of the same species, life history attributes can vary owing to variations in conspecific densities or environmental variations (Stearns, 1992, 2000; Reznick et al., 2002). At the downstream site, earlier onset of maturation may result from high density, predation, or decrease in resources and consequently, will cause a decrease in the theoretical maximum size (Reznick et al., 2002). The onset of maturation and the reduction of the theoretical maximum size downstream can result from the quality of the resource consumed, at this site, algae was found in higher concentrations in the diet. Algae are resources with low energetic quality, and their consumption can decrease growth in the population (Bowen, Lutz, & Ahlgreen, 1995) as we observed in *L. piau* in the Parnaíba river.

The results of the LMM showed that the best fitted model for the condition factor showed “sex” as the fixed parameter and “site” as random parameter. At the downstream site, both sexes showed significantly higher condition factor values, which can be related to the consumption of food items of high nutritional quality, such as invertebrates (Bowen et al., 1995). High condition factor values can also be related to the food availability and use by individuals (Fulton, 1902). In the case of *L. piau*, this difference can be related to nutrition conditions (Bowen et al., 1995), as at the downstream site, items of animal origin (invertebrates) were more abundant in their diet.

In the best fitted GSI model, the fixed parameters of the LMM were “season” and “sex,” in which the highest value corresponded to the females in rainy seasons when the water flow (flow) was higher. Usually, Anostomidae species have higher GSI values during the rainy season since females have greater total weights due to mature ovaries (Villares Junior, Gomiero, & Goiten, 2011; Araújo et al., 2016). In this sense, Anostomidae reproduction is related to rainy season and environmental factors such as high water temperatures and photoperiod that are considered triggers for maturation and

spawning (Thomé, Bazzoli, Rizzo, Santos, & Ratton, 2005).

In conclusion, diet composition differed between sites, niche breadth and item richness were both higher downstream. These results did not support our first prediction. In the downstream site, condition factor was lower and size at first maturation occurred earlier corroborating our second and third predictions. These results suggest that the life-history traits of *L. piau* differ between the two sites. In the upstream site, weight-length ratios had a higher slope ($b = 3.08$) than downstream, demonstrating faster growth. Reproduction was delayed since size at maturation was higher upstream. Reproductive effort (GSI) had smaller values and higher variation, suggesting a population strategy of growth investment and delayed reproduction. Those characteristics were related to a more stable environment (Stearns, 1992). According to life history theory, environmental variations can lead to phenotypic plasticity of life-history traits related to reaction norms (Stearns, 2000). This process that can occur in fishes from dammed rivers (Mérona et al., 2009) as a short-term adaptation (Stearns, 1992). Life-history traits recorded at the upstream site were similar to those of lentic habitats, resulting in larger individuals, reproduction delay, and less reproductive effort. Environmental variables (water temperature, photoperiod, season, and flow), conspecific densities, predation and competition can affect organisms’ reproductive traits (Stearns, 1992, 2000; Reznick et al., 2002). Therefore, it is not possible to identify the selection agent in the field. However, these results exemplify the variability predicted by life history theory, as an explanation of the dam’s impact on the life history of *L. piau*.

Ethical statement: authors declare that they all agree with this publication and made significant contributions; that there is no conflict of interest of any kind; and that we followed all pertinent ethical and legal procedures and requirements. All financial sources are fully and clearly stated in the acknowledgements

section. A signed document has been filed in the journal archives.

ACKNOWLEDGMENTS

This study was financed in part by the Coordenação de Aperfeiçoamento de Pessoal de Nível Superior – Brasil (Capes) – finance Code 001, in providing a scholarship for the first author, during the first six months of the PhD program; to the Universidade Federal do Vale do São Francisco, for granting leave to the first author for the conclusion of PhD thesis; to the Conselho Nacional de Desenvolvimento Científico e Tecnológico (CNPq) through the Productivity Research Grant of Rezende, C. F. (PQ CNPq 311621/2013-6).

RESUMEN

Ecología trófica del pez *Leporinus piau* (Characiformes: Anostomidae) en un área influenciada por un embalse hidroeléctrico en el Río Parnaíba. Introducción: Los embalses hidroeléctricos tienen varios impactos en los peces migratorios, como la disminución de su abundancia, extinciones locales y cambios en la estructura del ensamblaje. **Objetivo:** Investigar las estrategias tróficas y reproductivas de *Leporinus piau* en aguas arriba y aguas abajo de un embalse hidroeléctrico en el río Parnaíba. **Métodos:** Para caracterizar la estrategia de alimentación, identificamos los alimentos consumidos y calculamos la amplitud del nicho trófico en ambos sitios. Para determinar diferencias en la dieta entre los sitios, realizamos un análisis Permutacional Multivariado de Varianza (PERMANOVA), seguido de un análisis SIMPER para mostrar cuales elementos generaron las diferencias. Para caracterizar la estrategia reproductiva, analizamos relación longitud/peso, factor de condición, índice gonadosomático y talla en la primera madurez. **Resultados:** *Leporinus piau* se clasificó como omnívoro con una dieta predominantemente de origen vegetal en ambos sitios. La dieta y la amplitud de nicho variaron entre sitios. El factor de condición difirió entre sitios mientras que la talla en la primera madurez difirió entre sitios y sexos. **Conclusiones:** Las variaciones de *Leporinus piau* aguas arriba y aguas abajo del embalse hidroeléctrico en el río Parnaíba, son resultado de diferencias en los rasgos de historias de vida, como es propuesto en la teoría de historia de vida que aclara las diferencias en las estrategias tróficas y reproductivas.

Palabras clave: especie migratoria, nicho, especie amenazada, teoría de historia de vida.

REFERENCES

- Agostinho, A.A., Miranda, L.E., Bini, L.M., Gomes, L.C., Thomaz, S.M., & Suzuki, H.I. (1999). Patterns of colonization in Neotropical reservoirs and prognoses on aging. In J. G. Tundisi & M. Straskraba (Eds.), *Theoretical reservoir ecology and its applications* (pp. 227-265). Rio de Janeiro, Brazil: Brazilian Academy of Sciences.
- Agostinho, A.A., Thomaz, S.M., & Gomes, L.C. (2005). Conservation of the Biodiversity of Brazil's Inlands Waters. *Conservation Biology*, 19, 646-652.
- Agostinho, A.A., Pelicice, F.M., & Gomes, L.C. (2008). Dams and the fish fauna of the Neotropical region: impacts and management related to diversity and fisheries. *Brazilian Journal of Biology*, 68(Suppl. 4), 1119-1132.
- Albrecht, M.P., & Caramaschi, E.P. (2003a). Feeding ecology of *Leporinus friderici* (Teleostei; Anostomidae) in the upper Tocantins river, Central Brazil, before and after installation of a hydroelectric plant. *Studies on Neotropical Fauna and Environment*, 38, 33-40.
- Albrecht, M.P., & Caramaschi, E.P. (2003b). Feeding ecology of *Leporinus taeniofasciatus* (Characiformes; Anostomidae) before and after installation of a hydroelectric plant in the upper rio Tocantins, Brazil. *Neotropical Ichthyology*, 1, 53-60.
- Amundsen, P.A., Gabler, H.M., & Staldivik, F.J. (1996). A new approach to graphical analysis of feeding strategy from stomach contents data – modification of the Costello (1990) method. *Journal of Fish Biology*, 48, 607-614.
- Anderson, M.J. (2006). Distance-based tests for homogeneity of multivariate dispersions. *Biometrics*, 62, 245-253.
- Anderson, M.J. (2017). Permutational multivariate analysis of variance (PERMANOVA). *Wiley StatsRef: Statistics Reference Online*, 26, 1-15.
- Arantes, F.P., Silva, F.A., Santos, J.E., Rizzo, E., Sato, Y., & Bazzoli, N. (2017). Comparative morphology of gonads from six species of fish belonging to the family Anostomidae (Characiformes: Anostomidae). *Revista de Biología Tropical*, 65, 713-723.
- Araújo, D.D.A., Oliveira, J.F., Costa, R.S., & Novaes, J.L.C. (2016). Population structure and reproduction of a migratory fish *Leporinus piau* (Characiformes: Anostomidae) in a semiarid tropical reservoir, Brazil. *Revista de Biología Tropical*, 64, 1369-1381.
- Araya, P.R., Agostinho, A.A., & Bechara, J.A. (2005). The influence of dam construction on a population of *Leporinus obtusidens* (Valenciennes, 1847) (Pisces, Anostomidae) in the Yacyretá Reservoir (Argentina). *Fisheries Research*, 74, 198-209.

- Bates, D., Maechler, M., Bolker, B., & Walker, S. (2015). Fitting Linear Mixed-Effects Models Using lme4. *Journal of Statistical Software*, 67, 1-48.
- Baty, F., Ritz, C., Charles, S., Brutsche, M., Flandrois, J.P., & Delignette-Muller, M.L. (2015). A Toolbox for Nonlinear Regression in R: The Package nlstools. *Journal of Statistical Software*, 66, 1-21.
- Bolnick, D.I., Yang, L.H., Fordyce, J.A., Davis, J.M., & Svanbäck, R. (2002). Measuring individual-level resource specialization. *Ecology*, 83, 2936-2941.
- Brown-Peterson, N.J., Wyanski, D.M., Saborido-Rey, F., Macewicz, B.J., & Lowerre-Barbieri, S.K. (2011). A standardized terminology for describing reproductive development in fishes. *Marine and Coastal Fisheries*, 3(1), 52-70.
- Bowen, S.H., Lutz, E.V., & Ahlgreen, M.O. (1995). Dietary protein and energy as determinants of food quality: trophic strategies compared. *Ecology*, 76, 899-907.
- Clarke, K.R., & Warwick, R.M. (2001). *Change in marine communities: an approach to statistical analysis and interpretation* (2nd Ed.). Plymouth, USA: Plymouth Marine Laboratory.
- CHESF (Companhia Hidro Elétrica do São Francisco e Parnaíba). (2017). Gestão de recursos hídricos – dados de Cota Média, Vazão e Chuva na bacia do rio Parnaíba. Retrieved from <http://www.chesf.gov.br/SistemaChesf/Pages/GestaoRecursosHidricos/GestaoRecursosHidricos.aspx>
- Correa, S.B., & Winemiller, K.O. (2014). Niche partitioning among frugivorous fishes in response to fluctuating resources in the Amazonian floodplain forest. *Ecology*, 95, 210-224.
- Dray, S., & Dufour, A.B. (2007). The ade4 package: implementing the duality diagram for ecologists. *Journal of Statistical Software*, 22, 1-20.
- Dugan, P.J., Barlow, C., Agostinho, A.A., Baran, E., Cada, G.F., Chen, D., Winemiller, K.O. (2010). Fish migration, dams, and loss of ecosystem services in the Mekong basin. *Ambio*, 39, 344-348.
- Ferreira, R.M.A., & Godinho, H.P. (1990). Reproductive biology of the white-piau, *Schizodon knerii* (Steindachner, 1875) (Anostomidae) from reservoir in southeast Brazil. *European Journal of Biology*, 101, 331-344.
- Fox, J., & Weisberg, S. (2011). An {R} Companion to Applied Regression: package car. (2nd Ed.). Thousand Oaks CA: Sage. Retrieved from <http://socserv.socsci.mcmaster.ca/jfox/Books/Companion>
- Franchi, E., Carosi, A., Ghetti, L., Giannetto, D., Pedicillo, G., Pompei, L., & Lorenzoni, M. (2014). Changes in the fish community of the upper Tiber River after construction of a hydro-dam. *Journal of Limnology*, 73(2): 203-210.
- Froese, R. (2006). Cube law, condition factor and weight-length relationships: history, meta-analysis and recommendations. *Journal of Applied Ichthyology*, 22, 241-253.
- Fulton, T.W. (1902). The rate of growth of fishes. *20th Annual Report Fishery Board Scotland*, 3, 326-346.
- Gandini, C.V., Sampaio, F.A.C., & Pompeu, P.S. (2014). Hydropeaking effects of on the diet of a Neotropical fish community. *Neotropical Ichthyology*, 12, 795-802.
- Garavello, J.C., Reis, S.F., & Strauss, R.E. (1992). Geographic variation in *Leporinus friderici* (Bloch) (Pisces: Ostariophysi: Anostomidae) from the Paraná-Paraguay and Amazon river basins. *Zoologica Scripta*, 2, 197-200.
- Giannetto, D., Carosi, A., Franchi, E., Pedicillo, G., Pompei, L., & Lorenzoni, M. 2012. Assessing the impact of non-native freshwater fishes on native species using relative weight. *Knowledge and Management of Aquatic Ecosystem*, 404(03), 1-12.
- Hyslop, E.J. (1980). Stomach contents analysis – a review of methods and their application. *Journal of Fish Biology*, 17(4), 411-429.
- Jepsen, D.B., Winemiller, K.O., & Taphorn, D.C. (1997). Temporal patterns of resource partitioning among *Cichla* species in a Venezuelan blackwater river. *Journal of Fish Biology*, 51, 1085-1108.
- Johnson, J.B., & Omland, K.S. (2004). Model selection in ecology and evolution. *Trends in Ecology & Evolution*, 19, 101-108.
- Junk, W.J., Bayley, P.B., & Sparks, R.E. (1989). The flood pulse concept in river-floodplain systems. In D. P. Dodge (Ed.), *Proceedings of the International Large River Symposium* (pp. 110-127). Ontario, Canada: Canadian Journal of Fishers and Aquatic Sciences.
- Krebs, C.J. (1989). *Ecological methodology*. New York, USA: Harper & Row Publishers.
- Le Cren, E.D. (1951). The length-weight relationship and seasonal cycle in gonad weight and condition in the perch (*Perca fluviatilis*). *Journal of Animal Ecology*, 20, 201-219.
- Mazzoni, R., & Iglesias-Rios, R. (2002). Environmentally related life history variations in *Geophagus brasiliensis*. *Journal of Fish Biology*, 61(6), 1606-1618.
- Mendonça, F.P., Hahn, N.S., & Loureiro-Crippa, V.E. (2004). Feeding aspects of *Leporinus amblyrhynchus* (Characiformes: Anostomidae) in the first stages of formation of a Neotropical reservoir, Brazil. *Neotropical Ichthyology*, 2, 145-50.

- Merrit, R.W., & Cummins, K.W. (1996). *An introduction to the aquatic insects of North America*. Dubuque: Kendall Hunt Publishing Company.
- Mérona, B., Mol, J., Vigouroux, R., & Chaves, P.T. (2009). Phenotypic plasticity in fish life-history traits in two neotropical reservoirs: Petit-Saut Reservoir in French Guiana and Brokopondo Reservoir in Suriname. *Neotropical Ichthyology*, 7, 683-692.
- Mims, M.C., & Olden, J.D. (2013). Fish assemblages respond to altered flow regimes via ecological filtering of the life history strategies. *Freshwater Biology*, 58, 50-62.
- Morita, K., & Suzuki, T. (1999). Shifts of food habit and jaw position of white-spotted charr after damming. *Journal of Fish Biology*, 55, 1156-1162.
- Mugnai, R., Nessimian, J.L., & Baptista, D.F. (2010). *Manual de identificação de macroinvertebrados aquáticos*. Rio de Janeiro: Technical Books Editora.
- Naimi, B., Hamm, N.A.S., Groen, T.A., Skidmore, A.K., & Toxopeus, A.G. (2014). Where is positional uncertainty a problem for species distribution modelling? *Ecography*, 37, 191-03.
- Ogle, D.H. (2018). FSA: Fisheries Stock Analysis. R package. (Version 0.8.17). Retrieved from <https://github.com/droglenc/FSA>
- Oksanen, J., Blanchet, F.G., Friendly, M., Kindt, R., Legendre, P., McGlinn, D., Minchin, P.R., O'Hara, R.B., Simpson, G.L., Solymos, P., Stevens, M.H.H., Szoecs, E., & Wagner, H. (2019). Vegan: Community Ecology Package. R package (Version 2.4-3). Retrieved from <https://CRAN.R-project.org/package=vegan>
- Pereira, L.S., Agostinho, A.A., & Delariva, R.L. (2016). Effects of river damming in Neotropical piscivorous and omnivorous fish: feeding, body condition and abundances. *Neotropical Ichthyology*, 14(1), 1-12.
- Pompei, L., Lorenzoni, M., & Giannetto, D. (2016). The non-native goby *Padogobius bonelli* in the River Tiber, Italy and its effect on the reproductive potential of the native goby, *P. nigricans*. *Aquatic Invasions*, 11(1), 83-92.
- Pompei, L., Giannetto, D., & Lorenzoni, M., 2018. Range expansion of an invasive goby in the River Tiber basin (Central Italy): effects on the abundance and shelter occupancy of a congeneric native goby. *Aquatic Invasions*, 13(2), 277-288.
- R Core Team. (2016). R: A language and environment for statistical computing. R Foundation for Statistical Computing. Vienna, Austria. Retrieved from <https://www.R-project.org/>
- Ramirez, J.L., Birindelli, J.L.O., & Galleti-Jr., P.M. (2017). A new genus of Anostomidae (Ostariophysi: Characiformes): Diversity, phylogeny and biogeography base don citogenetic, molecular and morphological data. *Molecular Phylogenetics and Evolution*, 107, 308-323.
- Ramos, T.P.A., Ramos, R.T.C., & Ramos, S.A.Q.A. (2014). Ichthyofauna of the Parnaíba river Basin, Northeastern Brazil. *Biota Neotropica*, 14, 1-8.
- Rezende, C.F. & Mazzoni, R. (2006). Contribuição da matéria autóctone e alóctone para a dieta de *Bryconamericus microcephalus* (Miranda-Ribeiro) (Actinopterygii, Characidae), em dois trechos de um riacho de Mata Atlântica, Rio de Janeiro, Brasil. *Revista Brasileira Zoologia*, 23(1), 58-63.
- Rezende, C.F., Lobón-Cerviá, J., Caramaschi, E.P., & Mazzoni, R. (2013). Trophic ecology of two benthivorous fishes in relation to drift and benthos composition in a pristine Serra do Mar stream (Rio de Janeiro, Brazil). *Fundamental and Applied Limnology / Archiv für Hydrobiologie*, 183, 163-175.
- Reznick, D., Bryant, M.J., & Bashey, F. (2002). r and K selection revisited: the role of population regulation in life history evolution. *Ecology*, 83, 1509-1520.
- Ritcher, B.D., Baumgartner, J.V., Powell, J., & Braun, D.P. (1996). A method for assessing hydrologic alteration within ecosystems. *Conservation Biology*, 10, 1163-1174.
- Roach, K.A., Winemiller, K.O., & Davis, S.E. (2014). Autochthonous production in shallow littoral zones of five floodplain rivers: Effects of flow, turbidity and nutrients. *Freshwater Biology*, 59, 1278-1293.
- Stearns, S.C. (1976). Life-history tactics: a review of the ideas. *The Quarterly Review of Biology*, 51, 3-47.
- Stearns, S.C. (1992). *The Evolution of Life Histories*. London, UK: Oxford University Press.
- Stearns, S.C. (2000). Life history evolution: successes, limitations, and prospects. *Naturwissenschaften*, 87, 476-486.
- Tedesco, P.A., Hugueny, B., Oberdorff, T., Dürr, H.H., Mérigoux, S., & Mérona, B. (2008). River hydrological seasonality influences life history strategies of tropical riverine fishes. *Oecologia*, 156, 691-702.
- Thomé, R.G., Bazzoli, N., Rizzo, E., Santos, G.B., & Ratton, T.F. (2005). Reproductive biology of *Leporinus taeniatus* Lütken (Pisces, Anostomidae) in Juramento Reservoir, São Francisco River basin, Minas Gerais, Brazil. *Revista Brasileira de Zoologia*, 22(3), 565-570.
- Vannote, R.L., Minshall, G.W., Cummins, K.W., Sedell, J.R., & Cushing, C.E. (1980). The river continuum concept. *Canadian Journal of Fisheries and Aquatic Sciences*, 37, 130-137.

- Vazzoler, A.E.A.M. (1981). *Manual de métodos para estudos biológicos em populações de peixes. Reprodução e crescimento*. Brasília, Brazil: Conselho Nacional de Desenvolvimento Científico e Tecnológico.
- Villares Junior, G.A., Gomiero, L.M., & Goiten, R. (2011). Biological aspects of *Schizodon nasutus* Kner, 1858 (Characiformes, Anostomidae) in the low Sorocaba river basin, São Paulo state, Brazil. *Brazilian Journal of Biology*, 3, 763-770.
- Ward, J.V., & Stanford, J.A. (1983). The serial discontinuity concept of lotic ecosystems. In T. D. Fontaine & S. M. Barthell (Eds.), *Dynamics of lotic ecosystems* (pp. 347-356). Michigan, USA: Ann Arbor Scientific Publications.
- Ward, J.V., & Stanford, J.A. (1995). The serial discontinuity concept: extending the model to floodplain rivers. *Regulated Rivers Research and Management*, 10, 159-168.
- Weber, A.A., Nunes, D.M.F., Gomes, R.Z., Rizzo, E., Santiago, K.B., & Bazzoli, N. (2013). Downstream impacts of a dam and influence of a tributary on the reproductive success of *Leporinus reinhardtii* in São Francisco River. *Aquatic Biology*, 19, 195-200.
- Willis, S.C., Winemiller, K.O., & Lopez-Fernandez, H. (2005). Habitat structural complexity and morphological diversity of fish assemblages in a Neotropical floodplain river. *Oecologia*, 142, 284-295.
- Winemiller, K.O., & Rose, K.A. (1992). Patterns of life-history diversification in North American fishes: implications for population regulation. *Canadian Journal of Fisheries and Aquatic Sciences*, 49, 2196-2218.
- Zheng, Y., Niu, J., Zhou, Q., Xie, C., Ke, Z., Li, D., & Gao, Y. (2018). Effects of resource availability and hydrological regime on autochthonous and allochthonous carbon in the food web of a large cross-border river (China). *Science of the Total Environment*. 501-512.