



SHILAP Revista de lepidopterología

ISSN: 0300-5267

ISSN: 2340-4078

avives@orange.es

Sociedad Hispano-Luso-Americana de Lepidopterología
España

Scalercio, S.

Macroheterocera of a mixed Calabrian black pine-European
beech forest of Sila Mountains (Italy) (Insecta: Lepidoptera)

SHILAP Revista de lepidopterología, vol. 48, no. 192, 2020, October-, pp. 651-669

Sociedad Hispano-Luso-Americana de Lepidopterología
España

Available in: <https://www.redalyc.org/articulo.oa?id=45565782009>

- How to cite
- Complete issue
- More information about this article
- Journal's webpage in redalyc.org

redalyc.org

Scientific Information System Redalyc

Network of Scientific Journals from Latin America and the Caribbean, Spain and
Portugal

Project academic non-profit, developed under the open access initiative

Macroheterocera of a mixed Calabrian black pine-European beech forest of Sila Mountains (Italy) (Insecta: Lepidoptera)

S. Scalercio

Abstract

In this paper, we surveyed for the first time the Macroheterocera fauna of mixed forests, mainly favored by human activities, composed by *Pinus nigra laricio* Maire and *Fagus sylvatica* L., a largely artificial association of two tree species with very different ecology. We found 312 species representing a perfect mix of moth species found in pure forests with only few changes in the ranking of tree feeding species and with evidences of the natural evolution of most forest woodlots toward mixed European beech-silver fir forests. We added seven species to the fauna of Sila Mountains, one of them deserving more accurate taxonomic studies. Furthermore, we fixed some mistakes reported in literature for the Sila fauna.

KEY WORDS: Insecta, Lepidoptera, *Pinus nigra laricio*, *Fagus sylvatica*, Calabria, Italy.

I Macroeterocera di una foresta mista di pino nero di Calabria e faggio dei monti della Sila (Italia) (Insecta: Lepidoptera)

Riassunto

In questo lavoro si descrive per la prima volta la fauna a Macroeterocera di una foresta mista formata da *Pinus nigra laricio* Maire e *Fagus sylvatica* L., una associazione largamente artificiale di due specie di alberi con una ecologia molto differente, favorita dalle attività antropiche. Sono state raccolte 312 specie che rappresentano una perfetta miscela dei Macroeterocera trovati nelle foreste pure, con piccoli cambiamenti solo nei rapporti di abbondanza di alcune specie troficamente legate agli alberi, e che mostrano evidenze di una naturale evoluzione di alcune porzioni di foresta verso una foresta mista di faggio e abete bianco. Si aggiungono sette specie alla fauna della Sila delle quali una merita approfondimenti tassonomici. Vengono corretti alcuni errori presenti in lavori dedicati alla fauna dei monti della Sila.

PAROLE CHIAVE: Insecta, Lepidoptera, *Pinus nigra laricio*, *Fagus sylvatica*, Calabria, Italia.

Los Macroheterocera de un bosque mixto de pino negro de Calabria y haya de los montes de Sila (Italia) (Insecta: Lepidoptera)

Resumen

En este trabajo se describe, por primera vez, la fauna de Macroheterocera de un bosque mixto de *Pinus nigra laricio* Maire y *Fagus sylvatica* L., una asociación largamente artificial de dos especies de árboles con una ecología muy diferente, favorita de la actividad antrópica. Se han recogido 312 especies que representan una perfecta mezcla

de Macroheterocera encontradas en bosque puro, sólo con pequeños cambios en relación con la abundancia de algunas especies tróficamente asociadas a los árboles y muestran evidencias de una natural evolución de algunas porciones de bosque mixto de haya y abeto blanco. Se añaden siete especies a la fauna del Sila, de los que una merecen mención taxonómica. Se corrigen algunos errores presentes en trabajos anteriores dedicados a la fauna de los montes de Sila.

PALABRAS CLAVE: Insecta, Lepidoptera, *Pinus nigra laricio*, *Fagus sylvatica*, Calabria, Italia.

Introduction

In Sila Mountains (Calabria, southern Italy) forest cover above 1,000 meters of altitude is mainly composed by *Pinus nigra* subsp. *laricio* Maire and *Fagus sylvatica* L. These tree species have a very different ecology and growth in very different edaphic conditions (NICOLACI *et al.*, 2014). However, natural and anthropogenic perturbations have greatly complicated the relationships between these plants and in some places created mixed forests which are actually an artifact and are naturally evolving towards beech forests (NICOLACI *et al.*, 2014). In some cases very old pine woodlots growth near the beech forest (PLUTINO *et al.*, 2018).

Previous studies in southern Italy described moth communities inhabiting pure beech (INFUSINO & SCALERCIO, 2018a) and pine (SCALERCIO & GRECO, 2018) forests allowing us to easily recognize moths preferably associated to one of this forest type, not only those linked to the presence of dominant trees because of foodplant for their larvae but also those favored by more complex ecological relationships. Anyway, species trophically linked to the canopy layer are the most representative of these forest types. Beech forests inhabit a well characterized moth fauna in southern Italy, enriched by the presence of several species of great biogeographic and conservation interest (INFUSINO *et al.*, 2016; INFUSINO & SCALERCIO, 2018). The most characteristic is *Operophtera fagata* (Scharfenberg, 1805) (Geometridae) very abundant and present everywhere the beech growths, but also *Watsonalla cultraria* (Fabricius, 1775) (Drepanidae) and *Ennomos quercinaria* (Hufnagel, 1767) (Geometridae) are strictly linked to this forest type (INFUSINO & SCALERCIO, 2018). Calabrian black pine forests inhabit a very different moth fauna, also very interesting from a biogeographic and conservation point of view. The most characteristic species are *Thaumetopoea pityocampa* ([Denis & Schiffermüller], 1775) (Notodontidae), *Pennitera firmata* (Hübner, [1822]) and *Eupithecia indigata* (Hübner, [1813]) (Geometridae) all with larvae feeding on *Pinus* and commonly found in this forest type (SCALERCIO & GRECO, 2018), to which can be linked also *Dendrolimus pini* (Linnaeus, 1758) (Lasiocampidae) and *Sphinx pinastri* (Linnaeus, 1758) (Sphingidae) with larvae feeding also on other conifers (BERTACCINI *et al.*, 1995).

In this study we explored composition and diversity of moths in such mixed forests to provide a dataset useful to carry out deep ecological investigations on the relationships between biocoenoses that are potentially very different and therefore forced to coexist in a given area. This study assumes a particular relevance as we described for the first time a moth community resulting from a seminatural habitat of which evolutionary trajectory was largely determined by human activities.

Material and methods

The study area was located at the western margin of the Sila Mountains, Calabria, South Italy (Fig. 1). In order to minimize the effects of any variable linked to large spatial scales, we selected an area of approx. 7 square kilometers only, where pine and beech forests are strictly intermingled and, in some places, equally compose the tree layer. Within this area we selected three localities and in each of them we selected one stand with pine dominant, one with beech dominant, and one mixed for a total of nine stands (Table 1).

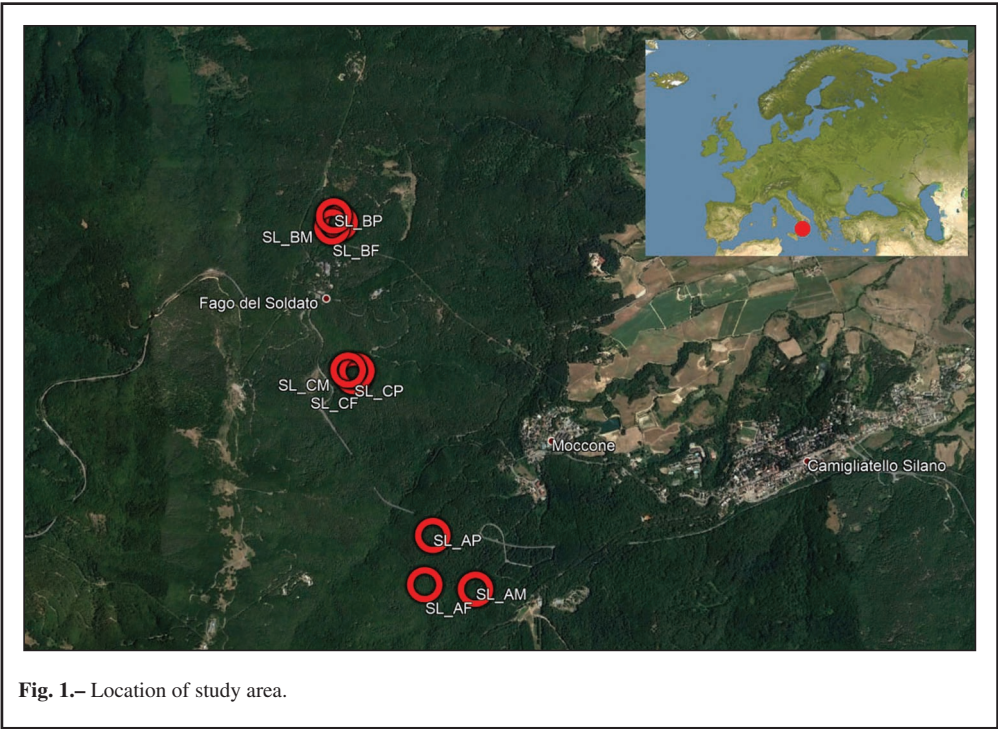


Fig. 1.– Location of study area.

Table 1.– Synthetic description of sampled stands.

Locality	Stand	Concise description	Coordinates (lat., long)	Altitude (m a.s.l.)
Vallone Tasso	SL_AP	Pine dominant	39.3359N, 16.4151E	1410
Vallone Tasso	SL_AM	Mixed stand	39.3323N, 16.4185E	1375
Vallone Tasso	SL_AF	Beech dominant	39.3328N, 16.4142E	1405
Fago del Soldato	SL_BP	Pine dominant	39.3569N, 16.4079E	1405
Fago del Soldato	SL_BM	Mixed stand	39.3565N, 16.4084E	1400
Fago del Soldato	SL_BF	Beech dominant	39.3561N, 16.4078E	1395
Serra Cannile	SL_CP	Pine dominant	39.3465N, 16.4091E	1435
Serra Cannile	SL_CM	Mixed stand	39.3468N, 16.4093E	1435
Serra Cannile	SL_CF	Beech dominant	39.3469N, 16.4086E	1430

One UV LED light trap (INFUSINO *et al.*, 2017a) was positioned in selected stands twice per month from May to November 2018, and precisely 9 and 17-V, 7 and 12-VI, 9 and 16-VII, 6 and 13-VIII, 3 and 10-IX, 1 and 8-X, and 8 and 14-XI. One additional trapping night was carried out the 24-XI-2017. Trapping nights were chosen according to weather conditions favorable to the activity of moths, i.e. with low moonlight, low wind speed, temperature near to the mean of the period, with no or light rain.

Specimens has been identified at species level and counted in laboratory. Some specimens were dissected and identified on the basis of genitalia. Few specimens were submitted to DNA barcoding following the Canadian Centre for DNA Barcoding protocol (http://www.boldsystems.org/index.php/resources/handbook?chapter=1_gettingstarted.html), and sequences has been deposited in the

Barcoding of Life Database (BOLD) platform. Nomenclature follows KARSHOLT & NIEUKERKEN (2013). Voucher specimens are deposited in the Lepidoptera Collection of the Research Centre for Forestry and Wood, Rende, Italy.

Results and discussions

COMMUNITY COMPOSITION

We found 11,967 specimens belonging to 312 species (Appendix 1). The family of Noctuidae was the most species rich, but Geometridae were largely the most abundant (Table 2). Remarkable was the high richness of Notodontidae, trophically related to deciduous trees, and the low richness of Erebidae, mostly represented here by lichenophagous taxa. The thirteen most abundant species represent the 50% of the total abundance, whilst 73 species were singletons and 29 doubletons (Fig. 2). The most abundant species was *Operophtera fagata* ($n=1313$), characteristic for beech forests, followed by *Alcis repandata* ($n=722$), common in mountain forests, *Lymantria monacha* ($n=539$), usually associated to beeches, and *Dendrolimus pini* ($n=398$), associated to conifer woodlots.

Table 2.– Number of species and individuals belonging to moth families collected in a mixed pine-beech forest of the Sila Mountains.

Family	Species	Individuals
Geometridae	120	6,533
Noctuidae	134	3,532
Erebidae	25	1,005
Notodontidae	16	115
Lasiocampidae	4	448
Drepanidae	4	176
Nolidae	3	24
Sphingidae	2	55
Limacodidae	1	73
Cossidae	1	3
Endromiidae	1	1
Brahmaeidae	1	2
TOTAL	312	11,967

Eight species ($n=2,237$), representing the 18.7% of the whole community, are strictly linked to the dominant tree species, but with those linked to beeches (*Opeophtera fagata*, *Ennomos quercinaria*, *Watsonalla cultraria*, *Cyclophora linearia*) more abundant ($n=1806$) than those feeding on pines ($n=431$), namely, listed according to their abundance, *Pennithera firmata*, *Eupithecia indigata*, *Thaumetopoea pityocampa*, and *Panolis flammea*. This can be due to the climatic and edaphic conditions of the study area which tend to be more favorable to the beech than to the pine as demonstrated by the presence of beech renewal also in pine-dominated sites that probably will tend to naturally evolve towards a beech forest (NICOLACI *et al.*, 2014), explaining also the absence of pine feeding moths among the top four species.

In pure Calabrian black pine forests SCALERCIO & GRECO (2018) reported 11 species with conifer feeding larvae. In mixed forests we found all these species, three of which primarily feeding on *Abies alba* Mill., two on other conifers, *Lymantria monacha* feeding primarily on beeches, and *Eupithecia subfuscata*, a species erroneously reported as a conifer feeder as it is polyphagous on several herbaceous plants (MIRONOV, 2003). However, the abundance of pine feeding species was quite different in pure forests as *T. pityocampa* and *P. flammea* were more abundant than in the mixed forest (Fig. 3). Although comparisons of moth abundances between different years can be affected by their

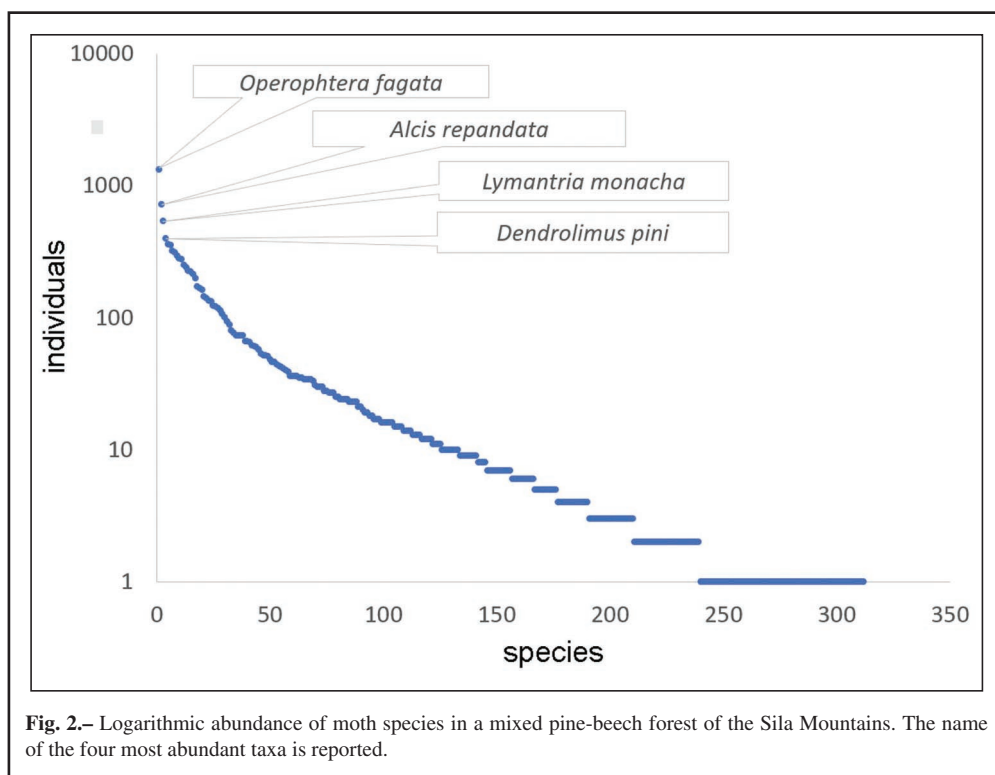


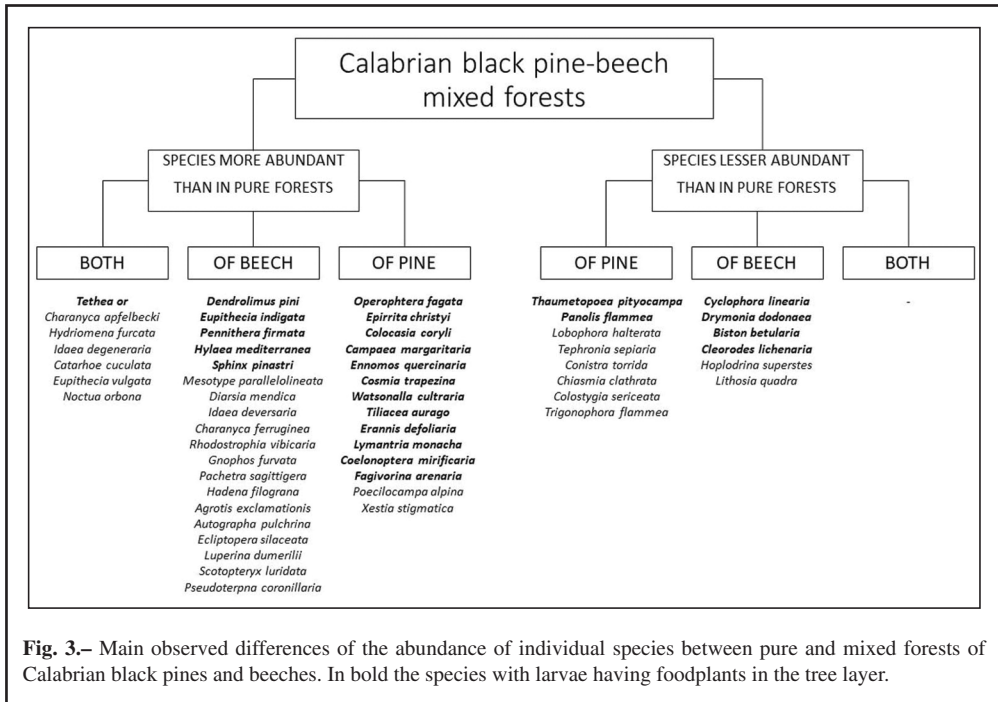
Fig. 2.– Logarithmic abundance of moth species in a mixed pine-beech forest of the Sila Mountains. The name of the four most abundant taxa is reported.

natural population dynamic (BERRYMAN, 1996), we can in any case argue that probably *T. pityocampa* in the studied mixed forest can be disadvantaged by lower temperatures and greater canopy shadowing than in pure pine forests, both known to be detrimental for larval development (BUFFO *et al.*, 2007).

In mixed forests we found all the species typically linked to pure beech forests previously observed in the Calabria region (INFUSINO & SCALERCIO, 2018a), with small changes of their ranking. *O. fagata* was always the most abundant, whilst only *C. linearia* showed a significantly lower abundance (Fig. 3). In definitive, in mixed forests we found a perfect mix of the species trophically linked to the pure forests, with adjustment of their abundance according to local abiotic parameters. Interestingly we found five species that we can consider characteristics of the silver fir woodlots of the Serre Mountains (INFUSINO & SCALERCIO, 2018b), namely *Thera britannica*, *T. variata*, *Peribatodes secundaria*, *Pungeleria capreolaria*, and *Macaria liturata*. These species, feeding on *Abies alba*, cannot be considered as occasionally present in the study area because we observed young silver fir trees in beech woodlots. However, their presence led us to suppose a natural evolution of the forest cover, at least in some places and in absence of perturbations, towards a mixed forest with *Abies alba* Mill. and *Fagus sylvatica* because of edaphic and microclimatic conditions, a forest habitat of community interest listed in the Habitat Directive (9220* Apennine beech forests with *Abies alba* and beech forests with *Abies nebrodensis* (Lojac) Mattei).

We found that several species with larvae trophically linked to the undergrowth flora (e.g. *Mesotype parallelolineata*, *Diarsia mendica*, *Gnophos furvata*) were more abundant in mixed than in beech forests (Fig. 3). This is probably due to the higher cover and diversity of herbs and shrubs growing in pine than in beech forests that is partially preserved in mixed forests. On the opposite, the more mesophilic microclimate of mixed forests compared to pine woodlots led to a strong decrease of

thermophilic species such as *Tephronia sepiaria* and *Colostygia sericeata* (Fig. 3). Mixed forests appeared to be the optimal habitat for seven species that here were more abundant than in both pure forests (Fig. 3). It is also interesting to underline that no species was lesser abundant in mixed than in both pure forest types prevailing in mixed forests an additive process for the fauna.



Among species found with few individuals a large ecologically homogeneous group is composed by *Cyclophora ruficiliaria*, *C. porata*, *C. suppunctaria*, *Adactylotis contaminaria*, *Catocala nymphagoga*, and *Lasiocampa quercus* feeding mainly on *Quercus* that likely are sporadically present in the surroundings of sampled sites. With clear affinity to warmer places are *Xanthia ruticilla*, *Rhodostrophia calabra*, *Hypena lividalis*, *Agrotis trux*, *Synopsis sociaria*, and *Trigonophora flammea*, the last of which has been found in more sites and with more individuals in pure pine forests (SCALERCIO & GRECO, 2018).

We recognized 34 ubiquitous species composing the 10.9% of the total abundance. Most abundant were *Peribatodes rhomboidaria* ($n=360$), *Noctua pronuba* ($n=214$) and *Idaea degeneraria* ($n=141$), accompanied by several species belonging to the genera *Agrotis*, *Noctua*, *Mythimna*, *Idaea* and *Scopula*.

SEASONAL CHANGES IN COMMUNITY COMPOSITION

In April dominant species were *Cerastis rubricosa*, *Orthosia cerasi* and *O. incerta* (Fig. 4), accompanied by some individuals of *O. gothica* and *Panolis flammea*, few overwintering *Conistra vaccinii* and *C. rubiginea*, and other early-spring active species. Remarkable was the presence of several *O. populeti* in areas where some trees of *Populus tremula* are present. As the season proceeded, *Eupithecia indigata*, *Agrotis cinerea* and *Colocasia coryli* replaced previously dominant species, some of which are still present with few individuals. *Diarsia mendica* characterized late spring communities dominated also by some species that we found for a long period such as *Peribatodes rhomboidaria* and

Epirrhoe galiata. The highest species richness was found during the first half of the summer when most abundant species were *Fagivorina arenaria*, showing a long fly period, and *Dendrolimus pini* that was among the most abundant also in mid-Summer together with *Lymantria monacha* and *Ennomos quercinaria* (Fig. 4). Communities sampled in September were characterized by *Mesotype parallelolineata* and started to be abundant also *Pennithera firmata* that was the dominant species in October with *Tiliacea aurago*. Late Autumn was characterized by *Epirrita christyi* and by *Operophtera fagata*, the most abundant species of mixed Calabrian black pine-beech forest (Fig. 4).

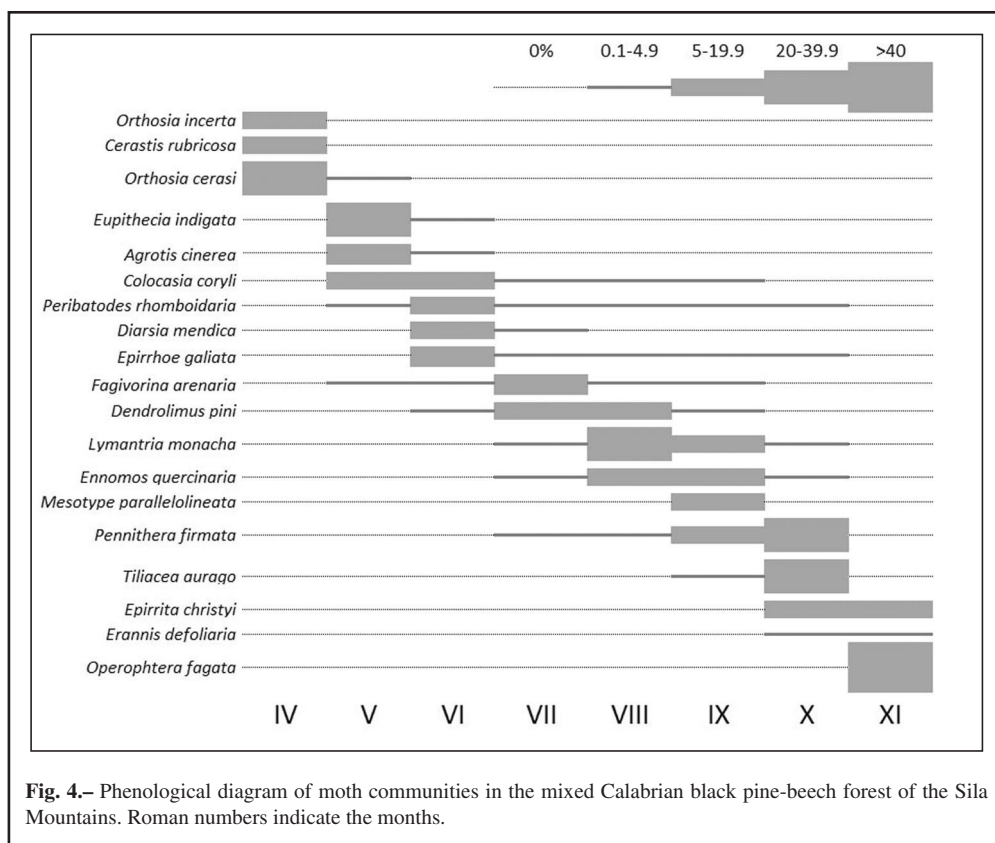


Fig. 4.– Phenological diagram of moth communities in the mixed Calabrian black pine-beech forest of the Sila Mountains. Roman numbers indicate the months.

FAUNISTIC INSIGHTS

In the study area we confirmed the presence of some very interesting species, known in the Peninsular Italy only for Sila Mountains or in very few additional localities. *Acossus terebra* was recently confirmed in only two localities (SCALERCIO & GRECO, 2018; LEONETTI *et al.*, 2019) 40 years after the first finding (PARENZAN, 1982). Our new findings in the western borders of the Sila Grande, the northern part of the Sila Mountains, significantly extended the range of this species as previous localities were located near the eastern (SCALERCIO & GRECO, 2018) and northern (PARENZAN, 1982; LEONETTI *et al.*, 2019) borders of this geographic area. Very interesting were also the following species: *Alsophila aceraria*, known in Calabria only in the study area (GRECO *et al.*, 2018); *Itame messapiaria*, endemic of the Sila, found in several places above the 1100 meters of altitude; *Metachrostis dardouini*, rare in the Alps and previously known in only two localities of the

Calabria region and in few additional localities of the Apennines (ZANGHERI, 1963; PARENZAN & PORCELLI, 2006); *Dichagyris (Dichagyris) signifera*, in Italy known only for the Alps and the Sila Mountains (SCALERCIO & GRECO, 2018), but recently found also in the Aspromonte Massif (locality Tre Limiti, 25-VII-2018, Francesco Parisi, Elvira Castilione and Francesco Manti legit); *Eupithecia indigata*, characteristic species for Calabrian black pine forests known with certitude in Italy only for the Alps and the Calabria region (MIRONOV, 2003; SCALERCIO & GRECO, 2018).

Although recent studies significantly improved the knowledge on the moth fauna of the Sila Mountains (SCALERCIO & GRECO, 2018; LEONETTI *et al.*, 2019), we added 7 species not recorded so far: *Eumannia lepraria* (Rebel, 1909), *Hydrelia flammeolaria* (Hufnagel, 1767), *Pasiphila rectangulata* (Linnaeus, 1758), and *Polyphaenis sericata* (Esper, 1787) previously found in few Calabrian localities; *Eupsilia transversa* (Hufnagel, 1766) and *Noctua orbona* (Hufnagel, 1766) not found southward of the Polino Massif so far; *Autophila (Autophila) cfr. dilucida* (Hübner, [1808]), found in only one specimen that showed a great COI divergence (3.53%) (BOLD sequence ID: BCLEP459-18) from the other European populations belonging to this species, deserving deep taxonomic investigations.

In this paper we also correct some mistakes present in literature concerning the fauna of Sila Mountains. *Ligdia adustata* has been erroneously reported for Vivaio Sbanditi (INFUSINO *et al.*, 2017), these specimens belonging to *Lomaspilis marginata*. *Pterostoma palpina* has not been found in Fallistro and Vivaio Sbanditi (LEONETTI *et al.*, 2019), these records refer to *Poecillocampa alpina*. *Apamea ferrago* has been erroneously listed in LEONETTI *et al.* (2019), but these data refer to *Mythimna ferrago*. *Mesogona oxalina* is absent in the Sila as the records in SCALERCIO & GRECO (2018) must be attributed to *M. acetosellae*. *Dryobotodes eremita* has been erroneously reported for the locality Fossia (LEONETTI *et al.*, 2019), the correct name for these specimens is *Hada plebeja*. *Scotopteryx mucronata* reported in LEONETTI *et al.* (2019) is *S. chenopodiata*.

Conclusions

In this paper we described the moth community of mixed Calabrian black pine-European beech forests, analyzing the community from a functional point of view. We found that mixed Calabrian black pine-beech forests of Sila Mountains inhabit a perfect mix of moth species characteristic of the pure forest types, but probably this is only a temporary situation. Based on observed moth species and their distribution, we can corroborate the natural evolution of the mixed pine-beech forests of anthropogenic origin towards beech forests associated to silver fir in most humid and cold places as predicted by NICOLACI *et al.* (2014). In fact, we found evidences that moth species usually found in beech forests are more common and diverse than those having functional relationships with Calabrian black pines, and that a relevant portion of species characteristic of silver fir forests have been found. Furthermore, this study added seven species to the fauna of the Sila Mountains, underlying also the presence of taxa that deserve accurate taxonomic studies.

Acknowledgements

I would like to thank Silvia Greco, Francesco Leonetti, Annamaria Ienco and Carlo Di Marco for their help in field work. I kindly thank the Sila National Park for the collecting permit. The work was partially supported by the Project REFORM SUMFOREST.

BIBLIOGRAPHY

- BERRYMAN, A. A., 1996.— What causes population cycles of forest Lepidoptera?— *Trends in Ecology & Evolution*, **11**(1): 28-32.
- BERTACCINI, E., FIUMI, G. & PROVERA, P. 1995.— *Bombici e Sfingi d'Italia (Lepidoptera Heterocera)*. **1**: 248 pp. Natura, Giuliano Russo Ed., Monterenzio.

- BUFFO, E., BATTISTI, A., STASTNY, M. & LARSSON, S., 2007.– Temperature as a predictor of survival of the pine processionary moth in the Italian Alps.– *Agricultural and Forest Entomology*, **9**(1): 65-72.
- GRECO, S., IENCO, A., INFUSINO, M., LEONETTI, F. L. & SCALERCIO, S., 2018.– New records of moths elucidate the importance of forests as biodiversity hot-spots in Central Mediterranean landscapes (Lepidoptera).– *Redia*, **101**: 147-154.
- INFUSINO, M., GRECO, S., TURCO, R., BERNARDINI, V. & SCALERCIO, S., 2016.– Managed mountain forests as diversity reservoirs in Mediterranean landscapes: new data on endemic species and faunistic novelties of moths.– *Bulletin of Insectology*, **69**(2): 249-258.
- INFUSINO, M., BREHM, G., DI MARCO, C. & SCALERCIO, S., 2017a.– Assessing the efficiency of UV LEDs as light sources for sampling the diversity of macro-moth.– *European Journal of Entomology*, **114**: 25-33.
- INFUSINO, M., LUZZI, G. & SCALERCIO, S. 2017b.– I macrolepidotteri notturni dell'Arboreto Sbanditi, Area MAB-UNESCO, Parco Nazionale della Sila (Calabria, Italia).– *Memorie della Società Entomologica Italiana*, **94**(1-2): 137-153.
- INFUSINO, M. & SCALERCIO, S., 2018a.– The importance of beech forests as reservoirs of moth diversity in Mediterranean Basin (Lepidoptera).– *Fragmenta Entomologica*, **50**(2): 161-170.
- INFUSINO, M. & SCALERCIO, S., 2018b.– The Macrolepidoptera Heterocera of silver fir woodlands in the Serre Mountains (Calabria, Southern Italy).– In A. ZILLI (ed.). *Lepidoptera Italica, Lepidoptera research in areas with high biodiversity potential in Italy*, **2**: 376-405. Natura Edizioni Scientifiche, Bologna.
- KARSHOLT, O. & NIEUKERKEN, E. J. VAN, 2013.– Lepidoptera, Moths.– *Fauna Europaea* version 2017.06. Available from <https://fauna-eu.org>.
- LEONETTI, F. L., GRECO, S., IENCO, A. & SCALERCIO, S., 2019.– Lepidopterological fauna of *Alnus glutinosa* (L.) Gaertn., forests in the Sila Massif (southern Italy) (Insecta: Lepidoptera).– *SHILAP Revista de lepidopterología*, **47**(187): 535-556.
- MIRONOV, L., 2003.– Larentiinae II (Perizomini and Eupitheciini).– In A. HAUSMANN (ed.). *The Geometrid Moths of Europe*, **4**: 464 pp. Apollo Books, Stenstrup.
- NICOLACI, A., TRAVAGLINI, D., MENGUZZATO, G., NOCENTINI, S., VELTRI, A. & IOVINO, F., 2014.– Ecological and anthropogenic drivers of Calabrian pine (*Pinus nigra* JF Arn. ssp. *laricio* (Poirét) Maire) distribution in the Sila mountain range.– *Forest-Biogeosciences and Forestry*, **8**(4): 497.
- PARENZAN, P., 1982.– Bombyces e Sphinges (Lepid. - Heterocera) dell'Italia meridionale (addenda).– *Entomologica*, **17**: 103-125.
- PARENZAN, P. & PORCELLI, F., 2006.– I macrolepidotteri italiani. Fauna Lepidopterorum Italiae (Macrolepidoptera).– *Phytophaga*, **15**(2005-2006): 5-391.
- PLUTINO, M., POLLASTRINI, M., AVOLIO, S. & BERNARDINI, V., 2018.– Tree inventory data of *Pinus nigra* J. F. Arnold subsp. *calabrica* (Poir.) Maire in southern Italy.– *Annals of Silvicultural Research*, **42**(1): 43-45.
- SCALERCIO, S. & GRECO, S., 2018.– Heterocera fauna of the Calabrian black pine forest, Sila Massif (Italy) (Insecta: Lepidoptera).– *SHILAP Revista de lepidopterología*, **46**(183): 455-472.
- ZANGHERI, S., 1963.– Considerazioni sulla fauna Lepidotterologica dei massicci montani della Calabria.– *Archivio Botanico e Biogeografico Italiano*, **39**, 4a serie, **8**(4): 1-23.

S. S.

Council for agricultural research and economics
Research Centre for Forestry and Wood
Via Settimio Severo, 83
I-87036 Rende, Cosenza
ITALIA / ITALY
E-mail: stefano.scalercio@crea.gov.it
<https://orcid.org/0000-0002-5838-1315>

(Recibido para publicación / Received for publication 3-IV-2020)

(Revisado y aceptado / Revised and accepted 12-V-2020)

(Publicado / Published 30-XII-2020)

ANEXO

	SL_AP	SL_BP	SL_CP	SL_AM	SL_BM	SL_CM	SL_AF	SL_BF	SL_CF	TOTAL	Phenology
<i>Operophtera fagata</i> (Scharfenberg, 1805)	390	35	109	288	73	107	180	53	78	1313	XI
<i>Alcis repandata</i> (Linnaeus, 1758)	118	38	36	110	90	53	81	141	55	722	VII-VIII
<i>Lymantria monacha</i> (Linnaeus, 1758)	14	5	15	145	17	40	249	9	45	539	VII-X
<i>Dendrolimus pini</i> (Linnaeus, 1758)	62	35	42	73	56	28	46	10	46	398	VI-IX
<i>Peribatodes rhomboidaria</i> (Denis & Schiffermüller, 1775)	30	51	26	28	66	39	39	47	34	360	V-X
<i>Ennomos quercinaria</i> (Hufnagel, 1767)	11	12	6	96	23	64	82	38	24	356	VII-X
<i>Colocasia coryli</i> (Linnaeus, 1758)	13	18	12	89	27	22	94	24	19	318	V-IX
<i>Campaea margaritaria</i> (Linnaeus, 1767)	11	6	10	75	23	37	88	36	25	311	V-X
<i>Pemithera firmata</i> (Hübner, [1822])	90	16	52	22	41	31	13	13	13	291	VII-X
<i>Epirrhoe gallata</i> (Denis & Schiffermüller, 1775)	46	33	37	18	36	24	16	29	41	280	VI-X
<i>Fagivorina arenaria</i> (Hufnagel, 1767)	13	8	17	76	21	32	69	26	16	278	V-IX
<i>Idaea aversata</i> (Linnaeus, 1758)	9	18	16	35	22	37	41	36	37	251	VI-IX
<i>Epirrita christyi</i> (Allen, 1906)	34	15	20	50	30	23	24	18	25	239	X-XI
<i>Eilema lurideola</i> (Zincken, 1817)	11	14	7	61	43	11	25	29	24	225	VII-VIII
<i>Diarisia mendica</i> (Fabricius, 1775)	25	11	6	33	32	9	38	52	16	222	VI-VII
<i>Noctua pronuba</i> Linnaeus, 1758	12	8	21	47	11	16	58	18	23	214	IV-X
<i>Cosmia (Calymnia) trapezina</i> (Linnaeus, 1758)	8	2	5	25	31	48	27	33	19	198	VI-X
<i>Charanyca (Rusina) apfelbecki</i> (Rebel, 1901)	5	28	22	2	31	15	3	41	25	172	VI-VII
<i>Tiliacea aurago</i> (Denis & Schiffermüller, 1775)	6	5	7	20	25	41	17	31	15	167	IX-X
<i>Scotopteryx luridata</i> (Hufnagel, 1767)	25	39	15	13	32	6	4	16	11	161	VI-VII
<i>Pachetra sagittigera</i> (Hufnagel, 1766)	15	29	24	3	22	9	7	13	23	145	V-VI
<i>Idaea degeneraria</i> (Hübner, [1799])	6	24	9	10	22	8	31	21	10	141	V-VIII, X
<i>Apamea monoglyphia</i> (Hufnagel, 1766)	11	4	3	40	9	9	39	9	11	135	VI-VIII
<i>Orthosia (Monina) cerasi</i> (Fabricius, 1775)	8	9	10	40	23	10	23	4	6	133	IV-V
<i>Agrotis segetum</i> (Denis & Schiffermüller, 1775)	6	0	3	32	30	6	15	16	15	123	V-VII, X
<i>Mesotrype paralleloleinea</i> (Retzius, 1783)	36	16	14	5	13	10	10	9	8	121	IX-X
<i>Scotopteryx angularia</i> (de Villers, 1789)	12	3	13	6	22	13	6	19	24	118	VII-VIII
<i>Wasonalla cultraria</i> (Fabricius, 1775)	8	14	5	17	19	8	10	26	6	113	V-IX
<i>Idaea deversaria</i> (Herrich-Schäffer, 1847)	9	14	6	7	31	4	4	24	7	106	VI-VII
<i>Cosmorhoe ocellata</i> (Linnaeus, 1758)	12	11	15	4	11	12	8	16	12	101	V-IX
<i>Eupithecia indigata</i> (Hübner, [1813])	15	13	11	2	23	16	4	2	7	93	V-VI

<i>Orthosia (Orthosia) incerta</i> (Hufnagel, 1766)	4	6	8	18	10	8	13	10	11	88	IV
<i>Hoplodrina octogenaria</i> (Goeze, 1781)	11	6	4	11	15	6	13	11	3	80	VI-VIII
<i>Peridroma saucia</i> (Hübner, [1808])	8	4	4	10	16	8	10	9	8	77	V-VII, IX-X
<i>Apoda limacodes</i> (Hufnagel, 1766)	2	3	0	21	9	7	13	8	10	73	VI-VIII
<i>Erannis defoliaria</i> (Clerck, 1759)	6	3	4	14	8	4	21	7	6	73	X-XI
<i>Pseudoterna coronillaria</i> (Hübner, [1817])	5	9	16	2	7	5	2	11	16	73	VI-VIII, X
<i>Xestia (Megasema) triangulum</i> (Hufnagel, 1766)	15	5	0	25	9	2	6	9	2	73	VI-VIII
<i>Hypena proboscidalis</i> (Linnaeus, 1758)	4	7	5	9	11	1	9	13	7	66	VI-X
<i>Charanyca (Rusina) ferruginea</i> (Esper, 1785)	9	7	4	13	11	3	10	7	2	66	VII
<i>Hylaea mediterranea</i> Sihvonon, Skou, Flamigni, Fiumi & Hausmann, 2014	6	5	9	5	7	8	10	5	10	65	VI-VII, IX-X
<i>Callitarea pudibunda</i> (Linnaeus, 1758)	2	5	0	9	7	8	16	4	11	62	V-VI
<i>Tethea or</i> ([Denis & Schiffmüller], 1775)	9	3	5	8	5	9	4	11	7	61	V-IX
<i>Amphipyra (Amphipyra) tragopoginis</i> (Clerck, 1759)	11	5	9	6	11	6	6	2	4	60	VI-X
<i>Gandaritis pyraliata</i> ([Denis & Schiffmüller], 1775)	7	13	5	2	5	4	1	13	7	57	VII
<i>Agrotis exclamatoris</i> (Linnaeus, 1758)	3	3	8	19	10	1	3	4	2	53	VI
<i>Hydriomena furcata</i> (Thunberg, 1784)	3	4	1	24	0	2	12	3	3	52	VII
<i>Cerastis rubricosa</i> ([Denis & Schiffmüller], 1775)	21	4	1	2	11	9	2	1	1	52	IV
<i>Thera britannica</i> (Turner, 1925)	4	3	5	10	3	7	8	5	6	51	V-VI, X
<i>Noctua interposita</i> (Hübner, 1790)	4	0	1	3	3	12	11	3	11	48	VI-IX
<i>Sphinx pinastri</i> (Linnaeus, 1758)	6	3	1	6	5	3	8	5	9	46	VI-VIII
<i>Poecilocampa alpina</i> (Frey & Wulschlegel, 1874)	3	2	2	10	3	4	13	4	5	46	XI
<i>Colostygia pectinataria</i> (Knoch, 1781)	8	1	0	8	2	4	7	7	7	44	VII-VIII
<i>Orthosia (Semiophora) gothica</i> (Linnaeus, 1758)	3	9	5	5	10	2	1	7	1	43	IV
<i>Hadena (Hadena) filigrana</i> (Esper, 1788)	4	10	5	0	15	1	0	3	4	42	VI
<i>Eupithecia vulgata</i> (Haworth, 1809)	1	5	5	2	3	7	2	4	12	41	VI
<i>Aplocera plagiatia</i> (Linnaeus, 1758)	4	7	6	3	9	3	1	6	1	40	V-VII, IX-X
<i>Xestia (Xestia) stigmatica</i> (Hübner, [1813])	6	2	4	2	6	6	1	10	2	39	VIII-IX
<i>Agrochola (Leptologia) macilenta</i> (Hübner, [1809])	8	0	1	9	7	2	3	3	3	36	X-XI
<i>Opisthograptis luteolata</i> (Linnaeus, 1758)	7	6	5	2	2	2	6	2	4	36	VI-IX
<i>Hoplodrina ambigua</i> ([Denis & Schiffmüller], 1775)	0	2	4	11	5	2	6	0	6	36	VI
<i>Spodoptera exigua</i> (Hübner, [1808])	0	1	2	17	8	1	0	6	1	36	VII, X
<i>Catarhoe cuculata</i> (Hufnagel, 1767)	2	6	11	2	6	2	0	4	2	35	VI
<i>Oligia versicolor</i> (Borkhausen, 1792)	0	2	3	4	5	8	3	8	2	35	VII
<i>Gnophos (Gnophos) furvata</i> ([Denis & Schiffmüller], 1775)	2	8	4	0	2	3	2	11	2	34	VII-VIII

<i>Conistra (Conistra) vaccinii</i> (Linnaeus, 1761)	6	1	1	5	6	6	3	4	2	34	IV, X-XI
<i>Stilbia fallae</i> Püngeler, 1918	3	9	5	1	9	0	0	5	2	34	VIII-IX
<i>Myhimna (Hyphilaria) l-album</i> (Linnaeus, 1767)	0	4	1	5	10	0	6	5	3	34	V-VI, VIII
<i>Aplocera praeformata</i> (Hübner, [1826])	5	12	7	0	2	3	0	0	4	33	VII
<i>Dysstroma truncata</i> (Hufnagel, 1767)	4	0	1	10	3	1	2	7	3	31	V-X
<i>Ptilodon capucina</i> (Linnaeus, 1758)	3	0	2	11	3	1	6	2	2	30	VI-VIII
<i>Celonoptera mirificaria</i> Lederer, 1862	4	1	1	5	4	3	2	5	5	30	VI-VIII
<i>Eilema caniola</i> (Hübner, [1808])	0	7	1	1	14	0	1	4	2	30	VI-VIII
<i>Ecliptopera silaceata</i> ([Denis & Schiffermüller], 1775)	3	0	1	2	0	0	19	2	1	28	VI-VIII
<i>Epirrhoe alternata</i> (Müller, 1764)	2	7	2	3	0	3	2	4	5	28	VI-IX
<i>Cyclophora (Cyclophora) puppillaria</i> (Hübner, [1799])	2	4	0	1	9	2	3	2	4	27	VI-VIII
<i>Hadena (Hadena) albimacula</i> (Borkhausen, 1792)	3	3	7	0	3	3	1	4	3	27	VI, VIII
<i>Oligia strigilis</i> (Linnaeus, 1758)	1	1	3	2	6	8	0	3	3	27	VI-VII
<i>Rhodostrophia vibicaria</i> (Clerck, 1759)	2	0	6	4	3	1	0	6	3	25	VII-VIII
<i>Noctua janthe</i> (Borkhausen, 1792)	1	0	1	3	3	4	5	6	2	25	VI-IX
<i>Cyclophora (Codonia) linearia</i> (Hübner, [1799])	2	2	1	4	3	3	4	4	1	24	V-VIII
<i>Thaumetopoea pityocampa</i> ([Denis & Schiffermüller], 1775)	2	7	5	0	2	3	5	0	0	24	VII-VIII
<i>Mesapamea secdella</i> Remm, 1983	2	0	2	4	1	4	3	2	6	24	VI-IX
<i>Noctua comes</i> Hübner, [1813]	2	4	1	2	4	1	2	2	6	24	VI-X
<i>Panolis flammea</i> ([Denis & Schiffermüller], 1775)	2	1	4	0	8	3	0	3	2	23	IV-V
<i>Ithome messapiaria</i> Sohn-Rethel, 1929	4	0	2	3	3	2	3	3	3	23	VI-VIII
<i>Agrotis cinerea</i> (Denis & Schiffermüller, 1775)	2	4	1	1	11	0	0	4	0	23	V-VI
<i>Polia nebulosa</i> (Hufnagel, 1766)	1	0	0	14	1	0	3	0	4	23	VI-VII
<i>Nothocasis rosariae</i> Scalercio, Infusino, Hausmann, 2016	3	4	0	2	4	2	0	4	2	21	IX-XI
<i>Lygephila cracca</i> ([Denis & Schiffermüller], 1775)	1	5	0	2	3	6	2	1	1	21	VI-IX
<i>Selenia lunularia</i> (Hübner, 1788)	1	1	2	3	2	4	3	2	2	20	V-VI, VIII-IX
<i>Colotois pennaria</i> (Linnaeus, 1761)	0	6	1	2	1	2	1	5	1	19	X-XI
<i>Caradrina (Paradrina) flavirena</i> Guenée, 1852	1	3	1	2	3	1	3	3	2	19	IV-VII, IX
<i>Arctia villica</i> (Linnaeus, 1758)	1	2	1	0	7	1	0	3	3	18	VI
<i>Conistra (Dasycampa) rubiginea</i> ([Denis & Schiffermüller], 1775)	2	2	2	2	1	4	1	3	1	18	IV-V, X-XI
<i>Colostygia olivata</i> ([Denis & Schiffermüller], 1775)	4	0	0	0	1	2	2	4	4	17	VII-IX
<i>Larentia clavaria</i> (Haworth, 1809)	2	4	0	3	2	2	0	4	0	17	X
<i>Mesapamea secdalis</i> (Linnaeus, 1758)	0	0	2	0	1	8	4	1	1	17	VI-IX
<i>Furcula furcula</i> (Clerck, 1759)	0	0	4	0	3	6	0	0	3	16	VI-VII

<i>Campitogramma bilineata</i> (Linnaeus, 1758)	3	1	1	2	2	2	2	3	0	16	VI-X
<i>Apamea syriaca</i> (Osthelder, 1933)	1	1	0	3	1	0	5	4	1	16	VI-VII
<i>Luperina dumerilii</i> (Duponchel, 1826)	1	6	1	0	7	0	1	0	0	16	IX
<i>Gymnoscelis ruffasciata</i> (Haworth, 1809)	1	1	3	1	4	0	1	2	3	16	VI-VII
<i>Xestia (Megasema) c-nigrum</i> (Linnaeus, 1758)	0	0	2	1	4	0	4	3	2	16	V-VIII
<i>Lycia hintaria</i> (Clerck, 1759)	1	0	1	1	2	6	1	1	2	15	IV-V
<i>Caradrina (Platyperigea) aspersa</i> Rambur, 1834	1	0	1	1	5	0	2	3	2	15	VI-VIII
<i>Nola confusalis</i> (Herrich-Schäffer, 1847)	0	0	0	12	1	1	1	0	0	15	V-VI
<i>Rhodometra sacraria</i> (Linnaeus, 1767)	0	2	2	5	1	1	0	3	1	15	IV, VIII-X
<i>Agriopsis marginaria</i> (Fabricius, 1776)	3	1	3	2	0	4	1	0	0	14	IV-V
<i>Charissa (Kentroglyphos) onustaria</i> (Herrich-Schäffer, 1852)	0	5	0	0	3	1	1	1	3	14	V-VI, IX-X
<i>Lomasipilis marginata</i> (Linnaeus, 1758)	0	3	1	0	2	1	0	3	4	14	VI-VIII
<i>Chersotis margaritacea</i> (Villers, 1789)	0	0	4	0	1	4	0	3	2	14	VII-IX
<i>Conisania (Luteohadena) luteago</i> [(Denis & Schiffermüller], 1775)	0	1	1	1	6	1	0	2	1	13	V-VI
<i>Conistra (Peperina) torrida</i> (Lederer, 1857)	1	0	3	0	3	2	3	1	0	13	IV, XI
<i>Orthosia (Monima) cruda</i> [(Denis & Schiffermüller], 1775)	3	2	0	0	5	1	2	0	0	13	IV
<i>Autographa gamma</i> (Linnaeus, 1758)	0	0	2	0	4	2	0	3	2	13	V-VII
<i>Peribatodes secundaria</i> [(Denis & Schiffermüller], 1775)	1	0	0	4	2	1	2	1	1	12	VI-IX
<i>Thera variata</i> [(Denis & Schiffermüller], 1775)	1	2	2	0	2	1	1	2	1	12	VI
<i>Xanthorhoe fluctuata</i> (Linnaeus, 1758)	0	2	1	2	2	0	1	2	2	12	V-VIII, X
<i>Dichagyris (Dichagyris) signifera</i> [(Denis & Schiffermüller], 1775)	0	1	1	0	2	2	0	5	1	12	VII
<i>Hoplodrina blanda</i> [(Denis & Schiffermüller], 1775)	0	1	1	1	1	3	2	2	1	12	VII-VIII
<i>Charissa (Charissa) obscurata</i> [(Denis & Schiffermüller], 1775)	0	2	0	0	1	5	0	2	1	11	VI, VIII
<i>Chesias nifata</i> (Fabricius, 1775)	0	2	0	2	2	0	1	4	0	11	IV-V
<i>Drymonia velitaris</i> (Hufnagel, 1766)	0	0	3	0	2	3	0	1	2	11	VI-VII
<i>Amphipyra (Amphipyra) pyramidea</i> (Linnaeus, 1758)	0	0	0	4	2	1	3	0	1	11	VII-X
<i>Autographa pulchrina</i> (Haworth, 1809)	3	0	0	2	0	0	3	1	1	10	VII
<i>Charanyca (Charanyca) trigrammica</i> (Hufnagel, 1766)	0	1	2	1	3	0	1	0	2	10	VI-VII
<i>Epilecta linogrisea</i> [(Denis & Schiffermüller], 1775)	1	1	2	0	1	1	0	3	1	10	VII-IX
<i>Hadena (Hadena) magnolii</i> (Boisduval, 1829)	2	4	0	0	1	0	0	2	1	10	V-VI
<i>Noctua fimbriata</i> (Schreber, 1759)	1	0	0	2	3	1	2	1	0	10	VII-IX
<i>Orthosia (Monima) populeti</i> (Fabricius, 1775)	0	0	0	0	0	2	0	0	8	10	IV
<i>Myhimna (Pseudaletia) unipuncta</i> (Haworth, 1809)	0	0	0	2	5	0	2	1	0	10	VI, VIII-X
<i>Noctua tirrenica</i> Biebing, Speidel & Hanigk, 1983	1	0	0	4	1	1	3	0	0	10	VI-IX

<i>Laotioe populi</i> (Linnaeus, 1758)	2	0	2	1	2	1	1	0	0	9	V, VII-VIII
<i>Eupithecia haworthiata</i> Doubleday, 1856	0	2	0	0	4	0	0	2	1	9	VI-VII
<i>Xanthorhoe montanata</i> (Denis & Schiffermüller), 1775	0	0	0	1	0	1	5	2	0	9	VI-VII
<i>Cryphia (Euthales) algae</i> (Fabricius, 1775)	0	2	1	0	1	1	0	2	2	9	VII
<i>Xanthia (Cirrhia) icteritia</i> (Hufnagel, 1766)	0	1	0	0	6	0	1	1	0	9	IX-X
<i>Caradrina (Paradrina) clavipalpis</i> Scopoli, 1763	0	3	1	1	1	1	1	1	0	9	VI-VIII
<i>Myhimna (Hyphilaria) albipuncta</i> (Denis & Schiffermüller), 1775	0	0	2	1	2	0	2	0	2	9	VI, IX
<i>Phlogophora meticulosa</i> (Linnaeus, 1758)	2	0	1	2	3	0	1	0	0	9	IV, VI-VII, IX
<i>Eupithecia subfuscata</i> (Haworth, 1809)	1	1	1	1	1	0	1	2	0	8	V-VI
<i>Pheosia tremula</i> (Clerck, 1759)	0	0	1	2	2	1	1	0	1	8	V, VIII
<i>Catocala fraxini</i> (Linnaeus, 1758)	0	1	3	1	1	0	2	0	0	8	IX-X
<i>Myhimna (Myhimna) vitellina</i> (Hübner, [1808])	0	0	1	0	0	1	5	0	1	8	V-VI
<i>Solitanea mariae</i> (Stauder, 1921)	0	1	0	1	2	0	2	1	0	7	VI-VIII
<i>Tephronia septaria</i> (Hufnagel, 1767)	4	0	0	0	1	0	0	1	1	7	VII-VIII
<i>Callimorpha dominula</i> (Linnaeus, 1758)	0	1	0	3	3	0	0	0	0	7	VII
<i>Eilema complana</i> (Linnaeus, 1758)	0	3	0	0	3	0	0	1	0	7	VI-VIII
<i>Chersotis rectangula</i> (Denis & Schiffermüller), 1775	0	1	0	2	1	1	1	0	1	7	VI-VIII
<i>Hadena (Hadena) bicurris</i> (Hufnagel, 1766)	0	0	2	1	2	0	0	0	2	7	VI-IX
<i>Litologia literosa</i> (Haworth, 1809)	0	0	0	0	1	0	2	4	0	7	VII
<i>Oligia latruncula</i> (Denis & Schiffermüller), 1775	0	1	0	0	1	3	0	2	0	7	VII
<i>Xestia (Xestia) baja</i> (Denis & Schiffermüller), 1775	0	0	1	1	1	0	0	2	2	7	VIII-IX
<i>Agrotis ipsilon</i> (Hufnagel, 1766)	0	0	0	1	0	2	4	0	0	7	V-VI, IX-X
<i>Noctua janthina</i> (Denis & Schiffermüller), 1775	0	0	0	0	1	2	2	1	1	7	VI-IX
<i>Stauropus fagi</i> (Linnaeus, 1758)	1	0	0	2	2	0	0	1	0	6	V-VII
<i>Chloroclysta siterata</i> (Hufnagel, 1767)	1	0	2	1	0	2	0	0	0	6	IV-V, IX-X
<i>Coenotepteria ablutaria</i> (Boisduval, 1840)	0	2	1	0	1	1	0	1	0	6	IV, X
<i>Pungeleria capreolaria</i> (Denis & Schiffermüller), 1775	3	0	0	1	0	0	2	0	0	6	IX-X
<i>Xanthorhoe vidanaei</i> Parenzan & Hausmann, 1994	1	0	0	1	0	1	0	2	1	6	VI-VII, IX
<i>Euxoa (Euxoa) nigricans</i> (Linnaeus, 1761)	0	0	0	0	3	1	0	1	1	6	VIII-IX
<i>Myhimna (Myhimna) conigera</i> (Denis & Schiffermüller), 1775	0	3	0	0	0	1	0	1	1	6	VII-VIII
<i>Xestia (Xestia) castanea</i> (Esper, 1798)	1	1	0	0	0	1	1	0	2	6	VIII-X
<i>Nycteola revayana</i> (Scopoli, 1772)	0	0	0	0	3	1	0	2	0	6	VI-VII, X
<i>Scopula (Calothysanis) imitaria</i> (Hübner, [1799])	0	1	0	1	0	1	0	3	0	6	VI-VII
<i>Crocallis elinguaris</i> (Linnaeus, 1758)	1	0	1	0	1	0	0	1	1	5	VIII-IX

<i>Megalycinia serraria</i> (A. Costa, 1882)	0	1	2	0	1	1	0	0	0	0	0	5	VIII-IX
<i>Menophra abruptaria</i> (Thunberg, 1792)	2	1	0	0	1	1	0	0	0	0	0	5	IV-VII
<i>Perizoma flavofasciata</i> (Thunberg, 1792)	0	1	0	0	2	0	0	1	1	5		5	VI
<i>Phigalia pilosaria</i> ((Denis & Schiffmüller), 1775)	0	0	1	1	0	1	2	0	0	0	5		IV
<i>Amphipyra</i> (<i>Amphipyra</i>) <i>tetra</i> (Fabricius, 1787)	1	0	1	0	3	0	0	0	0	0	5		VIII-IX
<i>Arypha pulmonaris</i> (Esper, 1790)	0	0	0	0	1	0	1	1	2	5		5	VII
<i>Euplexia lucipara</i> (Linnaeus, 1758)	1	0	0	3	0	0	0	1	0	5		5	VII
<i>Luperina testacea</i> ((Denis & Schiffmüller), 1775)	1	1	1	0	0	0	2	0	0	5		5	VIII-IX
<i>Noctua interjecta</i> Hübner, [1803]	0	0	0	0	1	0	4	0	0	5		5	VII-VIII
<i>Pilodon cucullina</i> ((Denis & Schiffmüller), 1775)	0	0	1	1	0	0	1	1	0	4		4	VI-VII
<i>Chiasmia clathrata</i> (Linnaeus, 1758)	1	0	1	0	1	1	0	0	0	4		4	VI-VII
<i>Hypomecis roboraria</i> ((Denis & Schiffmüller), 1775)	0	1	0	3	0	0	0	0	0	4		4	VI-VII
<i>Idaea mutilata</i> (Staudinger, 1876)	0	0	0	0	0	1	0	3	0	4		4	VI-VII
<i>Macaria liturata</i> (Clerck, 1759)	0	0	0	2	0	0	1	1	0	4		4	VII
<i>Eugnorisma</i> (<i>Metagnorisma</i>) <i>depuncta</i> (Linnaeus, [1761])	1	0	1	0	0	0	1	1	0	4		4	VIII-IX
<i>Lacanobia</i> (<i>Lacanobia</i>) <i>w-latinum</i> (Hufnagel, 1766)	1	1	2	0	0	0	0	0	0	4		4	VI
<i>Noctua orbona</i> (Hufnagel, 1766)	1	0	0	1	0	0	0	2	0	4		4	VI-VIII
<i>Ochropleura plecta</i> (Linnaeus, 1761)	0	1	0	1	0	0	1	0	1	4		4	VI-VII
<i>Thalporphila matura</i> (Hufnagel, 1766)	0	2	0	0	1	0	0	0	1	4		4	VIII-IX
<i>Xanthia</i> (<i>Xanthia</i>) <i>togata</i> (Esper, 1788)	0	0	0	0	1	0	0	2	1	4		4	X
<i>Pachycnemia hippocastanaria</i> (Hübner, [1799])	0	0	1	3	0	0	0	0	0	4		4	VI-VII, X
<i>Scopula</i> (<i>Calothysanis</i>) <i>marginipunctata</i> (Goeze, 1781)	0	3	0	0	1	0	0	0	0	4		4	VI, IX
<i>Myhimna</i> (<i>Hyphilara</i>) <i>ferrago</i> (Fabricius, 1787)	0	0	0	2	0	0	2	0	0	4		4	VII
<i>Acossus terebra</i> ((Denis & Schiffmüller), 1775)	0	0	0	0	0	1	0	1	1	3		3	VI, VIII
<i>Malacosoma</i> (<i>Clisiocampa</i>) <i>neustria</i> (Linnaeus, 1758)	0	0	0	0	0	2	0	1	0	3		3	VII
<i>Coenotephria tophazeata</i> ((Denis & Schiffmüller), 1775)	0	0	0	0	0	0	1	0	2	3		3	VII-VIII
<i>Comibaena bajularia</i> ((Denis & Schiffmüller), 1775)	0	0	0	0	2	0	1	0	0	3		3	VI-VII
<i>Epione repandaria</i> (Hufnagel, 1767)	0	0	0	0	0	0	0	2	1	3		3	VII-VIII
<i>Horisme tersata</i> ((Denis & Schiffmüller), 1775)	0	1	0	0	2	0	0	0	0	3		3	VII
<i>Perconia strigillaria</i> (Hübner, 1787)	1	1	0	0	1	0	0	0	0	3		3	VI
<i>Clostera pigra</i> (Hufnagel, 1766)	0	1	0	0	0	0	1	1	0	3		3	VII-VIII
<i>Phalera bucephala</i> (Linnaeus, 1758)	1	0	0	0	0	0	2	0	0	3		3	VII
<i>Idia calvaria</i> ((Denis & Schiffmüller), 1775)	0	0	0	2	0	1	0	0	0	3		3	VI-VII
<i>Leucoma salicis</i> (Linnaeus, 1758)	1	0	0	1	0	1	0	0	0	3		3	VII

<i>Agrochola (Sunira) circellaris</i> (Hufnagel, 1766)	1	0	0	0	1	2	0	0	0	0	0	3	X-XI
<i>Allophyes corsica</i> (Spuler, 1905)	1	0	0	0	0	0	0	0	0	1	1	3	X
<i>Caradrina (Platyperigea) kadenii</i> Freyer, 1836	0	0	0	0	1	1	0	0	1	0	3	VI	
<i>Luperina rubella</i> (Duponchel, 1835)	0	0	0	0	0	0	2	0	0	1	3	IX	
<i>Macdunnoughia confusa</i> (Stephens, 1850)	0	0	1	0	1	0	1	0	0	1	0	3	VI
<i>Meganola strigula</i> ([Denis & Schiffmüller], 1775)	0	0	0	0	1	0	0	0	0	2	3	VI-VII	
<i>Xanthia (Spudaea) ruticilla</i> (Esper, 1791)	1	0	0	0	0	2	0	0	0	0	3	IV	
<i>Helicoverpa armigera</i> (Hübner, [1808])	0	1	0	0	0	1	0	0	1	0	3	VI-VII, X	
<i>Ochrolepura leucogaster</i> (Freyer, 1831)	0	0	0	3	0	0	0	0	0	0	3	V-VI	
<i>Cabera pusaria</i> (Linnaeus, 1758)	0	0	0	0	1	0	0	0	0	1	2	VII	
<i>Eupithecia icterata</i> (de Villers, 1789)	1	0	0	0	0	0	1	0	0	0	2	VIII	
<i>Eupithecia pyrenedra</i> Mabilie, 1871	0	1	0	0	0	0	1	0	0	0	2	VI	
<i>Idaea fuscovenosa</i> (Goeze, 1781)	0	1	0	0	0	0	0	0	1	0	2	VII	
<i>Idaea humiliata</i> (Hufnagel, 1767)	0	1	0	0	0	1	0	0	0	0	2	VI	
<i>Idaea straminata</i> (Borkhausen, 1794)	1	0	0	0	0	0	0	1	0	0	2	VII	
<i>Odontopera bidentata</i> (Clerck, 1759)	1	0	0	0	0	0	0	0	1	0	2	V	
<i>Ourapteryx sambucaria</i> (Linnaeus, 1758)	1	0	0	1	0	0	0	0	0	0	2	VII	
<i>Thetidia (Antonechloris) smaragdaria</i> (Fabricius, 1787)	1	0	0	0	0	0	0	0	0	1	2	VII	
<i>Xanthorhoe designata</i> (Hufnagel, 1767)	0	0	0	0	0	1	0	0	1	0	2	VI	
<i>Notodonta tritophus</i> ([Denis & Schiffmüller], 1775)	0	0	0	0	0	0	0	0	0	2	2	VII	
<i>Notodonta ziczac</i> (Linnaeus, 1758)	0	0	0	0	0	0	0	0	0	2	2	V	
<i>Pterostoma palpina</i> (Clerck, 1759)	0	1	0	0	0	1	0	0	0	0	2	VI	
<i>Catocala nupta</i> (Linnaeus, 1767)	0	0	0	0	0	1	0	0	1	0	2	IX	
<i>Orgyia (Orgyia) antiqua</i> (Linnaeus, 1758)	0	0	0	0	0	0	0	0	1	1	2	X	
<i>Acronicta (Viminia) rumicis</i> (Linnaeus, 1758)	0	0	0	0	0	2	0	0	0	0	2	VI	
<i>Agrotis clavis</i> (Hufnagel, 1766)	0	0	0	0	0	1	1	0	0	0	2	VII	
<i>Apamea illyria</i> Freyer, 1846	1	0	0	1	0	0	0	0	0	0	2	VI	
<i>Apamea lithoxyla</i> ([Denis & Schiffmüller], 1775)	0	0	0	0	0	0	0	1	0	1	2	VI-VII	
<i>Conistra (Orrhodiella) ragusae</i> (Failla-Tedaldi, 1890)	0	2	0	0	0	0	0	0	0	0	2	XI	
<i>Hoplodrina superstes</i> (Ochsenheimer, 1816)	0	0	1	0	0	0	0	1	0	0	2	VII	
<i>Lacanobia (Dianobia) contigua</i> ([Denis & Schiffmüller], 1775)	2	0	0	0	0	0	0	0	0	0	2	VII	
<i>Polymixis (Polymixis) polymita</i> (Linnaeus, 1761)	0	0	0	0	0	1	0	0	1	0	2	IX	
<i>Rhodostrophia calabra</i> (Petagna, 1786)	0	0	0	0	0	0	0	1	1	0	2	VI	
<i>Lemma taraxaci</i> ([Denis & Schiffmüller], 1775)	1	1	0	0	0	0	0	0	0	0	2	IX	

		0	0	1	0	0	0	1	0	0	0	2	VI-VII
	<i>Cyclophora (Codonia) suppunctaria</i> (Zeller, 1847)												
	<i>Dasyptolia (Dasyptolia) templi</i> (Thunberg, 1792)	0	0	0	1	0	0	0	0	0	0	1	XI
	<i>Polyphaenis sericata</i> (Esper, 1787)	0	0	0	0	0	2	0	0	0	0	0	VII
	<i>Lithostia quadra</i> (Linnaeus, 1758)	0	0	1	0	1	0	0	0	0	0	0	VII
	<i>Agriopsis aurantiaria</i> (Hübner, [1799])	0	0	0	1	0	0	0	0	0	0	1	XI
	<i>Cleorodes lichenaria</i> (Hufnagel, 1767)	0	0	0	0	0	0	1	0	0	0	1	VIII
	<i>Drymonia dodonaea</i> ([Denis & Schiffermüller], 1775)	0	0	0	1	0	0	0	0	0	0	1	VII
	<i>Alsophila aceraria</i> ([Denis & Schiffermüller], 1775)	0	0	1	0	0	0	0	0	0	0	1	XI
	<i>Biston strataria</i> (Hufnagel, 1767)	0	0	0	0	0	0	0	1	0	0	1	IV
	<i>Endromis versicolora</i> (Linnaeus, 1758)	0	0	0	1	0	0	0	0	0	0	1	IV
	<i>Chloroclystis v-dta</i> (Haworth, 1809)	0	0	1	0	0	0	0	0	0	0	1	VII
	<i>Thyatira batis</i> (Linnaeus, 1758)	0	0	0	0	0	1	0	0	0	0	1	VI
	<i>Wasonalla binaria</i> (Hufnagel, 1767)	0	1	0	0	0	0	0	0	0	0	1	VIII
	<i>Colosygya sericeata</i> (Schwingenschuss, 1926)	0	0	0	0	1	0	0	0	0	0	1	XI
	<i>Dysstroma citrata</i> (Linnaeus, 1761)	0	0	0	0	0	0	0	1	0	0	1	IX
	<i>Earophila badiata</i> ([Denis & Schiffermüller], 1775)	0	0	0	0	1	0	0	0	0	0	1	IV
	<i>Eumannia lepraria</i> (Rebel, 1909)	0	0	0	1	0	0	0	0	0	0	1	VII
	<i>Eupithecia schieffereri</i> Bohatsch, 1893	0	1	0	0	0	0	0	0	0	0	1	VI
	<i>Eupithecia venosata</i> (Fabricius, 1787)	0	0	0	0	1	0	0	0	0	0	1	VI
	<i>Hydrelia flammeolaria</i> (Hufnagel, 1767)	0	0	0	0	1	0	0	0	0	0	1	VII
	<i>Hydrotomena sanfilensis</i> (Stauder, 1915)	0	0	0	0	0	0	1	0	0	0	1	VI
	<i>Idaea dilutaria</i> (Hübner, [1799])	0	0	0	0	1	0	0	0	0	0	1	VII
	<i>Lampropteryx suffumata</i> ([Denis & Schiffermüller], 1775)	1	0	0	0	0	0	0	0	0	0	1	V
	<i>Pasiphila rectangulata</i> (Linnaeus, 1758)	0	0	0	0	0	1	0	0	0	0	1	VI
	<i>Scotopteryx chenopodiata</i> (Linnaeus, 1758)	0	0	0	0	1	0	0	0	0	0	1	VII
	<i>Thalera fimbrialis</i> (Scopoli, 1763)	0	0	0	0	0	1	0	0	0	0	1	VI
	<i>Cerura (Cerura) vinula</i> (Linnaeus, 1758)	0	0	0	0	1	0	0	0	0	0	1	VI
	<i>Notodonta dromedarius</i> (Linnaeus, 1758)	0	0	0	1	0	0	0	0	0	0	1	VII
	<i>Dysauxes ancilla</i> (Linnaeus, 1767)	0	0	0	0	1	0	0	0	0	0	1	VII
	<i>Euproctis (Euproctis) chrysorrhoea</i> (Linnaeus, 1758)	0	0	0	0	0	1	0	0	0	0	1	VII
	<i>Ocneria rubea</i> ([Denis & Schiffermüller], 1775)	0	0	0	0	0	0	0	0	1	0	1	VII
	<i>Parascotia fuliginaria</i> (Linnaeus, 1761)	0	0	0	0	1	0	0	0	0	0	1	VIII
	<i>Agrochola (Anchoscelis) litura</i> (Linnaeus, 1758)	0	0	0	0	0	0	0	0	0	0	1	X
	<i>Agrochola (Anchoscelis) pistacinoides</i> (d'Aubuisson, 1867)	0	0	0	0	1	0	0	0	0	0	1	X

	<i>Agrochola</i> (<i>Leptologia</i>) <i>Iota</i> (Clerck, 1759)	0	0	0	1	0	0	0	X
	<i>Agrotis catalaunensis</i> (Millière, 1873)	0	0	0	0	1	0	0	IX
	<i>Antitype chi</i> (Linnaeus, 1758)	0	0	0	0	1	0	0	IX
	<i>Apamea sordens</i> (Hufnagel, 1766)	0	0	1	0	0	0	0	VI
	<i>Aponophyla</i> (<i>Phylapora</i>) <i>tutuleta</i> ([Denis & Schiffermüller], 1775)	0	0	0	0	0	1	0	X
	<i>Chloantha hyperici</i> ([Denis & Schiffermüller], 1775)	0	0	0	0	1	0	0	VI
	<i>Dichagyris</i> (<i>Dichagyris</i>) <i>nigrescens</i> (Höfner, 1888)	0	0	0	0	0	1	0	VII
	<i>Eupsilia transversa</i> (Hufnagel, 1766)	0	0	0	0	1	0	0	X
	<i>Hadena</i> (<i>Hadena</i>) <i>compta</i> ([Denis & Schiffermüller], 1775)	0	0	0	0	1	0	0	VI
	<i>Lithopane</i> (<i>Lithopane</i>) <i>omitopus</i> (Hufnagel, 1766)	0	0	1	0	0	0	0	XI
	<i>Subacronicta megacephala</i> ([Denis & Schiffermüller], 1775)	0	0	0	0	0	0	1	VII
	<i>Valeria oleagina</i> ([Denis & Schiffermüller], 1775)	0	0	0	1	0	0	0	IV
	<i>Xylena</i> (<i>Xylena</i>) <i>exsoleta</i> (Linnaeus, 1758)	0	0	0	0	0	1	0	XI
	<i>Metachrostis dardouini</i> (Boisduval, 1840)	0	0	0	0	1	0	0	VI
	<i>Lasiocampa</i> (<i>Lasioicampa</i>) <i>quercus</i> (Linnaeus, 1758)	0	0	0	1	0	0	0	VII
	<i>Adactylotis contaminaria</i> (Hübner, [1813])	0	0	1	0	0	0	0	V
	<i>Cyclophora</i> (<i>Codonita</i>) <i>porata</i> (Linnaeus, 1767)	0	0	0	0	1	0	0	VI
	<i>Cyclophora</i> (<i>Cyclophora</i>) <i>ruficiliaria</i> (Herrich-Schäffer, 1855)	0	0	0	0	0	1	0	VI
	<i>Idaea ostrinaria</i> (Hübner, [1813])	0	0	0	0	0	0	1	VI
	<i>Nychiodes</i> (<i>Nychiodes</i>) <i>ragusaria</i> Millière, 1884	0	1	0	0	0	0	0	VIII
	<i>Autophila</i> (<i>Autophila</i>) cfr. <i>dilucida</i> (Hübner, [1808])	0	0	0	0	1	0	0	VI
	<i>Catocala nymphagoga</i> (Esper, 1787)	0	1	0	0	0	0	0	VI
	<i>Eublemma viridula</i> (Guenée, 1841)	0	0	0	0	0	1	0	VI
	<i>Hypena lividalis</i> (Hübner, 1796)	0	0	0	0	0	1	0	VII
	<i>Lygephila procax</i> (Hübner, [1813])	1	0	0	0	0	0	0	VI
	<i>Agrotis trux</i> (Hübner, [1824])	0	0	0	0	0	1	0	X
	<i>Bryophila</i> (<i>Bryoleuca</i>) <i>raptricula</i> ([Denis & Schiffermüller], 1775)	0	0	0	0	0	1	0	VIII
	<i>Cucullia</i> (<i>Shargacuculia</i>) <i>caninae</i> Rambur, 1833	0	0	0	0	1	0	0	VI
	<i>Diachrysia chrysis</i> (Linnaeus, 1758)	0	1	0	0	0	0	0	VI
	<i>Dypterygia scabriuscula</i> (Linnaeus, 1758)	0	0	0	0	0	0	1	V
	<i>Episema glaucina</i> (Esper, 1789)	0	0	0	1	0	0	0	IX
	<i>Hada plebeja</i> (Linnaeus, 1761)	0	0	0	0	1	0	0	VI
	<i>Leucania</i> (<i>Acantholeucania</i>) <i>loreyi</i> (Duponchel, 1827)	0	0	0	1	0	0	0	VI
	<i>Mesogona acetosellae</i> ([Denis & Schiffermüller], 1775)	0	0	0	0	1	0	0	IX

<i>Mormo maura</i> (Linnaeus, 1758)	0	0	0	0	0	1	0	0	0	0	0	0	1	VII
<i>Synopsta sociaria</i> (Hübner, [1799])	0	1	0	0	0	0	0	0	0	0	0	0	1	VI
<i>Trigonophora</i> (<i>Trigonophora</i>) <i>flammea</i> (Esper, 1785)	0	0	0	0	0	0	1	0	0	0	0	0	1	X
<i>Drymonia querna</i> ([Denis & Schiffmüller], 1775)	0	0	0	0	0	0	1	0	0	0	0	0	1	VIII
<i>Mythimna</i> (<i>Mythimna</i>) <i>impura</i> (Hübner, [1808])	0	0	0	0	0	0	1	0	0	0	0	0	1	VI
<i>Timandra comae</i> A. Schmidt, 1931	0	0	0	0	0	0	0	1	0	0	0	0	1	VII
<i>Idaea rubraria</i> (Staudinger, 1901)	0	0	0	0	0	0	0	1	0	0	0	0	1	VIII
<i>Idaea subsericeata</i> (Haworth, 1809)	0	1	0	0	0	0	0	0	0	0	0	0	1	VI
<i>Lacanobia</i> (<i>Diataraxia</i>) <i>oleracea</i> (Linnaeus, 1758)	0	0	0	0	0	1	0	0	0	0	0	0	1	VII