



Journal of applied research and technology

ISSN: 1665-6423

Universidad Nacional Autónoma de México, Instituto de Ciencias Aplicadas y Tecnología

Boukfessa, H.; Bezzazi, B.

The effect of carbon black on the curing and mechanical properties of natural rubber/ acrylonitrile- butadiene rubber composites

Journal of applied research and technology, vol. 19, no. 3, 2021, pp. 194-201

Universidad Nacional Autónoma de México, Instituto de Ciencias Aplicadas y Tecnología

DOI: <https://doi.org/10.14482/INDES.30.1.303.661>

Available in: <https://www.redalyc.org/articulo.oa?id=47471685003>

- How to cite
- Complete issue
- More information about this article
- Journal's webpage in redalyc.org

UNAM  redalyc.org

Scientific Information System Redalyc

Network of Scientific Journals from Latin America and the Caribbean, Spain and Portugal

Project academic non-profit, developed under the open access initiative



The effect of carbon black on the curing and mechanical properties of natural rubber/ acrylonitrile- butadiene rubber composites

H. Boukfessa* • B. Bezzazi

Research Unit Materials, Processes and Environment (RU-MPE),
University M'Hamed Bougara, Boumerdes 35000, Algeria

Received 11 14 2020; accepted 02 25 2021
Available 06 30 2021

Abstract: The present work investigates the effect of the amount of carbon black on curing and mechanical properties such as tensile strength, elongation at break, hardness and abrasion resistance of the natural rubber (NR)/ acrylonitrile-butadiene rubber (NBR) blend. For that purpose, a blend composed of 65% NR and 35% NBR filled with different content of carbon black N330 was used. The curing results indicate that the viscosity and the crosslink density of rubber composites increase and the scorch and curing times decrease with increasing the filler content. Mechanical properties such as tensile modulus and hardness of the CB filled NR/NBR blend were remarkably improved, indicating the inherent reinforcing potential of CB. Regarding tensile strength and abrasion resistance, they increase with the addition of carbon black, up to 50 phr. After that, these properties decrease slightly with filler addition.

Keywords: Naturel rubber, acrylonitrile-butadiene rubber, carbon black, curing characteristics, mechanical properties

*Corresponding author.

E-mail address: h.boukfessa@univ-boumerdes.dz (H. Boukfessa).

Peer Review under the responsibility of Universidad Nacional Autónoma de México.

1. Introduction

Elastomers such as natural rubber and synthetic rubber are amorphous and viscoelastic. They have low mechanical and thermal properties (Blow, 1987). To improve their properties, fillers are added into the rubber matrix during the curing process (Sisanth et al., 2017). However, several parameters such as the volume fraction (Ismail & Khalaf, 2011; Ravikumar et al., 2019), particle shape and size (Chalykh et al., 2018; Chuayjuljit et al., 2002; Yang et al., 2006), the interaction between filler-filler and filler-matrix govern the final properties of the composites (Bokobza, 2004; Wang et al., 2013).

Carbon black is the oldest and commonly used reinforcing filler for rubber composites (Blow, 1987). However, for each composition, the optimum filler size and load must be determined to ensure the best dispersion and compatibility between the filler particles and the matrix, while respecting the properties required (El-Gamal, 2019; Yasir et al., 2015).

On the other hand, blending elastomers has attracted much attention in the rubber industry to create rubber compound with better properties (Abdelsalam et al., 2020; Jovanović et al., 2018; Ismail et al., 2001; Markovic & Visakh, 2017; Nambiathodi & Varghese, 2019). But, there are key parameters that have influences on the final properties like blend ratio, dispersion of each compound and molecular interaction (Bohn, 1968; Jovanović et al., 2018).

Natural rubber (NR) is a nonpolar elastomer with good tear, tensile strength, wear and tack properties (Blow, 1987). It has a dissipation factor, low heat buildup and good electrical insulating properties. It is poor in weather and ozone resistance, oil and fuel resistance, compression set, gas permeability and thermal ageing resistance (Sisanth et al., 2017).

Nitrile rubber (NBR) is a polar elastomer, possessing high resistance to hydrocarbon oils. But it is disadvantaged by their low mechanical performances (Blow, 1987). The blending together of natural rubber (NR) and nitrile rubber (NBR) allows producing a vulcanizate with best properties from each component (Ismail et al., 2001; Sirisinha et al., 2001). In natural rubber (NR)/ nitrile rubber (NBR) blends, results indicate that the carbon black particles diffuse and fill in the NBR network (Han et al., 2020).

In this work, a formulation used for the development of shoe soles was used. For that a blend of NR/NBR with 65:35 ratio was used and filled with different contents of carbon black of the type N330 (semi-reinforcing furnace). The curing and mechanical properties such as tensile strength, elongation at break, hardness and abrasion resistance of the blend were investigated; in order to determine an optimal concentration of carbon black which gives the best mechanical and wear behavior.

The interesting findings are that the tensile strength and the abrasion resistance of the blend increase with the addition of carbon black, up to 50 phr. After, these properties decrease with the increasing of the filler content.

2. Materials and methods

2.1. Materials

All rubber gums and chemicals employed in the current study were provided by Technoflex Company for rubber products (Berraki, Algiers, Algeria). All materials were used as received.

A mixture of 65% Natural rubber type Ribbed Smoked Sheet (RSS3) and 35% Acrylonitrile-Butadiene rubber (NBR with acrylonitrile content of 33%) was prepared, using a laboratory two roll mixing mill at room temperature. After forming a smooth band of rubbers, additives such as activators (ZnO and Stearic acid), antidegradation (IPPD and TMQ), plasticizer (paraffinic oil) and filler (carbon black N330) were added slowly into the mixer. Then, accelerators (CBS and TMTM) and curing agent (Sulfur) were introduced into the mixture. The rubber compounding ratios are summarized in Table 1, where 'phr' stands for (weight) parts per hundred concerning with rubber.

After the mixing process, the vulcanization was carried out at 160 °C for the predetermined optimum curing time (t_{c90}) in an electrically heated press under a pressure of about 14 MPa to get a vulcanized rubber sheet.

Table 1. Formulation of the rubber compounds.

Ingredient	Content (phr)
NR	65
NBR	35
CB N330	Varied: 0,10,30,50,70,90,110
ZnO	3.6
Stearic acid	3.125
IPPD	0.7
TMQ	0.7
paraffinic oil	8.0
Sulfur	1.8
CBS	2.15
TMTM	0.17

2.2. Curing characteristics

Curing parameters such as minimum torque (M_L), maximum torque (M_H), torque difference ($M_H - M_L$), scorch time (t_{s2}) and optimum curing time (t_{c90}) were determined according to ASTM D2084 standard with an oscillating disc rheometer (R100 S). The measurements were carried out at 160°C with an amplitude of 3° arc for 8 minutes.

2.3. Hardness test

The hardness of the cured rubber composites was measured using the Shore A hardness scale (Zwick digital Shore hardness tester, Germany) at room temperature, according to ASTM D 2240 standard. The measured hardness for each sample is the average of five measurements at different positions.

2.4. Tensile test

The tensile strength, tensile modulus and elongation at break measurements were carried out at room temperature on a tensile machine (Zwick 2.5) according to ASTM 412 standard. The specimen was cut in dumb-bell shaped and the measured length is 25 mm. The specimen was symmetrically fixed in the grips of the testing machine to achieve uniform tension distribution over the cross-section. For each sample, three measurements were taken, and the speed of jaw separation was 500 mm/min. The tensile strength, tensile modulus and elongation at break data were estimated from stress-strain curves.

2.5. Abrasion test

Abrasion test is conducted to determine the life of the product. The test was conducted in a rotary drum abrasion tester according to ISO 4649 standard. A cylindrical shaped piece with a length of 6 mm and diameter of 16 mm is abraded across a surface of known abrasiveness for 40 m under a static load of 2.5 N. Subsequent loss in weight is noted down, and Relative volume loss (ΔV_{rel}) was calculated to find out the abrasion efficiency of the compound by the standard given formula in equation (1).

$$\Delta V_{rel} = \frac{\Delta m_t \times \Delta m_{const}}{\rho_t \times \Delta m_r} \quad (1)$$

Where Δm_t is the mass loss of the test sample in mg, Δm_{const} is the determined mass loss of the reference rubber in mg, ρ_t is the density of the test sample in g/cm³ and Δm_r is the loss of mass of reference. The density of the rubber composites was measured with a densimeter agreeing to ASTM D792. The reference density used in our case is of water.

3. Results and discussion

3.1. Curing characteristics

Curing parameters for NR/NBR (65/35) matrix, filled with different contents of carbon black, are given in Table 2. M_L is a measure of rigidity and viscosity of unvulcanized rubber and an indicator for its processability (Abdelsalam et al., 2020). M_H is the maximum torque reached in the curing test; it is directly

related to the modulus of the compound; thus, it measures the stiffness of the compound. The difference between M_H and M_L is known as the state of cure (Ismail & Khalaf, 2011) and it measures the crosslink density of the composite or the strength of the filler particles inside the matrix. t_{c90} is the time elapsed to reach 90% of the M_H and t_{s2} is the time taken for the M_L to increase by two units and it indicates how fast the material starts to be vulcanized (Abdelsalam et al., 2020).

During vulcanization, the maximum torque (M_H), the minimum torque (M_L) and the difference ($M_H - M_L$) increase with the addition of the filler, this indicates an improvement in the matrix-filler adhesion. At 110 phr of CB, composites became brittle, that's why the torque difference decreases. The scorch time (t_{s2}) and optimum curing time (t_{c90}) decrease with increasing of the filler content. It is due to the high surface area of the filler, which generates more heat during the curing process and the reaction starts more readily (Ravikumar et al. 2019).

Table 2. Curing characteristics of the rubber compounds at different ratio of CB.

CB (phr)	Curing properties					
	M_H (dNm)	M_L (dNm)	$M_H - M_L$ (dNm)	t_{s2} (min)	t_{90} (min)	CRI (min ⁻¹)
0	13.64	2.54	11.10	5.50	6.47	103.09
10	15.89	3.60	12.29	4.26	5.16	111.11
30	17.49	3.38	14.11	3.56	4.31	133.33
50	19.74	3.70	16.04	3.38	4.26	113.64
70	23.48	4.50	18.98	2.87	3.85	102.04
90	43.57	9.50	34.07	2.38	3.52	87.71
110	27.81	9.44	18.37	2.07	3.11	96.15

CRI defines the rate of vulcanization process and is determined from equation (2).

$$CRI = \frac{100}{t_{c90} - t_{s2}} \quad (2)$$

CRI increase with increasing of filler which means that carbon black accelerates the reaction between sulfur and rubber compounds (Ismail & Khalaf, 2011). But at 90 and 110 phr, this value decreases. This is can be attributed to the brittle aspect of rubber composites.

3.2. Hardness test

The hardness of the different samples is illustrated in figure 1. It shows a remarkable increase in the hardness with increasing filler content and a linear relationship between hardness and filler content is observed. This confirms that carbon black is a reinforcing filler in rubber blends.

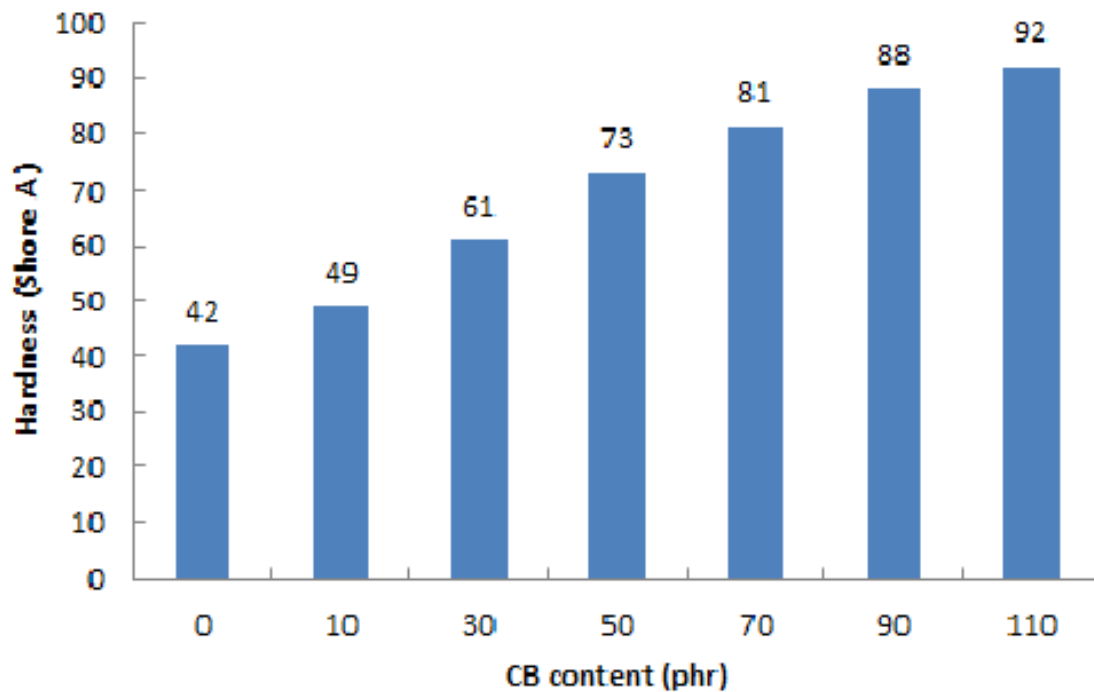


Figure 1. Influence of CB content in the Shore A hardness of rubber composites.

3.3. Tensile test

The tensile properties of NR/NBR (65/35) blend filled with different content of carbon black are summarized in [table 3](#) and illustrated in [figures 2, 3 and 4](#).

Table 3. Mechanical properties of rubber compounds at different ratio of CB.

C B (phr)	Mechanical property		
	Tensile strength (MPa)	Tensile modulus (MPa)	Elongation at break (%)
0	11	1	1058
10	13	2	1030
30	16	4	795
50	17	9	782
70	14	14	390
90	11	20	193
110	8	18	109

Tensile strength increases with the addition of filler up to a concentration of 50 phr. After, this feature decreases at 70, 90 and 110 phr of carbon black ([figure 2](#)). This can be attributed to the agglomeration of carbon black particles due to the insufficient amount of rubber to contain the filler ([Han et al., 2020](#)).

In addition, it shows a remarkable increase in the tensile modulus (E) with increasing filler content ([figure 3](#)), which confirms that carbon black is a reinforcing filler in the rubber matrix. At 110 phr of carbon black, rubber became brittle, that's why the tensile modulus decreases.

On the other hand, the elongation at break (%) decreases with increasing filler loading ([figure 4](#)). This reduction is due to the adherence of the filler to the polymer phase leading to the increase in the stiffness of the polymer chain and hence limiting the elongation ([El-Gamal, 2019](#)).

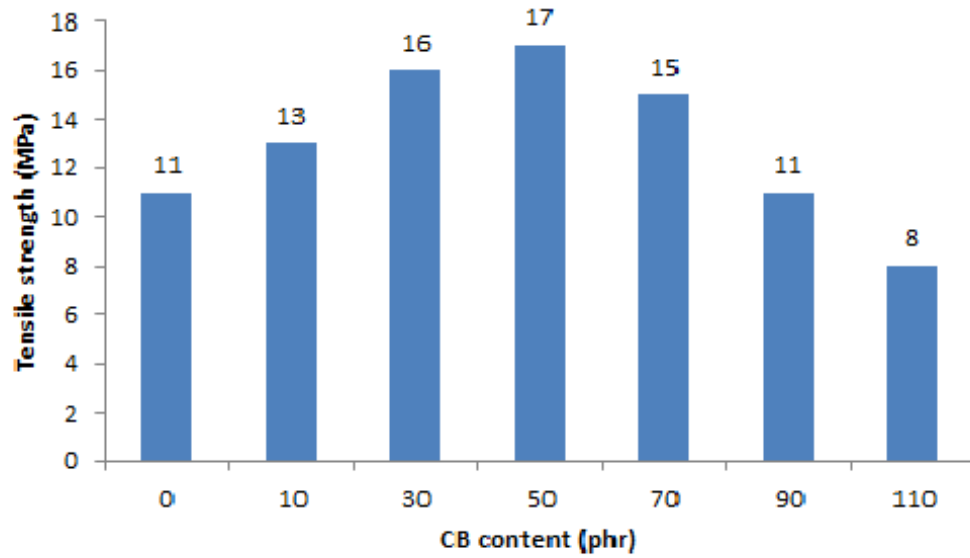


Figure 2. Influence of CB content in the tensile strength of the rubber composites.

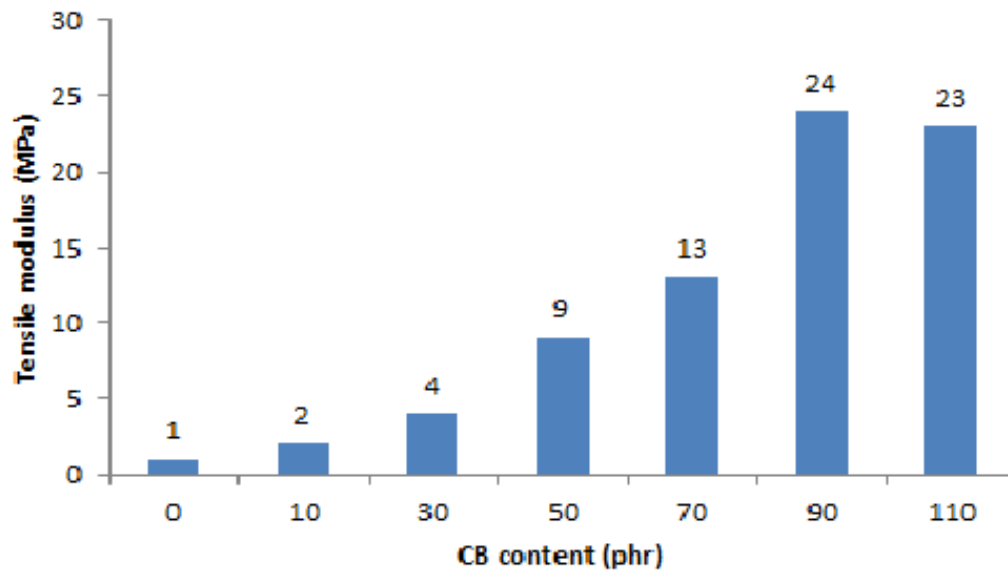


Figure 3. Influence of CB content in tensile modulus of the rubber composites.

3.4. Abrasion test

The abrasion resistance of rubber is affected mainly by fillers and it is greater when less loss volume is shown. The relative volume loss of NR/NBR (65/35) blend filled with different content of CB are summarized in [table 4](#) and illustrated in [figure 5](#).

When carbon black is added to rubbers blend, the loss of volume decreases up to 50 phr of filler. This indicates a good interaction between the filler and the polymer, and the abrasion resistance is greater. After, this feature decreases at 70, 90 and 110 phr of carbon black. This can be attributed

to the agglomeration of carbon black particles due to the insufficient amount of rubber to contain the filler ([El-Gamal, 2019](#)).

Table 4. Relative volume loss of rubber compounds at different ratio of CB.

	CB (phr)						
	0	10	30	50	70	90	110
Relative Volume loss ΔV_{rel} (cm ³)	168	146	51	49	82	90	117

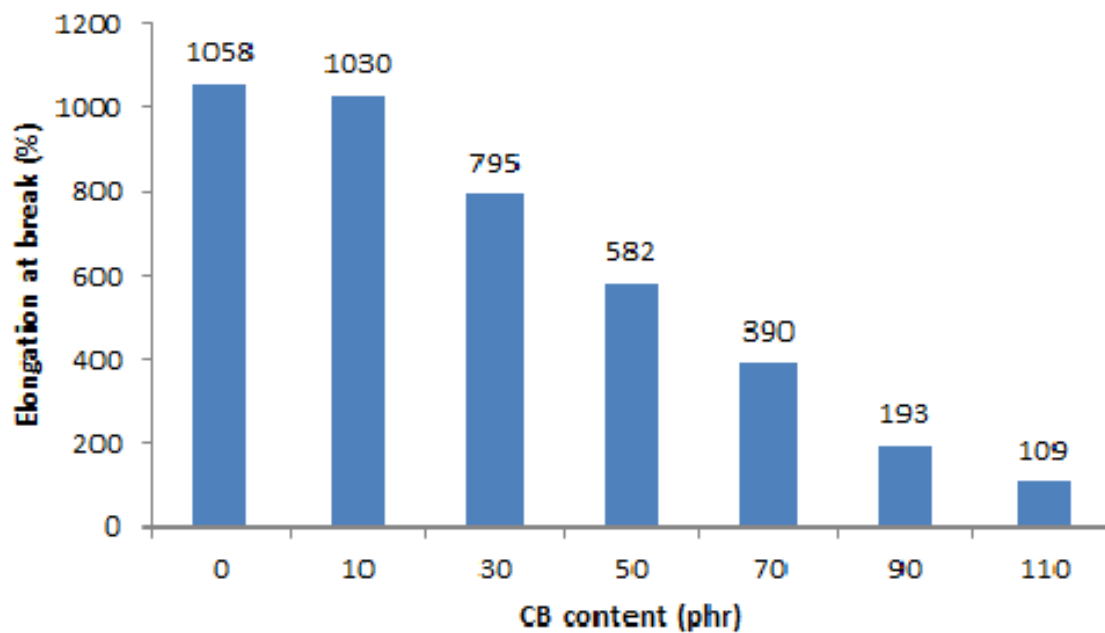


Figure 4. Influence of CB content in the elongation at break of the rubber composites.

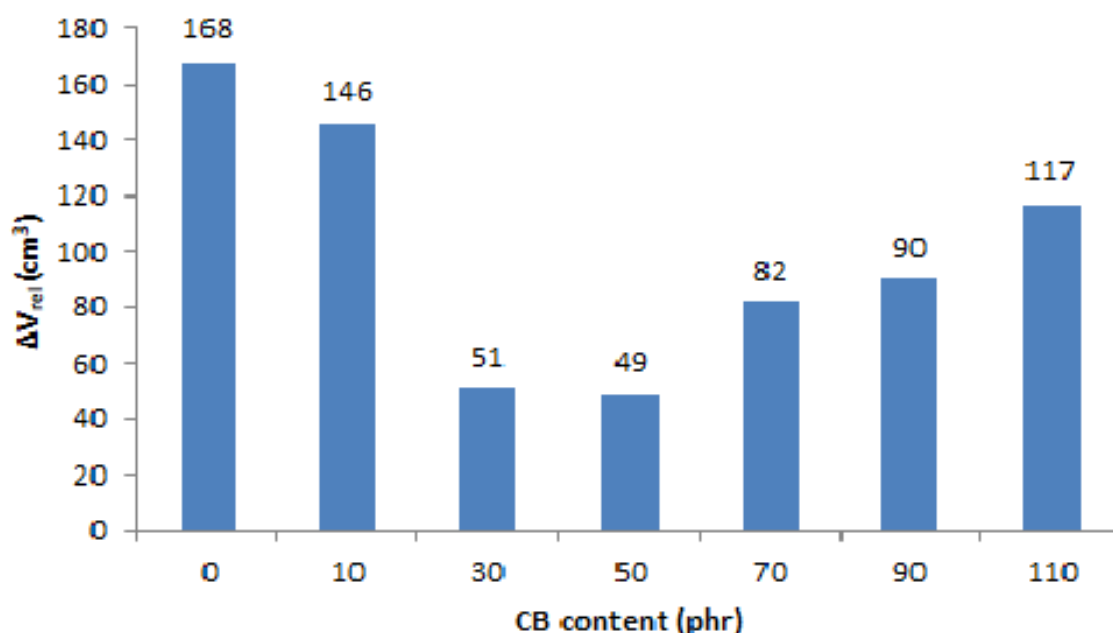


Figure 5. Influence of CB content in abrasion resistance of rubber composites.

4. Conclusions

This study investigated the curing and mechanical properties of natural rubber and acrylonitrile butadiene rubber blend (65/35) filled with different content of carbon black. It has been noticed that:

The rheometric characteristics showed that M_H increased with increasing carbon black concentration. This indicated that there was an improvement in the filler-rubber interaction.

The mechanical properties registered an improvement with increasing filler concentration. This indicated that carbon black had a reinforcing effect in the NR/NBR matrix.

Shore A hardness of rubber composites increased with the filler adding; this is due to the adding of hard particles.

There is an optimal concentration of filler in which abrasion resistance and tensile strength are the best. This value is 50 phr of carbon black.

Acknowledgments

The author would like to acknowledge Technoflex Company for rubber products (Berraki, Algiers, Algeria).

References

- Abdelsalam, A. A., Araby, S., El-Sabbagh, S. H., Abdelmoneim, A., & Hassan, M. A. (2021). A comparative study on mechanical and rheological properties of ternary rubber blends. *Polymers and Polymer Composites*, 29(1), 15-28.
<https://doi.org/10.1177/0967391119897177>
- Blow, C.M. (1987) *Rubber Technology and Manufacture Second Edition*. Butterworths.
- Bohn, L. (1968). Incompatibility and phase formation in solid polymer mixtures and graft and block copolymers. *Rubber Chemistry and Technology*, 41(2), 495-513.
<https://doi.org/10.5254/1.3547187>

- Bokobza, L. (2004). The reinforcement of elastomeric networks by fillers. *Macromolecular Materials and Engineering*, 289(7), 607-621.
<https://doi.org/10.1002/mame.200400034>
- Chalykh, A. E., Gerasimov, V. K., Gorshkova, O. V., & Matveev, V. V. (2018). The fractal dimensions of carbon-black-filled polymers and elastomers. Part 1. Materials and methods of investigation, and morphology. *International Polymer Science and Technology*, 45(4), 137-142.
<https://doi.org/10.1177/0307174X1804500401>
- Chuayjuljit, S., Imvittaya, A., Na-ranong, N., & Potiyaraj, P. (2002). Effects of Particle Size and Amount of Carbon Black and Calcium Carbonate on Curing Characteristics and Dynamic Mechanical Properties of Natural Rubber. *Journal of Metals, Materials and Minerals*, 12(1), 51-57.
- El-Gamal, A. A. (2019). Effect of reinforcement filler on vulcanization, diffusion, mechanical, and electrical properties of natural rubber. *Journal of Elastomers & Plastics*, 51(6), 512-526.
<https://doi.org/10.1177/0095244318803750>
- Han, T., Nagarajan, S., Zhao, H., Sun, C., Wen, S., Zhao, S., ... & Zhang, L. (2020). Novel reinforcement behavior in nanofilled natural rubber (NR)/butadiene-acrylonitrile rubber (NBR) blends: Filling-polymer network and supernanosphere. *Polymer*, 186, 122005.
<https://doi.org/10.1016/j.polymer.2019.122005>
- Ismail, H., Tan, S., & Poh, B. T. (2001). Curing and mechanical properties of nitrile and natural rubber blends. *Journal of Elastomers & Plastics*, 33(4), 251-262.
<https://doi.org/10.1106/DQN6-QXA0-UC3W-U45H>
- Ismail, M. N., & Khalaf, A. I. (2011). Styrene-butadiene rubber/graphite powder composites: Rheometrical, physicomechanical, and morphological properties. *Journal of Applied Polymer Science*, 120(1), 298-304.
<https://doi.org/10.1002/app.33101>
- Jovanović, S., Samaržija-Jovanović, S., Marković, G., Jovanović, V., Adamović, T., & Marinović-Cincović, M. (2018). Ternary NR/BR/SBR rubber blend nanocomposites. *Journal of Thermoplastic Composite Materials*, 31(2), 265-287.
<https://doi.org/10.1177/0892705717697778>
- Markovic, G., & P.M. Visakh. (2017). Polymer Blends. In *Recent Developments in Polymer Macro, Micro and Nano Blends*, 1-15. Elsevier.
- Nambiathodi, V., & Varghese, S. (2019). Natural rubber/butadiene rubber blend system for tread application. *Rubber Science*, 32(2), 208-218.
- Ravikumar, K., Palanivelu, K., & Ravichandran, K. (2019). Dielectric Properties of Natural Rubber Composites filled with Graphite. *Materials Today: Proceedings*, 16, 1338-1343.
<https://doi.org/10.1016/j.matpr.2019.05.233>
- Sirsinha, C., Baulek-Limcharoen, S., & Thunyarittikorn, J. (2001). Relationships among blending conditions, size of dispersed phase, and oil resistance in natural rubber and nitrile rubber blends. *Journal of applied polymer science*, 82(5), 1232-1237.
<https://doi.org/10.1002/app.1957>
- Sisanth, K. S., Thomas, M. G., Abraham, J., & Thomas, S. (2017). General introduction to rubber compounding. In *Progress in rubber nanocomposites* (pp. 1-39). Woodhead Publishing.
<https://doi.org/10.1016/B978-0-08-100409-8.00001-2>
- Wang, L., Ning, N., Zhang, L., Lu, Y., Tian, M., & Chan, T. (2013). Filler dispersion evolution of acrylonitrile-butadiene rubber/graphite nanocomposites during processing. *Composites Part A: Applied Science and Manufacturing*, 47, 135-142.
<https://doi.org/10.1016/j.compositesa.2012.12.004>
- Yang, J., Tian, M., Jia, Q. X., Zhang, L. Q., & Li, X. L. (2006). Influence of graphite particle size and shape on the properties of NBR. *Journal of applied polymer science*, 102(4), 4007-4015.
<https://doi.org/10.1002/app.24844>
- Yasir, H. A., Al Maamori, M. H., & Ali, H. M. (2015). Effect of carbon black types on curing behavior of natural rubber. *European Journal of Advances in Engineering and Technology*, 2(5), 77-80.