



Revista Brasileira de Ciência do Solo

ISSN: 0100-0683

revista@sbc.org.br

Sociedade Brasileira de Ciência do Solo
Brasil

Duarte Pimentel, Leonardo; Horst Bruckner, Claudio; Prieto Martinez, Hermínia Emília;
Yoshimitsu Motoike, Sérgio; Manfio, Candida Elisa; dos Santos, Rafael Carlos
Effect of Nitrogen and Potassium Rates on Early Development of Macaw Palm
Revista Brasileira de Ciência do Solo, vol. 39, núm. 6, 2015, pp. 1671-1680
Sociedade Brasileira de Ciência do Solo
Viçosa, Brasil

Available in: <http://www.redalyc.org/articulo.oa?id=180243243016>

- How to cite
- Complete issue
- More information about this article
- Journal's homepage in redalyc.org

redalyc.org

Scientific Information System

Network of Scientific Journals from Latin America, the Caribbean, Spain and Portugal

Non-profit academic project, developed under the open access initiative

EFFECT OF NITROGEN AND POTASSIUM RATES ON EARLY DEVELOPMENT OF MACAW PALM

Leonardo Duarte Pimentel^{(1)*}, Claudio Horst Bruckner⁽¹⁾, Hermínia Emília Prieto Martinez⁽¹⁾, Sérgio Yoshimitsu Motoike⁽¹⁾, Candida Elisa Manfio⁽²⁾ and Rafael Carlos dos Santos⁽³⁾

⁽¹⁾ Universidade Federal de Viçosa, Departamento de Fitotecnia, Viçosa, Minas Gerais, Brasil.

⁽²⁾ Universidade de Cruz Alta, Cruz Alta, Rio Grande do Sul, Brasil.

⁽³⁾ Universidade Federal de Viçosa, Departamento de Fitotecnia, Programa de Pós-graduação em Fitotecnia, Viçosa, Minas Gerais, Brasil.

* Corresponding author.

E-mail: leonardo.pimentel@ufv.br

ABSTRACT

The economic exploitation of macaw palm [*Acrocomia aculeata* (Jacq.) Lodd. ex Mart.] is currently in transition, from extractivism to agricultural cultivation, thus requiring studies on the fertilization of the crop. This study evaluated the response of three genotypes of macaw palm to increasing rates of nitrogen and potassium, grown in the field until the 2nd year and to establish reference contents of mineral nutrients in the leaf. The experiment was a split-plot randomized block design with five main treatments (N and K rates) and three secondary treatments (genotypes), with three replications, each plot containing three plants. Plant height, leaf number, vigor, and nutrient contents in leaf tissues were evaluated at the end of 2nd year of cultivation. Differential responses were observed among genotypes, indicating that some genotypes are more efficient in the use of mineral inputs. There was a differentiated and positive response to increasing side-dressed N and K rates in the vegetative development of macaw genotypes until the 2nd year of field cultivation, indicating variability in the species in terms of nutrient use efficiency. The N and K fertilization rate corresponding to 360 g N + 480 g K₂O per plant, in four split applications over the two years of cultivation, was insufficient to induce maximum vegetative development in the three macaw genotypes. There was no variation in macro- and micronutrient contents in leaf dry matter of the three macaw genotypes.

Keywords: *Acrocomia aculeata*, side-dressing fertilization, macaw palm, leaf mineral nutrient content.

Received for publication on June 24, 2014 and approved on June 29, 2015.

DOI: 10.1590/01000683rbc20140352

RESUMO: EFEITO DE DOSES CRESCENTES DE NITROGÊNIO E POTÁSSIO NO DESENVOLVIMENTO INICIAL DA MACAÚBA

A exploração econômica da macaúba [*Acrocomia aculeata* (Jacq.) Lodd. ex Mart.] está passando por processo de transição do extrativismo para cultivos agrônômicos, o que requer estudos com adubação para a cultura. Objetivaram-se avaliar a resposta de três acessos de macaúba a doses crescentes de nitrogênio e potássio, cultivados até o segundo ano no campo; e obter um referencial para os teores de nutrientes minerais na folha. O experimento foi montado em parcelas subdivididas, no delineamento em blocos casualizados, com cinco tratamentos principais nas parcelas (doses de N e K) e três tratamentos secundários nas subparcelas (acessos), com três repetições, cada parcela contendo três plantas. Ao final do segundo ano de cultivo, foram avaliados: altura de plantas, número de folhas, vigor e teores de nutrientes minerais nos tecidos foliares. Observou-se resposta diferenciada entre os acessos avaliados, indicando que existem genótipos mais eficientes no uso dos insumos minerais. Houve resposta diferenciada e positiva a doses crescentes de adubação com N e K em cobertura no desenvolvimento vegetativo de acessos de macaúba até o segundo ano de cultivo no campo, indicando que há variabilidade na espécie quanto à eficiência nutricional. A dose de fertilização com N e K correspondente a 360 g de N + 480 g de K₂O por planta, aplicada em quatro parcelamentos durante os dois anos iniciais do cultivo, foi insuficiente para alcançar o desenvolvimento vegetativo máximo dos três acessos de macaúba avaliados. Não houve variação nos teores de macro e micronutrientes na matéria seca das folhas de macaúba dos três acessos avaliados.

Palavras-chave: *Acrocomia aculeata*, adubação de cobertura, cultivo agrícola, teor de nutriente mineral na folha.

INTRODUCTION

Macaw palm [*Acrocomia aculeata* (Jacq.) Lodd. ex Mart.] is a naturally occurring oil palm in almost the entire territory of Brazil. Its productive potential can be compared with the oil palm (*Elaeis guineensis* Jacq.), which is the crop with highest oil yield and contributes to increase the proportion of vegetable oil produced worldwide (Corley and Tinker, 2003). In this context, macaw was identified as strategic crop to increase and diversify the production of vegetable oil, with a view to meet the demand for biodiesel (Motoike and Kuki, 2009; Pires et al., 2013).

Nearly all cumulative knowledge about this plant is compiled in studies addressing natural stands and restricted primarily to the evaluation of fruit production and oil quality (Scariot et al., 1991; Pimentel et al., 2011; Abreu et al., 2012; Pires et al., 2013). On the other hand, to establish macaw palm as raw material for biodiesel production, the trees must be grown and studied in agricultural environments. Several public and private institutions have dedicated efforts to the study of this crop, but the data of cultivated palm stands are still partial. Most field experiments were initiated after the laboratory germination process was developed in 2007 (Motoike et al., 2013). In this regard, little is known about the fertilization requirements of macaw palm.

Because the plant occurs naturally in savanna areas, there is a false impression that macaw palm is undemanding in terms of soil fertility. The natural occurrence of macaw palm trees in the State of Minas Gerais in relation with diagnostic

soil properties was analyzed by Motta et al. (2002); these authors observed that the presence of native macaw palm is associated with eutrophic soils, in which P levels are median and K levels high. Ares et al. (2003) studied the response of peach palm (*Bactris gasipaes* Kunth) to fertilization with N-P-K fertilizer and the nutritional status in soils of Central Amazonia, and found that plant growth of unfertilized trees was stunted, compared to trees treated with mineral fertilization. These studies indicate that the native palms are responsive to soil fertility, as similarly observed for cultivated palm trees, e.g., oil palm and coconut (Sobral, 1998; Viégas and Botelho, 2000).

Although palm trees developed in tropical soils and are tolerant to soil acidity and low fertility, fertilization is necessary for a sustainable production in agricultural systems. The continuous growth of coconut (*Cocos nucifera* L.) results in the removal of large quantities of nutrients that need to be replenished by fertilization (Sobral and Leal, 2005). The nutrients extracted from the soil at highest quantities by palms are mostly nitrogen and potassium (Pillai and Davis, 1963; Ouvrier, 1984; Corley and Tinker, 2003; Sobral and Leal, 2005). Ollivier et al. (1999) evaluated the nutritional status of commercial coconut plantations in New Guinea and also identified N and K as the most yield-limiting elements of this palm tree.

However, no data can be found in the literature on the nutrient demand and fertilization of macaw palm. The assessment of the response of this plant to different fertilization levels and information for the development of a fertilizer recommendation for

this species are therefore essential in support of commercial cultivation.

This study evaluated the response of three macaw genotypes, grown in the field until the 2nd year, to five N and K fertilizer rates, and proposed reference values of the mineral nutrient leaf concentrations of cultivated palm stands.

MATERIAL AND METHODS

The study was carried out at the Experimental Station of Araçuaia, MG, of the Universidade Federal de Viçosa (UFV; 20° 39' 16.63" S and 42° 31' 59.40" W). The soil of the experimental area was classified as *Latossolo Vermelho-Amarelo*, according to Embrapa (2006), an Oxisol (Soil Survey Staff, 2014). The experimental area was located in the upper third of a slope (mean declivity approximately 25 %), previously used as natural pasture with low fertility, without records of previous crop cultivation at the site (Table 1).

The experiment was arranged in a split-plot randomized block design with five main treatments in plots (increasing N and K rates) and three secondary treatments in subplots (macaw palm genotypes) in three blocks, each plot containing three plants. For each crop row, a border line was established, in which the plants were not side-dressed.

The main treatments were: T1 = no N and K side-dressing (control); T2 = side-dressing with 30 % of the estimated N and K rates; T3 = side-dressing with 60 % of the estimated N and K rates; T4 = side-dressing with 90 % of the estimated N and K rates; T5 = side-dressing with 120 % of the estimated N and K rates (Table 2).

The estimated N and K reference rates (100 %) applied per cultivated hectare of macaw palm, were based on the mean fertilizer recommendations for cultivated palm trees: coconut (*Cocos nucifera*), oil palm (*Elaeis guineenses*) and peach palm (*Bactris gasipaes*) (Sobral, 1998; Viégas and Botelho, 2000; Fonseca et al., 2008). Then, the mean estimated values per ha (100 %) were converted to increasing percentage levels: 0, 30, 60, 90, and 120 %.

The secondary treatments consisted of macaw genotypes from three regions of the State of Minas Gerais: Central region, municipality of Betim (genotype 1); Zona da Mata, municipality of Piranga (genotype 2); and Campos das Vertentes, municipality of Barroso (genotype 3); representing three macaw populations.

Eight-month-old seedlings were planted in the field at the end of the rainy season, at a plant spacing of 5 × 5 m (density 400 plants ha⁻¹). Fertilization at the plant base was carried out and a first side-dressing, identical for all treatments, to

establish the crop in the field as follows: 400 g of superphosphate plus 200 g limestone per seedling at planting, followed by 40 g urea, 40 g KCl and 25 g borax side-dressed per plant, 30 days after planting. At the beginning of the following rainy season, the fertilizer rate treatments (side-dressed N and K rates) were applied. Each year, two fertilization applications were side-dressed, one at the beginning and the other at the end of the rainy season (Table 2). At the end of the 2nd year of cultivation, the following characteristics were assessed: plant height, leaf number and plant vigor; and the chemical properties: leaf contents of mineral nutrients. To enable statistical analysis by linear regression, the fertilizer rates applied in side-dressing in the first and second years were tallied, generating a value in grams that expresses the amount of applied N plus K (Table 3).

Table 1. Physical and chemical analysis of the soil in the experimental area, evaluating five N and K rates and three macaw genotypes, at the Experimental Station of Araçuaia, MG

Attribute ⁽¹⁾	0.00-0.20 m	0.20-0.40 m
pH(H ₂ O)	5.1	4.9
P (mg dm ⁻³)	2.9	1.1
Prem (mg dm ⁻³)	13.6	11.1
K (mg dm ⁻³)	35	23
Ca ²⁺ (cmol _c dm ⁻³)	0.2	0.0
Mg ²⁺ (cmol _c dm ⁻³)	0.1	0.1
Al ³⁺ (cmol _c dm ⁻³)	2.0	1.2
H+Al (cmol _c dm ⁻³)	12.54	9.41
SB (cmol _c dm ⁻³)	0.39	0.16
CEC (t) (cmol _c dm ⁻³)	2.39	1.36
CEC (T) (cmol _c dm ⁻³)	12.93	9.57
V (%)	3	2
m (%)	84	88
OM (dag dm ⁻³)	6.9	4.8
Zn (mg dm ⁻³)	0.5	0.3
Fe (mg dm ⁻³)	146.6	74.4
Mn (mg dm ⁻³)	3.9	1.6
Cu (mg dm ⁻³)	0.4	0.2
B (mg dm ⁻³)	0.1	0.0
Clay (g kg ⁻¹)	440	410
Silt (g kg ⁻¹)	100	90
Sand (g kg ⁻¹)	460	500
Textural class	Sandy clay	Sandy clay

⁽¹⁾ P, K, Fe, Zn, Mn, Cu: extractor Mehlich-1; Ca²⁺, Mg²⁺, Al³⁺: extractor KCl 1 mol L⁻¹; H+Al: extractor calcium acetate 0.5 mol L⁻¹, pH 7.0; B: extractor hot water; S: extractor monocalcium phosphate acetic acid; SB: sum of bases; CEC (t): cation exchange capacity effective; CEC (T): cation exchange capacity in pH 7.0; V: bases saturation; m: aluminium saturation; OM: organic matter, by oxidation with Na₂Cr₂O₇ 2 mol L⁻¹ + H₂SO₄ 5 mol L⁻¹; P-rem: remaining phosphate in solution with 60 mg dm⁻³ de P.

Table 2. Side-dressing of N and K per macaw palm tree grown for two years of cultivation, at the Experimental Station of Araponga, MG

Treatment/rate (D)	1 st year		2 nd year	
	Side dressing 1 (Oct/2009)	Side dressing 2 (Mar/2010)	Side dressing 1 (Oct/2010)	Side dressing 2 (Mar/2011)
D1- 0 %	no fertilization	no fertilization	no fertilization	no fertilization
D2- 30 %	40 g Urea + 40 g KCl	40 g Urea + 40 g KCl	60 g Urea + 60 g KCl	60 g Urea + 60 g KCl
D3- 60 %	80 g Urea + 80 g KCl	80 g Urea + 80 g KCl	120 g Urea + 120 g KCl	120 g Urea + 120 g KCl
D4- 90 %	120 g Urea + 120 g KCl	120 g Urea + 120 g KCl	180 g Urea + 180 g KCl	180 g Urea + 180 g KCl
D5- 120 %	160 g Urea + 160 g KCl	160 g Urea + 160 g KCl	240 g Urea + 240 g KCl	240 g Urea + 240 g KCl

Table 3. Nutrients (N and K) applied in the first two years of development of macaw palm trees grown at the Experimental Station of Araponga, MG

Treatment (Rate)	Side dressing ⁽¹⁾ (1 st and 2 nd year) ⁽²⁾		Applied nutrient (1 st and 2 nd year)		Total applied nutrients	Ratio N/K	
	Urea	KCl	N	K ₂ O	N+K ₂ O	N	K ₂ O
	g per plant						
D1	0	0	0	0	0	0.00	0.00
D2	200	200	90	120	210	0.43	0.57
D3	400	400	180	240	420	0.43	0.57
D4	600	600	270	360	630	0.43	0.57
D5	800	800	360	480	840	0.43	0.57

⁽¹⁾ Commercial fertilizer applied - 45 % N - ureia; 60 % K₂O - KCl. ⁽²⁾ Summary of side-dressing 1st and 2nd year, as detailed in table 2.

Plant height was measured with a ruler consisting of PVC pipe, graded in 0.10 m intervals. The height was measured from the apex of the youngest leaf to the ground level. The number of leaves was counted from leaf 1 (first open leaf immediately below the youngest leaf). The plant vigor was assessed on a 1-5 rating scale, where 1 represented very low plant vigor and 5 very high vigor. To evaluate the leaf nutrient contents, the first fully expanded leaf from the apex was used as index leaf (corresponding to leaf 2 or 3 in this experiment). About 20 leaflets were collected from either side of the midrib of the leaf in the three plants of the plot, to compose composite samples. Then the samples were dried at 72 °C for 72 h, ground and homogenized to determine the mineral nutrient contents by the following methods: N by titration (Kjeldahl method) after sulfuric acid digestion; B, S and P by nitro-perchloric digestion and colorimetric quantification; K by nitro-perchloric digestion and quantification by flame photometry; Ca, Mg, Fe, Cu, Zn, and Mn by nitro-perchloric digestion and quantification by atomic absorption spectrophotometry; and Cl by hot water extraction for 1 h, followed by titration with silver nitrate.

The leaf number and plant vigor values were transformed by equation $x' = \sqrt{x} + 1$ to approach normal distribution, where x' is the transformed value and x the original value; together with plant height data, these values were subjected to analysis

of variance. For comparison among genotypes, the Tukey test was used at 5 % probability. For the quantitative variables (rates), the data were subjected to regression analysis and fit to polynomial (linear or quadratic) equations, according to the significance of the regression parameters of the t test and the adjusted coefficient of determination (R^2). To this end, software SAEG, version 9.1 (SAEG, 2007) was used.

RESULTS

There was a significant effect of fertilizer rates (plot) on all variables (plant height, plant vigor and leaf number - Figure 1). The response to all fertilizer levels was positive, whereas the peak of the curve was not reached in the experimental period, i.e., the maximum N and K fertilizer rates above which plants are no longer responsive to fertilization.

Difference among genotypes (subplots) was also observed in all response variables (plant height, plant vigor and leaf number), and the best development in the genotype from Barroso, with best performance for all characteristics (Figure 2).

In the study of interactions between rate and genotypes, the partitioning of the effect of fertilizer

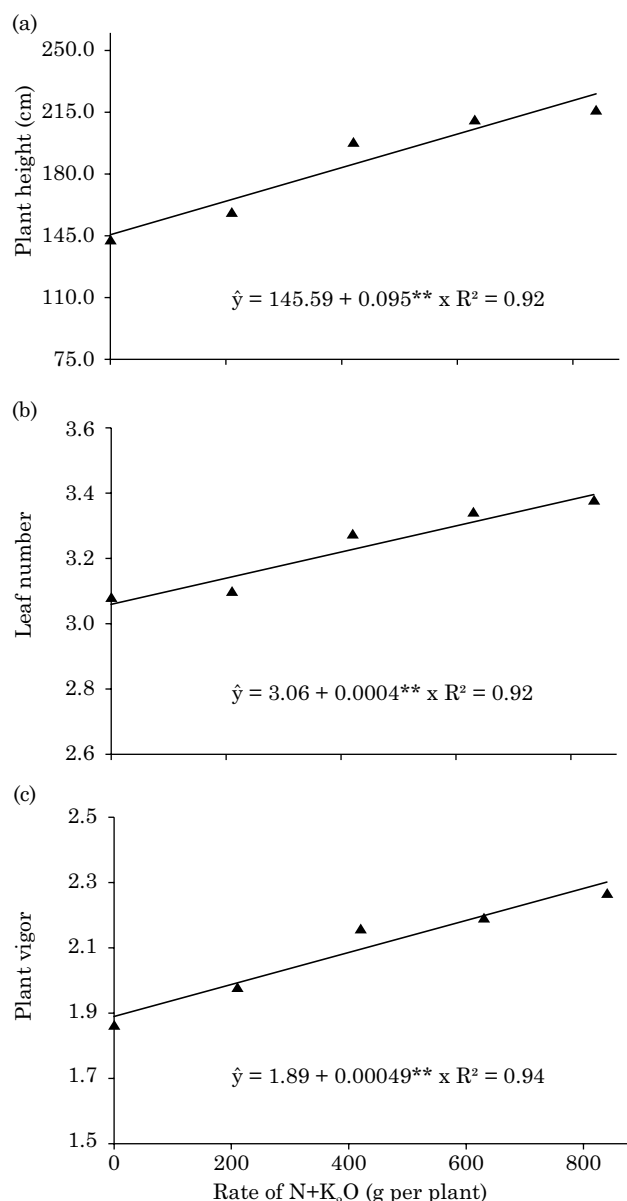


Figure 1. Plant height (a), plant vigor (b) and leaf number (c) of macaw palm plants in response to five side-dressed N and K rates, estimated in the second year of field cultivation. **: significant at 1 % by the t test.

rates within genotypes showed that, for the variable plant height, plants of the genotype from Piranga performed differently, fitting to the quadratic model, while the behavior of the other genotypes fitted to the linear model. For the variable plant vigor, the behavior among genotypes was similar, with superior performance in plant development of the genotype from Barroso again. With regard to leaf number, the curve of the genotype from Barroso was different from the others, but the leaf number of all genotypes tended to increase in response to higher

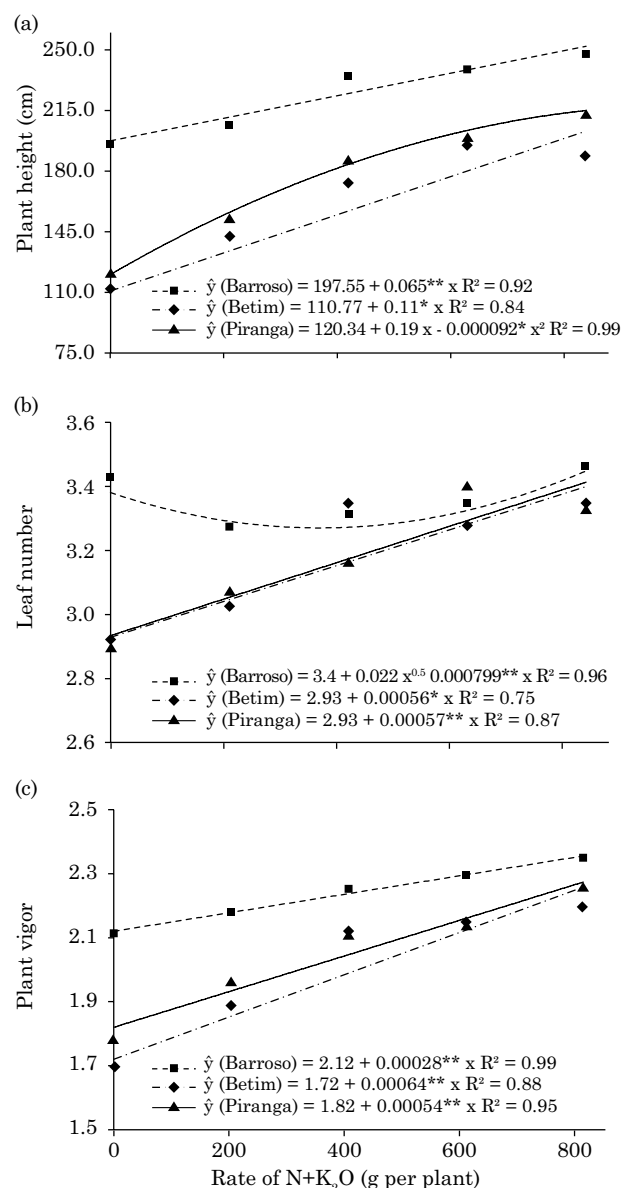


Figure 2. Plant height (a), plant vigor (b) and leaf number (c) of plants of three macaw genotypes in the second year of field cultivation in response to N+K rates. **: significant at 1 % by the t test.

N and K rates. This higher leaf number indicates earlier development in palm trees.

The partitioning of the effects of the interactions genotype - fertilizer rate showed that the genotype from Barroso had a taller plant height, higher plant vigor and greater leaf number at the lower rates (0 and 210 g N+K per plant). At higher rates, the genotypes performed similarly for leaf number and plant vigor, without differing from each other, while the genotype from Betim was shorter than the others (Figure 2).

In terms of leaf contents of mineral nutrients, no effect of genotype or the interaction fertilizer rate - genotype was observed. However, an effect of N and K rates on K, Ca, Mg, S, Zn, Mn, and Cu contents was detected (Figures 3 and 4). The N, P, Cl, B, and Fe leaf contents did not fit the tested regression models. The means of the mineral nutrient contents in treatment five, with best plant development for the three genotypes in the 2nd year of field cultivation, as evidenced by taller plant height, higher leaf number and greater plant vigor (Figure 1), were: 30.70; 1.67; 13.64; 4.94; 1.48; 2.26; 3.67 g kg⁻¹ of N, P, K, Ca, Mg, S, and Cl, respectively,

and; 39.28; 4.00; 11.33; 126.89; 30.22 mg kg⁻¹ Cu, Zn, Fe, and Mn, respectively, in leaf 2 and 3 (Figure 4).

DISCUSSION

An increasing plant response to higher fertilizer levels was observed in all treatments (Figure 1). It was however not possible to determine the rate of maximum response in the studied range of regressions. Rate five, corresponding to 120 % of

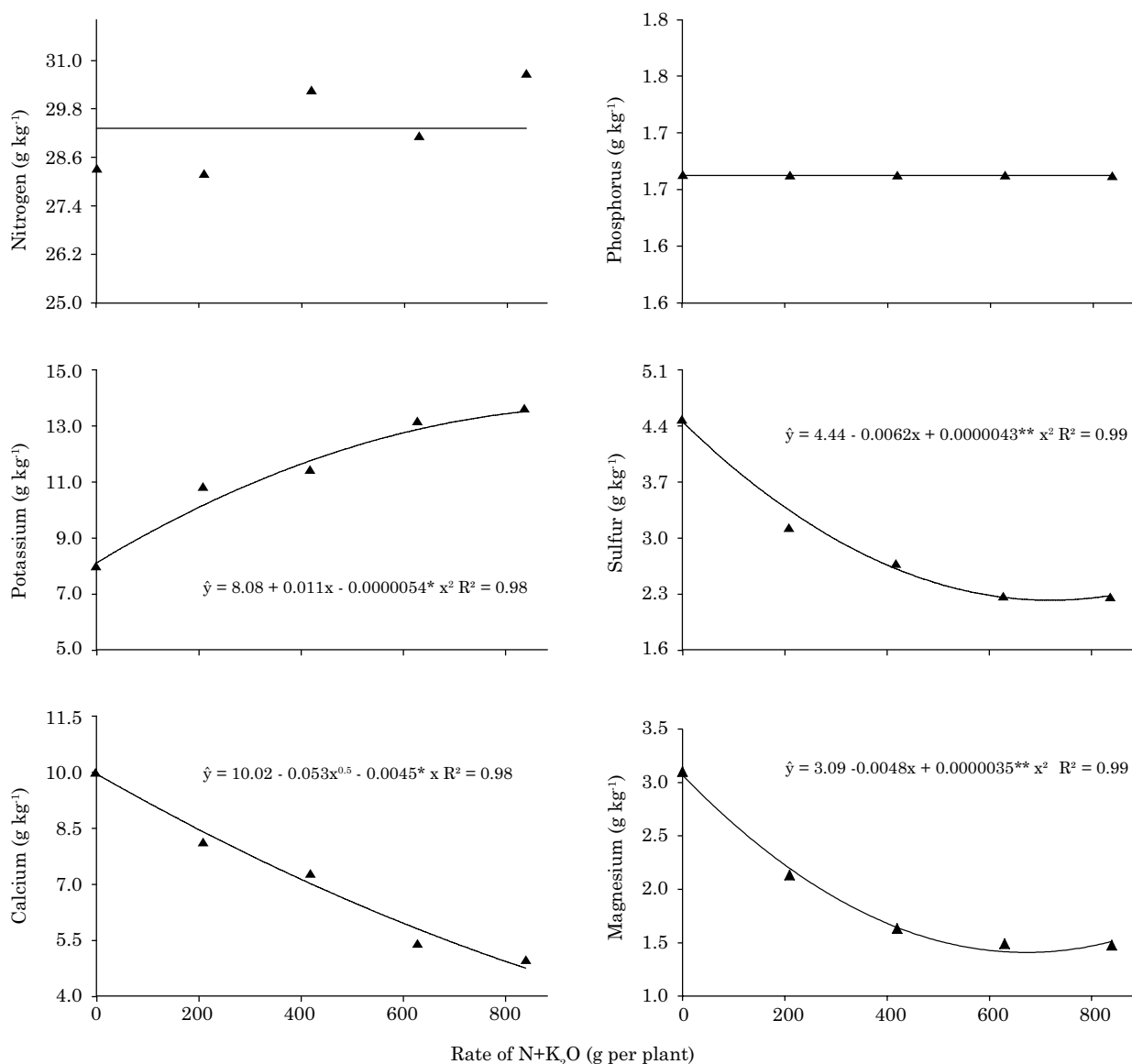


Figure 3. Variation in mineral nutrients contents of macaw plants grown in the field for two years, in response to five side-dressed N and K rates. For N, P, and Ca, effect of rate was not significant by the t test, at 5 %; for K, S and Mg, ** and * indicate significance of the regression coefficient at 1 and 5 % by the t test, respectively.

the mean fertilizer recommendations applied per hectare for coconut, oil palm and peach palm, was probably underestimated for macaw palm. A likely explanation would be the dilution of fertilizer per plant, since coconut and oil palm are planted at a density of 200 and 175 plants ha⁻¹, respectively. For macaw palm, the density is 400 plants ha⁻¹, which tends to reduce the N and K rate per plant by half.

In comparison, the genotype from Barroso had a better vegetative growth than others (Figure 2), indicating best regional adaptation. One should however remember plants were assessed in the 2nd

year after planting, in the juvenile stage. Therefore, the assessment of fruit and oil yield was not addressed in this paper. A striking characteristic in this experiment was the slow initial plant growth, which can be explained by the wild character of the (non-domesticated) species. In the first year of cultivation, there was practically no visual difference between treatments, although the genotype from Barroso was apparently superior from the seedling phase onwards, which may have contributed to the better performance of this genotype under field conditions. This slow initial growth has been observed in commercial macaw plantations until the

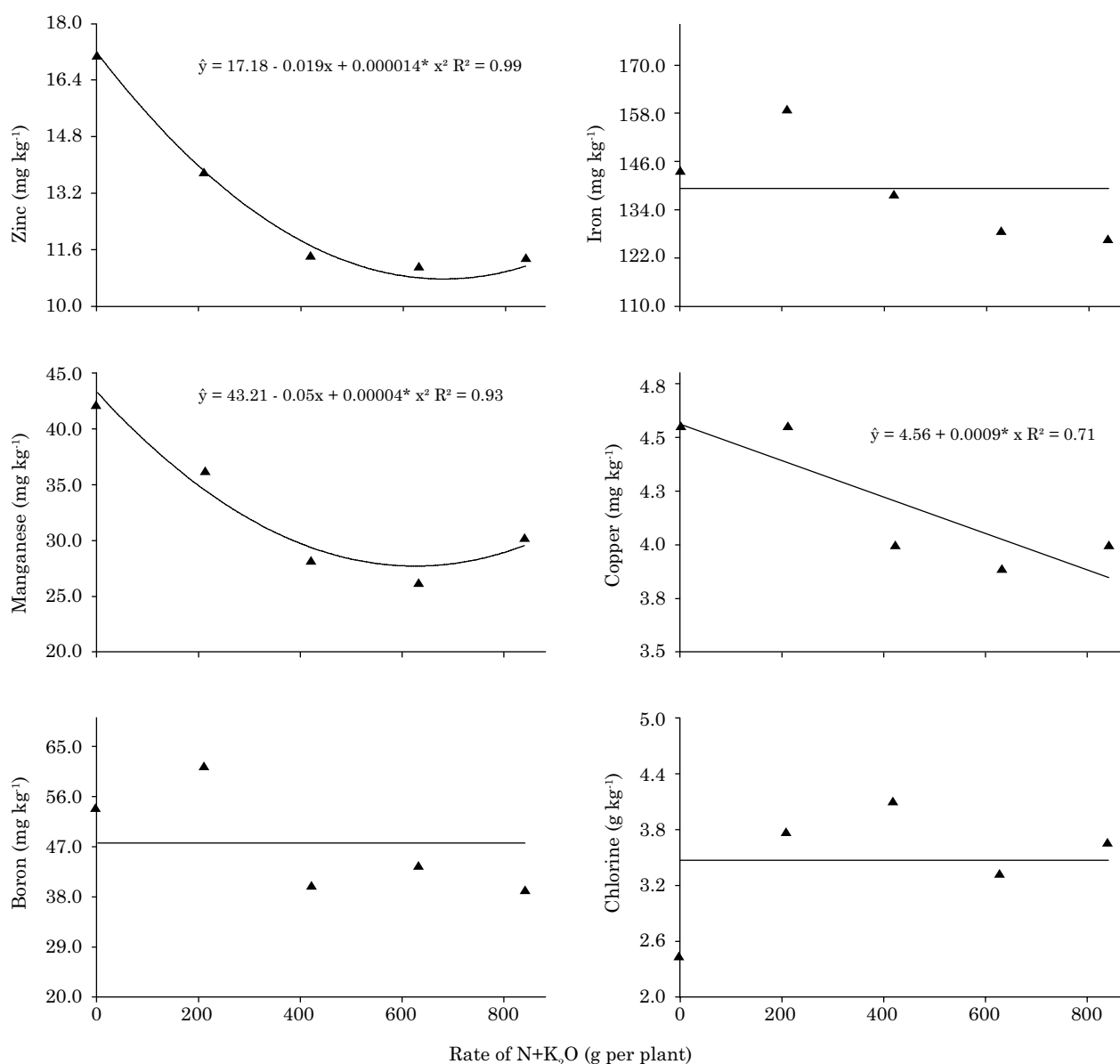


Figure 4. Variation in mineral nutrients contents of macaw plants grown in the field for two years, in response to five side-dressed N and K rates. For B and Fe, effect of rate was not significant by the t test, at 5 %; for Cu, Mn, Mo and Cl, ** and * indicate significance of the regression coefficient at 1 and 5 % by the t test, respectively.

2nd year of growth. After this period, plant growth is usually exponential until the end of the juvenile stage, normally in the 5th year after planting in the field (Motoike et al., 2013). However, more research is needed on the subject to investigate the growth stages of the species.

Analyzing the effect of the partitioning of interactions genotype within fertilizer rate, higher plant height, vigor and a greater leaf number were observed at the lower rates (0 and 210 g N+K per plant) for the genotype from Barroso. The leaf number in juvenile palm plants indicates the phenological stage (Viégas and Botelho, 2000; Corley and Tinker, 2003). The higher the leaf number, the more advanced is the development stage, which in turn is strongly influenced by fertility, i.e., well-nourished palms are earlier. This difference in macaw genotype performance may be partly attributed to fertilization. On the other hand, it is likely that the nutrient use efficiency of the genotype from Barroso is higher, since the vegetative growth was superior to the others at lower fertilizer rates. At the higher rates (420, 630 and 840 g N+K per plant), the genotypes behaved similarly, with the exception of the Betim genotype, which had a shorter plant height at the highest rate (Figure 2). The nutritional status and yield of coconut trees are influenced by the interaction between climate, soil fertility and variety, indicating a similar performance in macaw palm, which would explain the different responses of genotypes to fertilizer rates (Ollivier et al., 1999).

For the contents of primary nutrients (N, P and K), it was observed that increasing N and K rates influenced only K. The leaf concentrations of N and P did not fit the tested regression models. Leaf N was probably strongly affected by soil N. In the experimental area, in spite of the low fertility (Table 1), the content of soil organic matter was high (6.9 and 4.8 % in the 0.00-0.20 and 0.20-0.40 m layers, respectively). This organic matter may have contributed to maintain high leaf N contents, even at the lowest fertilizer rates. The mean N contents in this experiment ranged from 28.3 to 30.7 g kg⁻¹ at the lowest and highest N and K rates, respectively. These levels are higher than those found by Pires et al. (2013), who reported leaf N contents between 21.1 (leaf 7 = lowest content) and 28.0 g kg⁻¹ (leaf 1 = highest value), proving the hypothesis that N is supplied by organic matter. On the other hand, the mean P content was not changed in response to N rates and K (Figure 3), indicating that the P rate applied at the plant base was sufficient to meet the growing plant demand until the second year, with no dilution effect. Increasing N-P-K rates on coconut were tested, with no yield response to the P increase (Sobral and Leal, 2005). This suggests palms are little responsive to increasing P applications. The increase in K leaf contents reflects the increasing rates of this nutrient, indicating that the initial rates were insufficient for full plant development, as

shown by the crop assessment, since the vegetative growth in response to the applied rates (Figures 1 and 2) fell short of the maximum potential. From the third rate, K leaf concentrations tended to become stable.

For the secondary macronutrients (Ca, Mg and S), the mathematical models showed a dilution effect caused by the greater vegetative growth of the plants under higher N and K rates (Figure 3). In addition, it can be inferred that the levels of these elements in the soil were underestimated. In this experiment, the fertility of the area used was low, with low Ca and Mg levels (Table 1) and liming was only applied at the plant base, not across the entire area. However, it is believed that the supply of these elements was not deficient during the initial development phase (first two years of cultivation). The Ca, Mg and S contents were 10.0-4.9; 3.1-1.48 and from 4.48-2.26 g kg⁻¹, respectively. The nutritional status of native macaw palm was studied in soil of the Cerrado region (Teles et al. 2008), resulting in mean values of Ca, Mg and S of 12.9; 1.6 and 0.4 g kg⁻¹, respectively. Although the mineral nutrient leaf concentrations were related to the plant age, the values in the above-cited studies were similar, and despite the dilution effect, these elements were not deficient enough to limit the plant development.

For the anionic micronutrients Cl and B, there was no adjustment of mathematical models to express the biological phenomenon. However, the Cl content at rate one without side-dressing (2.4 g kg⁻¹) was significantly lower than the levels observed at higher rates (3.78; 4.11; 3.33, and 3, 67 g kg⁻¹ under rates, two, three, four, and five respectively) (Figure 4). The commercial fertilizer used in the experiment as K source was potassium chloride (KCl), which justifies the increase in Cl under increasing N and K rates. However, the Cl content was relatively high compared to the other crops, but close to that observed in other palm species (Sobral, 1998; Viégas and Botelho, 2000; Wijebandara and Ranasinghe, 2004). The beneficial effect of Cl on palms was demonstrated by Uexkull (1972), by the higher productivity in treatments with K fertilization with Cl (KCl) than in those treated with K fertilizer without Cl (KNO₃), reinforcing the importance of this element in the nutrition of palm trees. Chlorine has been reported as a complementary element in the osmotic balance of palms by Corley and Tinker (2003), for a better control of the stomatal regulation and osmotic balance within the cell vacuole. On the other hand, the B content decreased with increasing N and K rates, although it was not possible to fit a mathematical model to the data, indicating a dilution effect of this element. However, since fertilization at planting contained 25 g borax per plant, a deficiency in B supply for growth and early macaw palm development seems rather unlikely.

With regard to the cationic metal micronutrients, only Fe was not adjusted to a mathematical model to explain the biological phenomenon, although the means show a dilution trend of this element in response to the increases in N and K rates. For Zn, Mn, and Cu, as similarly observed for the secondary macronutrients, a dilution effect in leaf concentrations was also observed under increasing N and K rates (Figures 3 and 4). This dilution effect shows the importance of applying a balanced fertilizer, including the contribution of these metal micronutrients to ensure high yields, since in commercial coconut plantations, these elements are often below the critical level (Wijebandara and Ranasinghe, 2004).

Despite the lack of studies on mineral nutrition of macaw, the order of magnitude of the levels of mineral nutrients was similar to that observed in other studies (Teles et al., 2008; Pires et al., 2013). On the other hand, in a study on the ecophysiological parameters of macaw palm by Pires et al. (2013), the authors observed variation in mineral contents according to the age of the sampled leaf on the plant. These authors showed that the primary macronutrient (N, P and K) contents tend to decrease with age in young leaves of macaw plants. This indicates the difficulty of establishing reliable benchmarks to assess the nutritional status of macaw at a given moment, suggesting the need for studies to define the leaf index and sufficiency levels of mineral elements for this crop. The dilution effects of Ca, Mg, S, B, Zn, Mn, and Cu would probably have been aggravated and become growth-limiting if the subsequent development stages had been evaluated.

It is noteworthy that the interactions of N and K with soil are weak, particularly the ionic bonds, for being monovalent ions. Moreover, in acid soils, these elements dissociate into positive valence ions (NH_4^+ and K^+), facilitating their movement in the soil profile. This suggests ready availability of these metals to plants when applied in soluble forms (fertilizers), which explains the increase in leaf contents under increasing fertilizer rates in this study. On the other hand, the plants have limited selectivity of the membranes, and an antagonistic effect on the uptake of nutrients with similar physico-chemical characteristics may occur (Marschner, 1995). In the case of high K^+ contents in the soil solution, there may be competition for absorption of other cations, such as Ca and Mg. However, plants have physiological mechanisms of adaptation to the physical and chemical variations in the environment. Thus, imbalances are only observed when the variations in soil nutrient concentrations are extreme (Ernani et al., 2007).

Nitrogen can be found in various forms in the soil. It is taken up by the plant both in anionic (NO_3^-) and cationic form (NH_4^+), and the latter

can predominate in acidic soils with high organic matter content (Cantarella, 2007), as noted in the soil of the experimental area (Table 1). Nitrogen applied as urea can be quickly converted into NH_4^+ , which in turn contributes to increase acidification. In this case, the high N rates may also have contributed to the antagonistic effect observed in relation to other essential cations. Additionally, although N and K applied in this study were not sufficient to induce maximum vegetative growth (Figure 1), the highest amounts of N and K may have induced a nutrient imbalance in the soil, causing competitive antagonism. Therefore, it is suggested to evaluate the plant response to increasing fertilization in future studies, taking the increase of liming and micronutrient fertilization into account as well.

CONCLUSIONS

A differentiated and positive response to increasing side-dressed N and K fertilizer rates in the vegetative development of macaw genotypes was observed until the 2nd year of field cultivation, indicating variability in the species in terms of nutrient use efficiency.

Fertilization with N and K rates corresponding to 360 g N + 480 g K_2O per plant, in four split applications during the first two years of field cultivation, was insufficient to induce maximum vegetative development in the three tested macaw genotypes.

Fertilization with N and K rates induced no changes in macro- and micronutrients in leaf dry matter of the three macaw genotypes.

Leaf contents of 30.70; 1.67; 13.64; 4.94; 1.48; 2.26; 3.67 g kg^{-1} of N, P, K, Ca, Mg, S, and Cl, respectively, and; 39.28; 4.00; 11.33; 126.89; 30.22 mg kg^{-1} of B, Cu, Zn, Fe, and Mn, respectively, were related to a better vegetative development in the first two years of cultivation of three macaw genotypes in the field.

ACKNOWLEDGEMENTS

The authors are indebted to the Brazilian Council for Scientific and Technological Development (CNPq) for the scholarship of the first author, Financiadora de Estudos e Projetos (Finep) and Brazilian Agricultural and Cattle-Breeding Research Company (Embrapa) for funding the research project (project Propalma) and the Federal University of Viçosa (UFV) for the infrastructure used in this study.

REFERENCES

- Abreu AG, Priolli RHG, Azevedo Filho JA, Nucci SM, Zucchi MI, Coelho RM, Colombo CA. The genetic structure and mating system of *Acrocomia aculeata* (Arecaceae). *Genet Molec Biol*. 2012;35:1-3.
- Ares A, Falcão N, Yuyama K, Yost RS, Clement CR. Response to fertilization and nutrient deficiency diagnostics in peach palm in Central Amazonia. *Nutr Cycl Agroecosyst*. 2003;66:221-32.
- Cantarella H. Nitrogênio. In: Novais RF, Alvarez VVH, Barros NF, Fontes RLF, Cantarutti RB, Neves JCL, editores. *Fertilidade do solo*. Viçosa, MG: Sociedade Brasileira de Ciência do Solo; 2007. p.375-470.
- Corley RHV, Tinker PB. *The oil palm*. 4th ed. Oxford: Blackwell Science; 2003.
- Empresa Brasileira de Pesquisa Agropecuária - Embrapa. Centro Nacional de Pesquisa do Solo. Sistema brasileiro de classificação de solos. Brasília, DF: 2006.
- Ernani PK, Almeida JA, Santos FC. Potássio. In: Novais RF, Alvarez VVH, Barros NF, Fontes RLF, Cantarutti RB, Neves JCL, editores. *Fertilidade do solo*. Viçosa, MG: Sociedade Brasileira de Ciência do Solo; 2007. p.551-94.
- Fonseca EBA, Moreira MA, Carvalho JG. *Cultura da pupunheira (Bactris gasipaes Kunth)*. Lavras: Universidade Federal de Lavras; 2008.
- Marschner H. *Mineral nutrition of higher plants*. 2nd ed. London: Academic Press; 1995.
- Motoike SY, Carvalho M, Pimentel LD, Kuki KN, Paes JMV, Dias HCT, Sato AY. *A cultura da macaúba: implantação e manejo de cultivos racionais*. Viçosa, MG: Universidade Federal de Viçosa; 2013.
- Motoike SY, Kuki KN. The potential of macaw palm (*Acrocomia aculeata*) as source of biodiesel in Brazil. *Int Rev Chem Eng*. 2009;1:632-5.
- Motta PE, Curi N, Oliveira Filho AT, Gomes JBV. Ocorrência de macaúba em Minas Gerais: relação com atributos climáticos, pedológicos e vegetacionais. *Pesq Agropec Bras*. 2002;37:1023-31.
- Ollivier J, Akus W, Bonneau X. Coconut nutrition in Papua New Guinea. *Coconut Res Develop*. 1999;15:76-105.
- Ouvrier M. Exportation par la récolte du cocotier PB-121 em fonction de la fumure potassique et magnésienne. *Oleagineux*. 1984;39:263-71.
- Pillai NG, Davis TA. Exhaust of macronutrients by the coconut palm: a preliminary study. *Indian Coconut J*. 1963;16:81-7.
- Pimentel LD, Dias LAS, Paes JMV, Sato AY, Motoike SY. Diversidade no gênero *Acrocomia* e proposta de subdivisão da espécie *Acrocomia aculeata*. *Inf Agropec*. 2011;32:81-7.
- Pires TP, Souza ES, Kuki KN, Motoike SY. Ecophysiological traits of the macaw palm: A contribution towards the domestication of a novel oil crop. *Ind Crops Produc*. 2013;44:200-10.
- Scariot A, Hay JD, Lleras E. Reproductive biology of the palm *Acrocomia aculeata* in Central Brazil. *Biotrópica*. 1991;23:12-22.
- Sistema para Análises Estatísticas – SAEG. Sistema para Análises Estatísticas, Versão 9.1. Viçosa, MG: Fundação Arthur Bernardes - Universidade Federal de Viçosa; 2007.
- Sobral LF, Leal MLS. Resposta do coqueiro à adubação com ureia, superfosfato simples e cloreto de potássio em dois solos do Nordeste do Brasil. *R Bras Ci Solo*. 2005;23:85-9.
- Sobral LF. Nutrição mineral do coqueiro. In: Ferreira JMS, Warnick DRN, Siqueira LA, editores. *A cultura do coqueiro no Brasil*. 2^a ed. Brasília, DF: Embrapa-Sistema de Pesquisa da Informação; 1998. p.129-57.
- Soil Survey Staff. *Keys to soil taxonomy*. 12th ed. Washington, DC: United States Department of Agriculture. Natural Resources Conservation Service; 2014.
- Teles HF, Rezende CFA, Leandro WM, Pires LL, Tavares PVA, Santos RASG. Teores de nutrientes em folhas de macaúba (*Acrocomia aculeata*) em diferentes estádios fenológicos no cerrado goiano. In: *Anais do 9º Simpósio Nacional do Cerrado*; 2008; Brasília, DF. Brasília, DF: Parla Mundi; 2008. p.1-6.
- Uexkull HR. Response of coconut to (potassium) chloride in the Philippines. *Oléagineux*. 1972;27:13-9.
- Viégas IJM, Botelho SM. Nutrição mineral do dendezeiro. In: Viégas IJM, Muller AA, editores. *A cultura do dendezeiro na Amazônia Brasileira*. Belém: Embrapa Amazônia Oriental/Manaus: Embrapa Amazônia Ocidental; 2000. p.229-73.
- Wijebandara DMDI, Ranasinghe CS. Response of rapid decline affected coconut (*Cocos nucifera* L.) palms to micro-nutrients and common salt. *Cocos*. 2004;16:11-21.