



Agronomía Colombiana

ISSN: 0120-9965

agrocolfabog@gmail.com

Universidad Nacional de Colombia
Colombia

Martínez C., María José; España A., Julio César; De Jesús Díaz V., José
Effect of Eucalyptus globulus biochar addition on the availability of phosphorus in acidic
soil

Agronomía Colombiana, vol. 35, núm. 1, 2017, pp. 75-81

Universidad Nacional de Colombia

Bogotá, Colombia

Available in: <http://www.redalyc.org/articulo.oa?id=180351315011>

- How to cite
- Complete issue
- More information about this article
- Journal's homepage in redalyc.org

redalyc.org

Scientific Information System

Network of Scientific Journals from Latin America, the Caribbean, Spain and Portugal

Non-profit academic project, developed under the open access initiative

Effect of *Eucalyptus globulus* biochar addition on the availability of phosphorus in acidic soil

Efecto de la adición de biocarbonizados de *Eucalyptus globulus* en la disponibilidad de fósforo en suelos ácidos

María José Martínez C.¹, Julio César España A.¹, and José De Jesús Díaz V.¹

ABSTRACT

Phosphorus (P) is one of the primary nutrients limiting crop production. The application of phosphate fertilizers in acidic soils leads to the formation of secondary insoluble compounds that reduces the effectiveness of the fertilizer. The addition of biochar may represent a solution to the problem of nutrients bioavailability, especially P. In this study, tests were performed to determine the effects of amending soil with five different percentages of biochar (0, 5, 10, 20, and 35% w/w) on the phenomena of P sorption and desorption. The effect of soil/biochar contact treatments on P availability was also examined. Phosphorus sorption was lower in the soils containing biochar compared to normal soil. The accumulated desorption quantity after eight consecutive extractions was 85% higher when 35% biochar was added to the soil than soil alone. Moreover, the application of 35% biochar increased the concentration of soluble P up to 38% after 30 days of incubation. Based on these results, we deduced that biochar induces changes in P retention soil properties that may be beneficial for agricultural soils.

Key words: biochar amendment, phosphate fertilizers, agricultural soils, desorption, sorption, incubation.

RESUMEN

El fósforo (P) es uno de los principales nutrientes que limita el crecimiento de los cultivos. La aplicación de fertilizantes fosfatados en los suelos ácidos deriva en la formación de compuestos secundarios insolubles, que disminuyen la eficiencia del fertilizante. La adición de biocarbonizados, puede ser una solución al problema de disponibilidad de nutrientes, especialmente de fósforo. En este estudio se realizaron ensayos para determinar el efecto de un suelo enmendado con cinco niveles de biocarbonizado (0, 5, 10, 20 y 35% p/p) sobre los fenómenos de adsorción y desorción de P. También se evaluó el efecto del tiempo de contacto de las mezclas suelo/biocarbonizado sobre la disponibilidad de P. Se encontró que la adsorción es menor en suelos que contienen carbonizados frente al suelo sin tratamientos. La cantidad desorbida acumulada, después de ocho extracciones consecutivas fue 85% superior cuando se agregó biocarbonizado en 35% p/p. Además, la aplicación de biocarbonizados aumentó la concentración de P soluble hasta 38% después de 30 días de incubación cuando se añade 35% p/p. Los resultados muestran que los biocarbonizados inducen cambios en las propiedades de retención de fósforo del suelo que pueden ser benéficas para los suelos agrícolas.

Palabras clave: enmiendas con biocarbonizados, fertilizantes fosfatados, suelos agrícolas, desorción, adsorción, incubación.

Introduction

Phosphorus is one of the most important nutrients contributing to plant growth (Ritcher and Rao, 2005; Steiner *et al.*, 2007). Preliminary studies show that a majority of highly weathered tropical, equatorial, and volcano-ash derived soils suffer limitation of P which is found mostly in inert forms (Ranno *et al.*, 2007; Quesada *et al.*, 2011).

The occurrence of inert forms can be attributed to the ability of many soil constituents to bind P: clay minerals, iron and aluminum hydroxides, hydroxyl-Al polymers, organomineral complexes and carbonates (Gérard, 2016). These interactions with soil leads to the P being unavailable

to plants, and while P is added as a fertilizer, it is transformed into forms that are minimally available to crops, even under more favorable conditions such as slightly acidic pH (Daza-Torres *et al.*, 2008; Navarro and Navarro, 2013).

The addition of biochar to improve the physical and chemical properties of soil is an ancient practice (Denevan, 1996; Steiner *et al.*, 2007; Gul *et al.*, 2015). Recent studies indicated that in very low-fertility soils, such as in the South American and Amazonian savannas, the addition of biochar improves the availability of P (Lehmann *et al.*, 2003; Steiner *et al.*, 2007; De Luca *et al.*, 2009; Yao *et al.*, 2012; Siddiqui *et al.*, 2016). However, other studies of soil columns demonstrate that the application of biochar significantly

Received for publication: 27 June, 2016. Accepted for publication: 15 March, 2017.

Doi: 10.15446/agron.colomb.v35n1.58671

¹ Chemistry Department, Universidad Nacional de Colombia, Bogota (Colombia). mjmartinezc@unal.edu.co



increases the retention of P in the soil (Novak *et al.*, 2009; Zhao *et al.*, 2016). There have been few studies on the long-term impacts of biochar amendments and how these may influence both P sorption and other soil properties (De Luca *et al.*, 2009; Yao *et al.*, 2012; Gul *et al.*, 2015). Thus, the effect of the application of plant-origin carbon is variable and depends on the type of biochar used, and the reaction conditions during the process of pyrolysis and the soil type (Yao *et al.*, 2012; Mukherjee and Zimmerman, 2013).

Eucalyptus globulus is one of the most planted tree species in the world, mainly in temperate regions. In Colombia, it has become the second most planted tree species and principally is used in wood production. The *E. globulus* plantations in Colombia, although generally with good volumetric growth, are phenotypically, quite heterogeneous. In the same plantation are outstanding trees with good development and individuals of poor growth and twisted bark, among other characteristics not desirable in a commercial plantation (Sánchez-Buitrago, 2013). These no commercial trees could be employed in the production of biochar for new applications in agriculture.

The aim of this study was to evaluate the effect of adding different proportions of *Eucalyptus globulus* biochar to an acidic soil on the phenomena of P sorption and desorption, as well as to characterize the long-term availability of P by incubating P in different soil/biochar treatments in laboratory conditions.

Materials and methods

Soil and biochar

Soil samples were collected at the “Marengo Agricultural Center” located in the Bogota Savanna (Cundinamarca, Colombia), with an approximate altitude of 2,543 m a.s.l. According to USDA, the soil is a Fluventic Humic Dystrudepts, with a thick and dark A horizon originating in lake sediments with a sprinkling of volcanic ash and alluvial clay contributions (Malagón, 2003). A soil sample made up of 20 subsamples was taken in a 1.0 ha area, to a depth of 20 cm (in a zig-zag sampling pattern across the area). Physicochemical properties were evaluated and are shown in table 1.

In general, the soil presents a certain amount of fertility problems, such as acidity and the presence of excessive amounts of aluminum and iron. The pH value indicates that the soil is sufficiently acidic for this property to govern the retention of P through a combination of sorption

mechanisms of clays and colloidal Fe and Al colloids (Daza-Torres *et al.*, 2008; Navarro and Navarro, 2013; Quesada *et al.*, 2011). The biochar used was obtained from *Eucalyptus globulus*, at a finally temperature of 450°C for 3 h, the pyrolysis methodology has been previously described (Jiménez *et al.*, 2006). The main parameters of this biochar are summarized in table 1.

Before beginning the P tests, biochar particle size was reduced and filtered through a sieve below 150 µm in mesh size. Four treatments with different soil/biochar percentages and one treatment control (only soil) were prepared. The percentages of biochar in the four treatments were 5, 10, 20, and 35% w/w.

TABLE 1. Physicochemical characterization of the soil and biochar.

Soil		Biochar	
Parameter ¹		Parameter ²	
Sand (%)	20.6	C (%)	82.4
Clay (%)	41.2	H (%)	4.0
Lime (%)	38.2	N (%)	0.1
MO (%)	7.7	O (%)	13.7
Fe (mg kg ⁻¹)	18.1	P (mg kg ⁻¹)	49.5
Al (mg kg ⁻¹)	23.9	ECEC (cmol ⁺ kg ⁻¹)	47.0
ECEC (cmol ⁺ kg ⁻¹)	12.7	pH	7.0
pH	5.4	IN (mg g ⁻¹)	265.5
P (mg kg ⁻¹)	12.3	SSA (m ² g ⁻¹)	6.4

¹ Soil methods: Texture: Bouyoucos method; MO: Walkley and Black method; pH: soil/water ratio 1:2; ECEC (effective cationic exchange capacity): neutral ammonium acetate method; P: Bray II; Al: KCl 1 M extraction; Fe: DPTA extraction Al: DPTA extraction. ² The biochar characterization methods are described in detail in a prior study (Jiménez *et al.*, 2006). Carbon, hydrogen and nitrogen content were determined by an elemental analyzer (LECO CHN-600); IN: (iodine number): Icontec NTC 4467 method; ECEC: Neutral ammonium acetate method; P: Bray II; pH: Icontec, NTC 4467 method; SSA (specific surface area): BET method.

Phosphorus sorption and desorption

To obtain P-sorption isotherms, 2.5 g of each soil treatment (three repetitions) were weighed in 60 mL polyethylene bottles. Then, 25 mL P solution (KH₂PO₄) was added to each bottle, prepared in CaCl₂ 0.01 mol L⁻¹ and agitated over 24 h. The tested concentrations were C₁: 10 mg kg⁻¹, C₂: 100 mg kg⁻¹, C₃: 250 mg kg⁻¹, C₄: 500 mg kg⁻¹, C₅: 1000 mg kg⁻¹, and a control series without added P. The normal P field application dose is between the values for C₁ and C₂. After the samples reached equilibrium (24 h), they were centrifuged for 10 min at 3,000 rpm, and a 1.0 mL aliquot of the clarified supernatant was taken to determine the amount of P. Inhibition of microbial growth using toluene or chloroform was not applied to any of the tests because this inhibition can increase the solubility of P via processes of cellular lysis (Reddy *et al.*, 1998).

Once the sorption test was completed, the supernatant was removed via filtration, and the solid remainders were extracted using 20 mL Bray II solution (Gómez and Rojas, 2006) and filtered again using Whatman paper No 42. The extraction process was repeated sequentially eight times for each concentration level and for each soil/biochar mix. This number of extractions was selected based on prior work on the same soils using these treatments.

The SigmaPlot 12.0 program (Systat Software, San Jose, CA, USA) was used to fit the sorption isotherms to the Langmuir equation (1), which has been used successfully in other studies of this type (Ranno *et al.*, 2007; Zhang *et al.*, 2012; Xu *et al.*, 2014; Guedes *et al.*, 2016):

$$P_{ads} = KCP_{max} / (1 + KC) \quad (1)$$

Where P_{ads} is the sorbed quantity in the solid phase (mg kg^{-1}), C is the concentration in solution (mg L^{-1}) in equilibrium in the aqueous phase, P_{max} is the maximum sorption or capacity (mg kg^{-1}), and K is a constant related to the energy of P retention (L mg^{-1}).

Effect of contact time

The effect of time on the availability of added P, equivalent to a field dose of $32 \text{ kg ha}^{-1} \text{ P}_2\text{O}_5$, was tested. The soils (20 g) were incubated aerobically in 100 mL polyethylene plastic containers at $19 \pm 2^\circ\text{C}$ and 75% of field capacity. The soil/biochar/P contact times were 0, 7, 14, 21, and 30 d for all treatments. A 2.5 g sample was taken for each incubation time and treatment. Available P was determined using the Bray II method (Gómez and Rojas, 2006). All the values were corrected subtracting edaphic P extracted from control soil with no P exogenous addition. The test was conducted three times.

Sample analysis

P concentrations in solution (1 mL) were determined spectrophotometrically, using the blue molybdenum method with 2% reproducibility (Murphy and Riley, 1962). The adsorbed/desorbed P was calculated as the difference between the quantity of initial P added and the remaining quantity in solution.

Statistical analysis of the data

All determinations were made in triplicate and the data were treated statistically using SPSS 23.0 software for Windows, (SPSS Inc. IL, USA). Analysis of variance (ANOVA) was performed at a 95% confidence level ($P \leq 0.05$).

Results and discussion

Phosphorus sorption and desorption

The data obtained for the sorption isotherms were sufficiently fitted to the Langmuir equation, with an r^2 in all cases of upper to 0.9925 (Tab. 2).

TABLE 2. Parameters of the Langmuir isotherm, describing sorption in different soil/biochar treatments.

Soil/biochar treatment	P_{max} (mg kg^{-1})	K (L mg^{-1})	r^2
Biochar 0%	1513.75 ± 70.07 a	6.97 ± 0.66 a	0.9985
Biochar 5%	1279.71 ± 62.66 b	5.55 ± 0.17 b	0.9968
Biochar 10%	1003.26 ± 67.60 c	5.04 ± 0.81 b	0.9927
Biochar 20%	651.37 ± 18.43 d	1.80 ± 0.16 c	0.9970
Biochar 35%	540.27 ± 16.77 f	1.56 ± 0.17 c	0.9959

Figure 1 shows the data for the sorption and desorption isotherms (average of the three assays, with standard deviations below the size of the symbol). Sorption increases when the concentration of P in solution increases for all the treatments. P sorption in this soil and soil/ biochar mixtures is characterized by L-type isotherms, showing a progressive saturation of the solid phase when P in solute concentration increases, this behavior is more evident when biochar is added to soil. The comparison of isotherms graphics suggests that the influence of biochar is greater at higher P levels and high percentages of added biochar. In the lowest P concentration, sorption did not vary appreciably with biochar addition. However, when the P concentration increases, sorption is more sensitive to the addition of biochar, especially at the 35% proportion.

The Langmuir isotherm parameters (Tab. 2) indicate that this soil presents high phosphorus fixation capacity and shown that P sorption decreases when the proportion of biochar increases, as P_{max} varies from 1,513.75 to 540.27 for biochar percentages from 0 to 35%. This behavior is analogous to that found in other types of biochar applied to acidic soils (Nelson *et al.*, 2011; Xu *et al.*, 2014; Soinne *et al.*, 2014). A decrease in soil acidity is frequently reported after biochar applications (Xu *et al.*, 2014; Gul *et al.*, 2015). A lower adsorbed quantity could be attributed to an increase in soil pH values with the addition of biochar (pH 7, Tab. 1). The pH determinations for different samples showed an increase from 5.4 in the soil up to 6.3 in the treatment with 35% biochar. The increase in pH value for acidic soils translates into an increase in the number of negative charges of soil colloids, leading to an increase in anionic repulsion and reduction of sorption of phosphate

anions (Murphy and Stevens, 2010; Mukherjee *et al.*, 2011). K values showed a decrease as the percentage of biochar increased in the treatment, indicating that sorption is lower and interactions between quantities of adsorbed P and the biochar are weaker. The suggested mechanism for interactions between phosphate anions and the surface of the biochar is the formation of hydrogen bridges with functional elements of the biochar surface: hydroxyl groups, carboxyl groups, carbonyl groups, and even phenolics (Chun *et al.*, 2004; Chen *et al.*, 2008); however, the capacity of biochar to retain phosphates is much lower than that of the soil because the biochar was obtained at high temperatures, high heating velocities, and long contact periods. Under these conditions, the volatile matter and surface functional

groups decreased, with an increase in less-acidic oxygenated groups (Jiménez *et al.*, 2006; Lehmann, 2007).

Figure 1 also shows along with P-sorption isotherms, the desorption points for each concentration and percentage of biochar. In the desorption process, one may infer that desorbed concentrations are low in all cases, including for greater concentrations. The generally low phosphate desorption rates indicated the strong interaction between soil and P (Ren *et al.*, 2015). To better observe the effect of the presence of biochar, the accumulated desorbed P concentration was calculated (eight extractions) expressed as mg kg^{-1} of soil (Fig. 2). The results demonstrate that the presence of biochar favors P desorption, leading to a greater

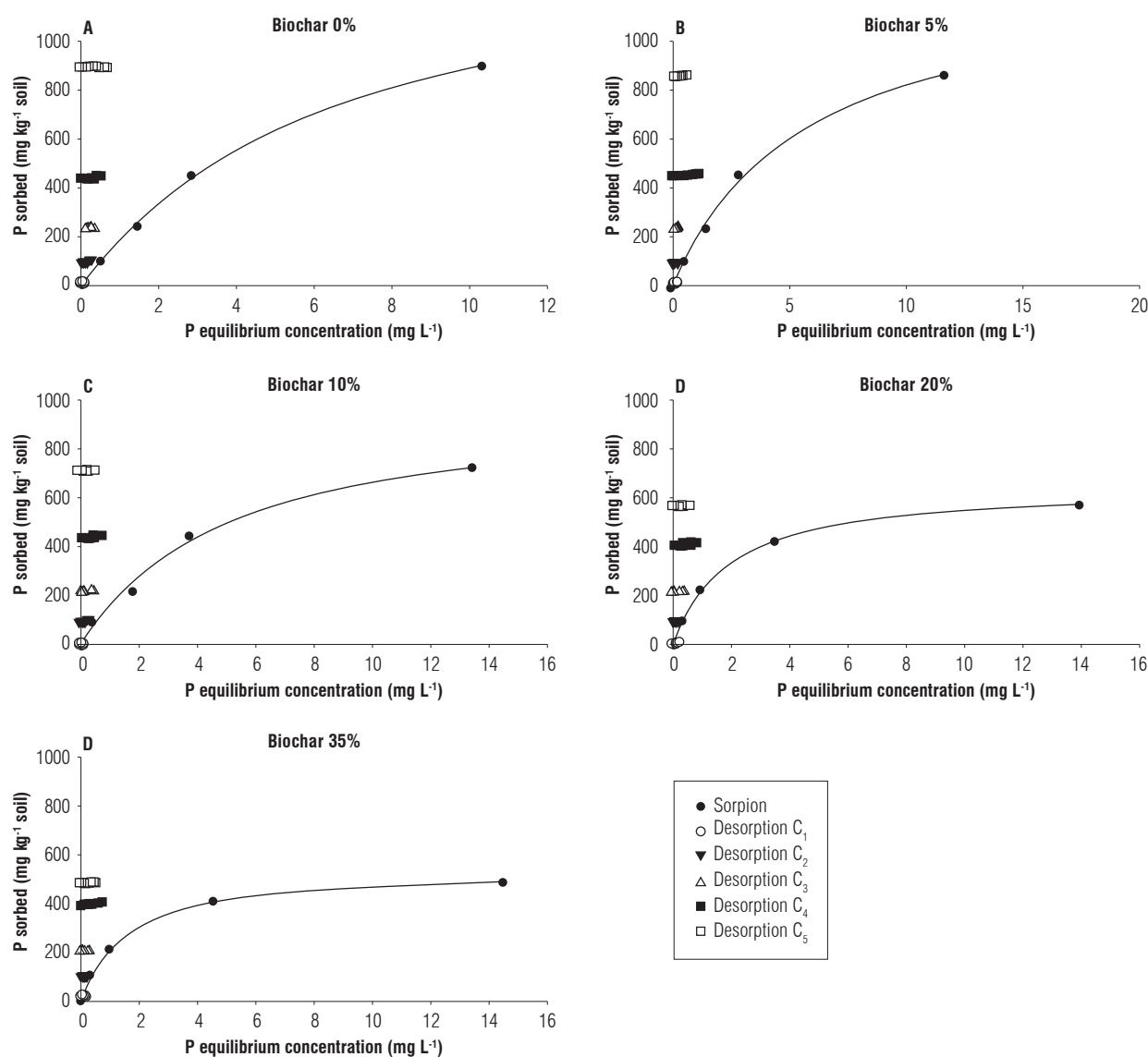


FIGURE 1. P sorption isotherms and phosphorus desorption points for each concentration of soil/biochar treatments.

quantity of free P in the soil solution, prior studies shown the same tendency (De Luca *et al.*, 2009). The accumulated quantity of desorbed edaphic P increases from 46.90 ± 1.92 to 79.71 ± 2.32 mg kg⁻¹ when adding 35% biochar, indicating that plant char favors the bioavailability of P to 85%, even when P has not been added in exogenous form to the soil. In this case, the increase could be due to the liberation of P by the biochar itself, as it contains available P (Tab. 1) at an increased pH value. This behavior has been described by other researchers (Lehmann *et al.*, 2003; Steiner *et al.*, 2007; De Luca *et al.*, 2009). Except at the highest concentration, no statistically significant differences between the concentrations were found by adding low proportions of biochar to soil (5 and 10%). For greater concentrations of added P, the values are in the range of 73.36 ± 2.23 to 113.75 ± 3.40 mg kg⁻¹ from 0 to 35% biochar in the treatment, supposing an increase close to 78%. The results indicate that the presence of biochar favors a slow and gradual availability of P in soil solution. These results are also consistent with sorption isotherms and with what has been found with other soils amended with biochar (De Luca *et al.*, 2009; Mukherjee and Zimmerman, 2013).

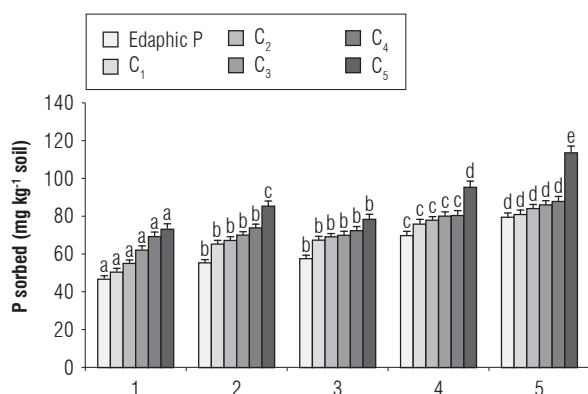


FIGURE 2. Desorbed phosphorus in different concentrations and treatments. 1: 0% biochar; 2: 5% biochar; 3: 10% biochar; 4: 20% biochar, and 5: 35% biochar.

Effect of contact time

Normally, it is recommended to fertilize with P when the nutrient concentrations in solution are below 15 mg kg⁻¹, and production output increases considerably when phosphorated fertilizers are added to soils containing 10 mg kg⁻¹. In the incubation test (Fig. 3) for soil that was not amended with biochar, the results demonstrate that only 8.14 ± 0.51 mg kg⁻¹ of the P is in useable form by plants, indicating that 18.6% of the P added as a fertilizer has reacted with the free aluminum and iron in the soil (Tab. 1), as is typical in this type of soil (Quesada *et al.*, 2011). The liberation of P during the test period is low, with a slight increase

over 30 d (from 8.14 ± 0.51 at the beginning of incubation until 8.92 ± 0.57 mg kg⁻¹). To the extent that the percentage of added biochar increases, the concentration of free P is greater at both the outset and at the end of the contact period. The greatest effects on availability are for the 20 and 35% biochar treatments, in which the P concentrations in solution after incubation increased from 10.90 ± 0.66 to 13.70 ± 0.80 mg kg⁻¹ (25%) and from 12.60 ± 0.79 to 17.4 ± 0.95 mg kg⁻¹ (38%), respectively. The treatments free greater concentrations of P slowly and progressively, maintaining sufficient P in solution for plants to use. This process could take place under natural conditions and lead to better crop performance in fields where biochar is applied along with fertilizers (Steiner *et al.*, 2007). Still, great care should be taken in extrapolating lab results to the field because, under natural conditions, a greater concentration of P in soil solution can also lead to greater losses through leaching, depending on the precipitation that takes place.

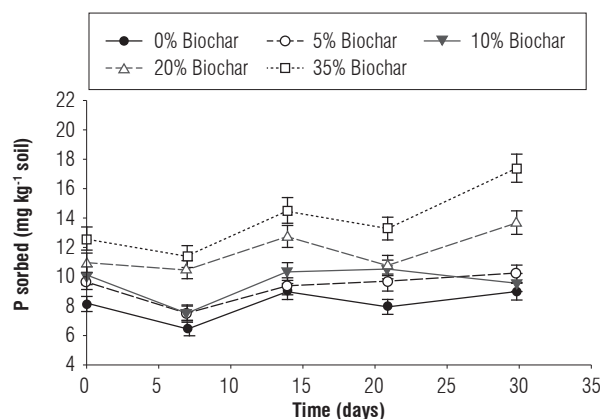


FIGURE 3. Concentrations of desorbed phosphorus during incubation for different soil/biochar treatments.

Conclusions

This study was able to confirm that the application of biochar from *Eucalyptus globulus* obtained at high temperatures, high heating velocity, and long contact periods improves the availability of P in acidic soils. The interactions between P and biochar are weaker than with the soil itself and the sorption capacity is nearly one hundred times less when biochar at 35% is added. This phenomenon could be explained by the increase in negative charges in soil with biochar, which repels phosphated species and liberates them into the soil solution.

Using desorption tests, it was demonstrated that the presence of biochar increases the liberation of phosphorus compared to natural soil, in percentages between 78 and

84% after eight consecutive desorptions. Thus, we would expect that under field conditions, an acidic soil with biochar amendment would more easily liberate this nutrient when post-fertilization precipitation takes place.

In light of the incubation results, the presence of biochar favors the slow liberation of phosphorated fertilizers into the soil solution, thus maintaining the necessary quantity over time for correct plant nutrition.

The results indicate that biochar, especially at 20 and 35%, leads to changes in soil properties that might be of benefit for agricultural soils, accordingly we conclude that *Eucalyptus globulus* biochar is promising to potentially improve soil P availability in acidic soils. Still, tests under field conditions are recommended, where other natural phenomena such as leaching might affect the final concentration of P in soil solution.

Literature cited

- Chen, B.L., D.D. Zhou, and L.Z. Zhu. 2008. Transitional adsorption and partition of nonpolar and polar aromatic contaminants by biochars of pine needles with different pyrolytic temperatures. *Environ. Sci. Technol.* 42, 5137-5143. Doi: 10.1021/es8002684
- Chun, Y., G.Y. Sheng, C.T. Chiou, and B.S. Xing. 2004. Compositions and sorptive properties of crop residue-derived chars. *Environ. Sci. Technol.* 38, 4649-4655. Doi: 10.1021/es035034w
- Daza-Torres, M.C., J.G. Álvarez-Herrera, and J.H. Camacho-Tamayo. 2008. Aplicación de materiales orgánicos e inorgánicos en la adsorción de fósforo en un Oxisol. *Rev. Bras. Eng. Agríc. Ambient.* 12, 451-457. Doi: 10.1590/S1415-43662008000500002
- De Luca, T.H., M.D. Mackenzie, and M.J. Gundale. 2009. Biochar effects on soil nutrient transformations. pp. 251-270. In: Lehmann, J. and S. Joseph (eds.) *Biochar for environmental management: Science and technology*. Earthscan Publisher, London, UK.
- Denevan, W.M. 1996. A bluff model of riverine settlement in pre-historic Amazonia. *Ann. Assoc. Am. Geogr.* 86, 654-681. Doi: 10.1111/j.1467-8306.1996.tb01771.x
- Gérard, F. 2016. Clay minerals, iron/aluminum oxides, and their contribution to phosphate sorption in soils - a myth revisited. *Geoderma*. 262, 213-226. Doi: 10.1016/j.geoderma.2015.08.036
- Guedes, R.S., L.C.A. Melo, L. Vergütz, A. Rodríguez-Vila, E.F. Covello, and A.R. Fernandes. 2016. Adsorption and desorption kinetics and phosphorus hysteresis in highly weathered soil by stirred flow chamber experiments. *Soil Tillage Res.* 162, 46-54. Doi: 10.1016/j.still.2016.04.018
- Gul, S., J. K. Whalen, B.W. Thomas, V. Sachdeva, and H. Deng. 2015. Physico-chemical properties and microbial responses in biochar-amended soils: mechanisms and future directions. *Agric. Ecosyst. Environ.* 206, 46-59. Doi.org/10.1016/j.agee.2015.03.015
- Icontec. 1998. NTC 4467. Métodos de ensayo productos químicos industriales. Carbón activado. Icontec, Bogotá. Instituto Colombiano de Normas Técnicas y Certificación, Bogotá, Colombia.
- Jiménez L.F., M.C. Baquero, and J. J. Díaz. 2006. Carbonizados de origen vegetal (COV) para la generación de antroposoles. Obtención y caracterización fisicoquímica. *R. Col. Quim.* 35, 177-190.
- Lehmann, J. 2007. Bio-energy in the black. *Front. Ecol. Environ.* 5, 381-387. Doi: 10.1890/1540-9295(2007)5[381: BITB]2.0.CO;2
- Lehmann, J., J.P. Silva, C. Steiner, T. Nehls, W. Zech, and B. Glaser. 2003. Nutrient availability and leaching in an archaeological Anthrosol and a Ferralsol of the Central Amazon basin: fertilizer, manure and charcoal amendments. *Plant Soil* 249, 343-357. Doi: 10.1023/A:1022833116184
- Malagón, C.D. 2003. Ensayo sobre tipología de suelos colombianos-énfasis en génesis y aspectos ambientales. *Rev. Acad. Colomb. Cienc.* 27, 319-341.
- Mukherjee, A. and A.R. Zimmerman. 2013. Organic carbon and nutrient release from a range of laboratory-produced biochars and biochar-soil mixtures. *Geoderma* 193/194, 122-130. Doi: 10.1016/j.geoderma.2012.10.002
- Mukherjee, A., A.R. Zimmerman, and W. Harris. 2011. Surface chemistry variations among a series of laboratory-produced biochars. *Geoderma* 163, 247-255. Doi: 10.1016/j.geoderma.2011.04.021
- Murphy, J. and J.P. Riley. 1962. A modified single solution method for the determination of phosphate in natural waters. *Anal. Chim. Acta.* 27, 31-36. Doi: 10.1016/S0003-2670(00)88444-5
- Murphy, P.N.C. and R.J. Stevens. 2010. Lime and gypsum as source measures to decrease phosphorus loss from soils to water. *Water Air Soil Pollut.* 212, 101-111. Doi: 10.1007/s11270-010-0325-0
- Navarro, G. and S. Navarro. 2013. Química agrícola química del suelo y de nutrientes esenciales para las plantas. Mundi-Prensa, Madrid, Spain.
- Nelson, N.O., S.C. Agudelo, W.Q. Yuan, and J. Gan. 2011. Nitrogen and phosphorus availability in biochar-amended soils. *Soil Sci.* 176, 218-226. Doi.org/10.1097/SS.0b013e3182171eac
- Novak, J.M., I. Lima, B. Xing, J.W. Gaskin, C. Steiner, K. Das, M. Ahmedna, D. Rehrh, D.W. Watts, and W.J. Busscher. 2009. Characterization of designer biochar produced at different temperatures and their effects on a loamy sand. *Ann. Environ. Sci.* 3, 195-206.
- Quesada, C.A., J. Lloyd, L.O. Anderson, N.M. Fyllas, M. Schwarz, and C.I. Czimczik. 2011. Soils of Amazonia with particular reference to the RAINFOR sites. *Biogeosci.* 8, 11415-11440. Doi: 10.5194/bg-8-1415-2011
- Ranno, S.K., L.S. Silva, L.C. Gatiboni, and A.C. Rhoden. 2007. Capacidade de adsorção de fósforo em solos de várzea do estado do Rio Grande do Sul. *R. Bras. Ci. Solo.* 31, 21-28. Doi: 10.1590/S0100-06832007000100003
- Reddy, K.R., G.A. O'Conner, and P.M. Gale. 1998. Phosphorus sorption capacities of wetland soils and stream sediments impacted by dairy effluent. *J. Environ. Qual.* 27: 438-447. Doi: 10.2134/jeq1998.00472425002700020027x
- Ren, J., N. Li, L. Li, J.K. An, L. Zhao, and N.Q. Ren. 2015. Granulation and ferric oxides loading enable biochar derived from cotton

- stalk to remove phosphate from water. *Bioresour. Technol.* 178, 119-125. Doi: 10.1016/j.biortech.2014.09.071
- Ritcher, A.M. and I.M. Rao. 2005. Role of phosphorus in photosynthetic carbon metabolism. pp. 122-125. En: Pessarakli, M. (ed.) *Handbook of photosynthesis*. CRC Press, Boca Raton, FL, USA. Doi: 10.1201/9781420027877.ch7
- Sánchez-Buitrago. 2013. Estudio de la diversidad genética en *Eucalyptus globulus* (Labill.) empleando marcadores moleculares tipo microsatélite (SSR). MSc. Thesis. Universidad Nacional de Colombia, Bogota, Colombia.
- Siddiqui A.R., S. Nazeer, M.A. Piracha, M.M. Saleem, I. Siddiqi, S.M. Shahzad, and G. Sarwar. 2016. The production of biochar and its possible effects on soil properties and phosphate solubilizing bacteria *J. Appl. Agric. Biotechnol.* 1, 27-40.
- Soinne, H., J. Hovi, P. Tammeorg, and E. Turtola. 2014. Effect of biochar on phosphorus sorption and clay soil aggregate stability. *Geoderma* 219/220, 162-167. Doi: 10.1016/j.geoderma.2013.12.022
- Steiner, C., W.G. Teixeira, J. Lehmann, T. Nehls, J.L.V. Macêdo, W.E.H. Blum, and W. Zech. 2007. Long term effects of manure, charcoal and mineral fertilization on crop production and fertility on a highly weathered Central Amazonian upland soil. *Plant Soil* 291, 275-290. Doi: 10.1007/s11104-007-9193-9
- Xu, G., J. Sun, H. Shao, and S.X. Chang. 2014. Biochar had effects on phosphorus sorption and desorption in three soils with differing acidity. *Ecol. Eng.* 62, 54-60. Doi: 10.1016/j.ecoleng.2013.10.027
- Yao, Y., B. Gao, M. Zhang, and A.R. Zimmerman. 2012. Effect of biochar amendment on sorption and leaching of nitrate, ammonium, and phosphate in a sandy soil. *Chemosphere* 89, 1467-1471. Doi: 10.1016/j.chemosphere.2012.06.002
- Zhang, B., F. Fang, J. Guo, Y. Chen, Z. Li, and S.S. Guo. 2012. Phosphorus fractions and phosphate sorption-release characteristics relevant to the soil composition of water-level-fluctuating zone of three Gorges Reservoir. *Ecol. Eng.* 40, 153-159, 2012. Doi: 10.1016/j.ecoleng.2011.12.024
- Zhao, L., X. Cao, W. Zheng, J.W. Scott, B.K. Sharma, and X. Chen. 2016. Copyrolysis of biomass with phosphate fertilizers to improve Biochar carbon retention, slow nutrient release, and stabilize heavy metals in soil. *ACS Sustainable Chem. Eng.* 4, 1630-1636. Doi: 10.1021/acssuschemeng.5b01570