



Biota Neotropica
ISSN: 1676-0611
cjoly@unicamp.br
Instituto Virtual da Biodiversidade
Brasil

Fernandes de Medeiros Dantas, Natália Carla; Vieira Feitosa, Caroline; de Araújo, Maria Elisabeth
Composition and assemblage structure of demersal fish from São Cristóvão beach, Areia Branca, RN
Biota Neotropica, vol. 12, núm. 3, septiembre, 2012, pp. 108-117
Instituto Virtual da Biodiversidade
Campinas, Brasil

Available in: <http://www.redalyc.org/articulo.oa?id=199124391012>

- How to cite
- Complete issue
- More information about this article
- Journal's homepage in redalyc.org

redalyc.org

Scientific Information System
Network of Scientific Journals from Latin America, the Caribbean, Spain and Portugal
Non-profit academic project, developed under the open access initiative

Composition and assemblage structure of demersal fish from São Cristóvão beach, Areia Branca, RN

Natália Carla Fernandes de Medeiros Dantas^{1,4}, Caroline Vieira Feitosa^{1,3} & Maria Elisabeth de Araújo^{2,3}

¹Laboratório de Biologia e Dinâmica Populacional de Peixes Marinhos, Departamento de Ciências Animais, Universidade Federal Rural do Semiárido – UFRSA, Av. Francisco Mota, 572, Costa e Silva, CEP 59625-900, Mossoró, RN, Brasil

²Laboratório de Nécton e Aquicultura, Departamento de Oceanografia, Universidade Federal de Pernambuco – UFPE, Av. Prof. Moraes Rego, 1235, Cidade Universitária, CEP 50670-901, Recife, PE, Brasil

³Grupo de Ictiologia Marinha Tropical – IMAT, Departamento de Oceanografia, Universidade Federal de Pernambuco – UFPE, Av. Prof. Moraes Rego, 1235, Cidade Universitária, CEP 50670-901, Recife, PE, Brasil

⁴Corresponding author: Natália Carla Fernandes de Medeiros Dantas, e-mail: nataliacarladantas@hotmail.com

DANTAS, N.C.F.M., FEITOSA, C.V. & ARAÚJO, M.E. **Composition and assemblage structure of demersal fish from São Cristóvão beach, Areia Branca, RN.** Biota Neotrop. 12(3): <http://www.biotaneotropica.org.br/v12n3/en/abstract?article+bn02512032012>

Abstract: Fish assemblages are an important element of sandy beaches, as they are fundamental for these ecosystems' balance of energy. Descriptions of the structure of fish assemblages in the sandy beaches of northeastern Brazil are scarce; this is especially true for the state of Rio Grande do Norte, which northern coast is poorly studied. This study aimed to identify the fish fauna of São Cristóvão Beach and to determine their assemblage structure. Three trawlings, considered as replicates, were undertaken monthly, in the same day, during 10 minutes each time, parallel to the coastal line, and in the direction of current, from February 2010 to January 2011. To describe the general pattern of the fish assemblage, the abundance, frequency and trophic categories of each species were estimated. On São Cristóvão Beach, 8894 individuals were captured, belonging to 58 species, 48 genera and 28 families. The most abundant and frequent species were *Pomadasyss corvinaeformis* (Steindachner, 1868), *Cathorops spixii* (Agassiz, 1829), *Stellifer rastrifer* (Jordan, 1889), *Pellona harroweri* (Fowler, 1917), *Stellifer stellifer* (Bloch, 1790), *Chirocentron bleekermanus* (Poey, 1867), *Larimus breviceps* Cuvier, 1830, *Menticirrhus americanus* (Linnaeus, 1758) and *Conodon nobilis* (Linnaeus, 1758). The most abundant trophic category was first order carnivores. The ichthyofauna of São Cristóvão Beach is diversified and the most representative families match those observed in sandy beach ecosystems from other Brazilian regions. The results presented here reflect the basic knowledge necessary to conduct further research in the region.

Keywords: sandy beaches, bottom otter trawl, ichthyofauna.

DANTAS, N.C.F.M., FEITOSA, C.V. & ARAÚJO, M.E. **Composição e estrutura da assembléia de peixes demersais da praia de São Cristóvão, Areia Branca, RN.** Biota Neotrop. 12(3): <http://www.biotaneotropica.org.br/v12n3/pt/abstract?article+bn02512032012>

Resumo: As assembléias ictias são um elemento importante das praias arenosas, pois são fundamentais no balanço energético desses ecossistemas. Descrições da estrutura da assembléia de peixes de praias arenosas do nordeste brasileiro são escassas, em especial no estado do Rio Grande do Norte, cujo litoral norte é pobremente estudado. A presente pesquisa teve como objetivo inventariar a ictiofauna da praia de São Cristóvão, bem como conhecer a estrutura desta assembléia. Foram realizados três arrastos mensais com portas, com 10 minutos de duração cada (considerados como réplicas), paralelos à linha da costa, na direção da corrente, no período de fevereiro de 2010 a janeiro de 2011. Para descrever o padrão geral da comunidade de peixes, foram calculadas as abundâncias, frequências e os hábitos alimentares das espécies. Na praia de São Cristóvão foram capturados 8.894 indivíduos, pertencentes a 58 espécies, 48 gêneros e 28 famílias. As espécies mais abundantes e frequentes foram *Pomadasyss corvinaeformis* (Steindachner, 1868), *Cathorops spixii* (Agassiz, 1829), *Stellifer rastrifer* (Jordan, 1889), *Pellona harroweri* (Fowler, 1917), *Stellifer stellifer* (Bloch, 1790), *Chirocentron bleekermanus* (Poey, 1867), *Larimus breviceps* Cuvier, 1830, *Menticirrhus americanus* (Linnaeus, 1758) e *Conodon nobilis* (Linnaeus, 1758). Quanto às proporções das categorias tróficas das espécies, a predominante é carnívora de primeira ordem. A ictiofauna da praia de São Cristóvão pode ser considerada diversificada e as famílias mais representativas coincidem com aquelas observadas nos ecossistemas praias de outras regiões brasileiras. Os resultados aqui apresentados refletem o conhecimento básico necessário para a realização de pesquisas futuras na região.

Palavras-chave: praias arenosas, arrasto com portas, ictiofauna.

Introduction

Fish assemblages are an important element of sandy beach ecosystems, and carry out one of the most important roles in energy balance (Lowe-McConnell 1999). The common capture of juvenile individuals may affect the ecosystem's entire trophic structure, compromising the efficiency of energy transfer, since they act as primary and secondary consumers within the trophic chain (Veloso & Neves 2009). Besides, this catch interferes in prey availability (Alverson et al. 1994) and hinders fish stocks' regeneration, once captures mainly juvenile individuals (Kaiser et al. 2001). The great presence of juvenile fish in sandy beach environments draws attention to the role of this ecosystem in the life cycle and maintenance of several fish species' population stocks (Vasconcellos et al. 2007, Santana & Severi 2009) – both resident and migrant. It also reinforces the concept of connectivity between sandy beaches, adjacent ecosystems and regions that are more distant from the continental shelf to more protected coastal areas (Félix et al. 2006).

The beach environments are used both by resident species (as nurseries, as well as for feeding, spawning, shelter and protection against predators due to the high turbidity levels and low depths) (Lasiak 1986, Giannini & Paiva Filho 1995) and by visiting species, which include sandy beaches in their migration routes (Vasconcellos et al. 2007, Veloso & Neves 2009). Consequently, great seasonal variability in the fish assemblage can be observed in these areas throughout entire year (Brown & McLachlan 1990, Veloso & Neves 2009).

Considering the size of the Brazilian coast, there are relatively few studies that focus on the fish fauna of beach environments – most research available focuses on describing assemblage structure and its spatial and temporal variations. For the southern and southeastern regions of the country, we can highlight the work of Giannini & Paiva Filho (1995), Araújo et al. (1998), Godefroid et al. (2003) and Araújo et al. (2008), while the work of Teixeira & Almeida (1998), Oliveira-Silva et al. (2008) and Santana & Severi (2009) can be highlighted for the northeastern region.

Approximately three quarters of the world's coasts are made up of sandy beaches (Bascom 1980). Most of the artisanal fishing carried out by local communities in the country occurs within the coastal line (Instituto... 2007). Among the most common fishing techniques used along the Brazilian coast, bottom otter trawling stands out as one of the most damaging to natural resources for being multispecific and due to its low selectivity (Franco et al. 2009, Vianna & Almeida 2005). This result in a great capture of bycatch, which encompass small-sized species, juvenile individuals and benthic invertebrates (Kumar & Deepthi 2006, Davies et al. 2009). Besides, great damage is caused to the substrate (Kaiser et al. 2001). The long term use of this type of fishing technique may affect the local ichthyofauna assemblage (Kaiser et al. 2001, Vianna & Almeida 2005).

The rapid expansion of human populations has been causing severe impacts throughout the world, especially due to the degradation of ecosystems and the consumption of natural resources (Defeo et al. 2009). Most of these impacts occur along the coastal line, which is composed mainly of sandy beaches (McLachlan & Brown 2006). Thus, there is a need to know the dynamics of sandy beach ecosystems and to emphasize their importance for the fish species that live in these areas and for the development of the species that use this kind of environment in different phases of their life cycles; such information is extremely relevant to understand anthropic impacts on such beach environments, as well as to subsidize possible management decisions in these regions. This study aimed to survey the ichthyofauna to compare the seasonal variations found within the

assemblage structure of the fish of São Cristóvão Beach, state of Rio Grande do Norte, Brazil.

Materials and Methods

1. Study area

São Cristóvão Beach, which is part of the Areia Branca municipality (4° 55' 29.83" S and 36° 57' 2.91" W), is located on the northern coast of the state of Rio Grande do Norte, 330 km from the state capital, Natal (Figure 1). This region's climate is semi-arid and hot (700 mm precipitation), with a rainy season (February through May) with rainfall peaks in March and April, and a dry season (June-January) (Instituto... 2008). The region's tides are semi-diurnal; average sealevel is 133.1 cm, the amplitude of the neap tide is of 127.79 cm and the amplitude of the spring tide is of 284.55 cm (Instituto... 2008).

2. Sampling

Sampling was carried out from February 2010 through January 2011 at São Cristóvão Beach. Three trawlings, considered as replicates, were undertaken monthly, in the same day, during 10 minutes each time, parallel to the coastal line, totalling 36 trawls, a 15 m long and 8.6 m wide otter trawl net (4 cm mesh) was used, pulled by a shrimp boat with a 46 Hp, six cylinder motor, at a speed of 2.5 knots. The captured fish were stored in a Styrofoam box, identified and photographed at the Marine Fish Biology and Population Dynamics Laboratory. Specialized literature was used to identify the species (Figueiredo 1977, Figueiredo & Menezes 1978, 1980, 2000, Menezes & Figueiredo 1980, 1985, Carvalho-Filho 1999, Marceniuk 2005). The samples are deposited at the Marine Fish Biology and Population Dynamics Laboratory Collection under the numbers 1-50.

3. Characterizing the assemblage structure

Species were analyzed in relation to abundance and frequency and classified based on the criteria adopted by Paiva et al. (2008) and Garcia & Vieira (2001). Species were considered abundant (A) and not very abundant (NA) when the capture percentage (CP%) was higher or lower than 100/S, respectively, where S is the number of species. Similarly, in order to classify species according to their frequency of occurrence (FO%), the following intervals were designated: infrequent (IF), for values lower than 50%; frequent (F), for values within the interval $50\% \leq FO\% < 85\%$; and very frequent (VF), for values equal to or greater than 85%. After this analysis, species were classified according to their CP% and FO% (Table 1).

Species were classified according to the trophic levels determined by Bouchon-Navarro et al. (1992), which place fish into the following categories: planktivores (P) – food is composed mainly of plankton; omnivores (O) – species that feed on invertebrates and algae; herbivores (H) – from algae to marine phanerogams; first order carnivores (IC) – small benthic invertebrates; second order carnivores (IIC) – invertebrates and fish; third order carnivores (IIIC) – fish makes up 80% of the food ingested. The species that were not evaluated by Bouchon-Navarro et al. (1992) were classified based on their feeding habit, as available in the following website: www.fishbase.org. (Fishbase 2011).

In order to characterize the assemblage, two diversity measurements were used: Margalef's richness index (R1), according to the formula $R1 = (S - 1)/\ln N$, where "S" is the total number of species and "N" is the total number of individuals in the sample (Magurran 1988); and Shannon's diversity index (H'), as expressed in the formula $H' = - \sum (p_i) (\log_2 p_i)$, where "p_i" is equal to the

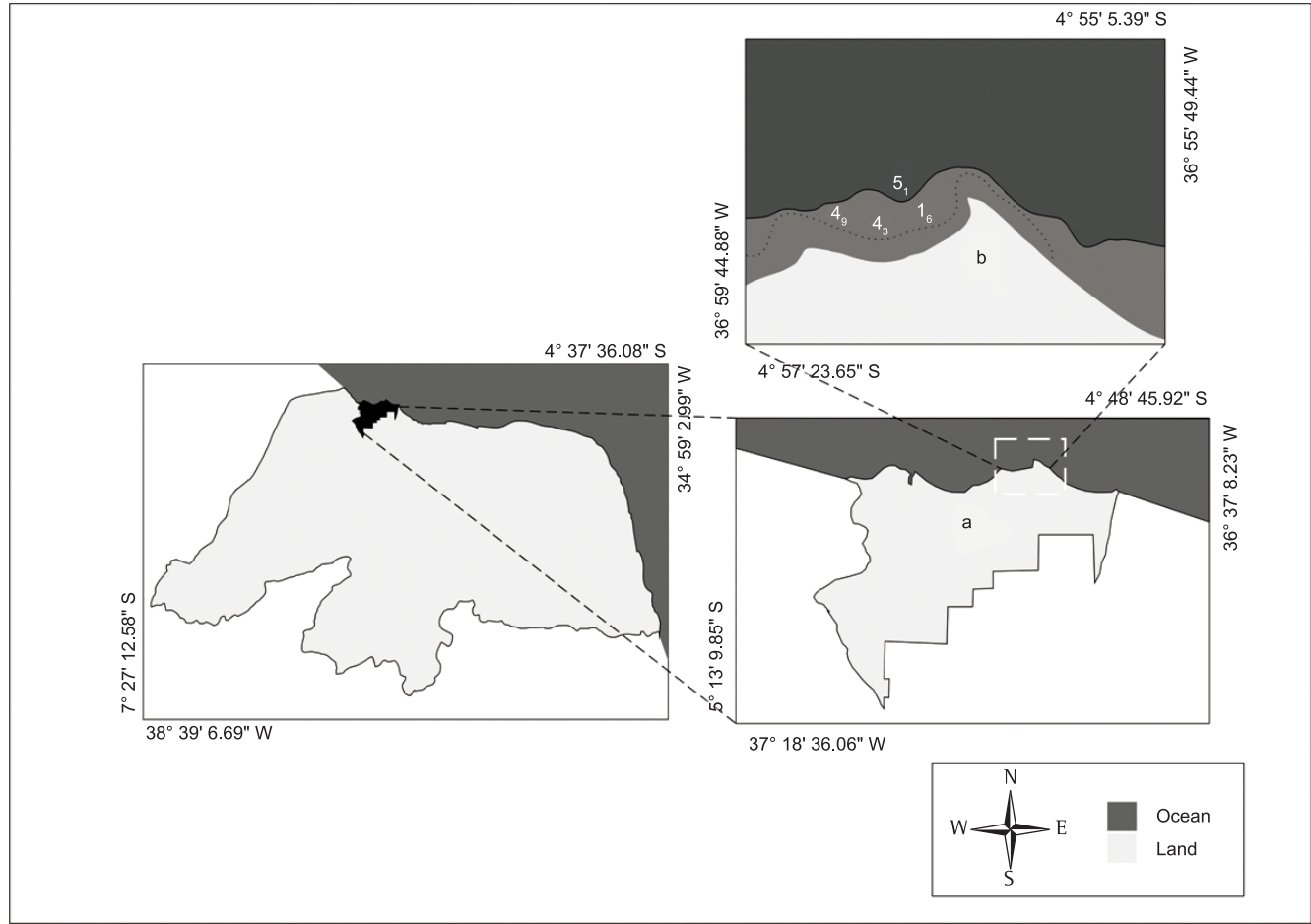


Figure 1. Location map of the São Cristóvão beach (b), Areia Branca (a) (RN).
Figura 1. Mapa de localização da praia de São Cristóvão (b), Areia Branca (a) (RN).

Table 1. Classification of fish species captured at São Cristóvão Beach (Rio Grande do Norte, Brazil) according to abundance and frequency of occurrence, based on the criteria proposed by Paiva et al. (2008) and Garcia & Vieira (2001).

Tabela 1. Classificação das espécies de peixes capturadas na praia de São Cristóvão (Rio Grande do Norte, Brasil) de acordo com a abundância e frequência de ocorrência, baseado no critério proposto por Paiva et al. (2008) e Garcia & Vieira (2001).

NA-IF	CP% < 100/S and FO% < 50%
NA-F	CP% < 100/S and 50% ≤ FO% < 85%
NA-VF	CP% < 100/S and FO% ≥ 85%
A-IF	CP% > 100/S and FO% < 50%
A-F	CP% > 100/S and 50% ≤ FO% < 85%
A-VF	CP% > 100/S and FO% ≥ 85%

quotient of the number of individuals of species “i” divided by the total number of individuals (Magurran 1988); Primer 5.0 software was used (Primer-E 2000).

4. Data analysis

Trawlings performed per month were grouped for the purpose of analysis and treated as one (month). The variable’s mean values were used. As the data were not well modeled by a normal distribution

(Kolmogorov-Smirnov test) and the variances were homoscedastic (Bartlett test), nonparametric tests were used.

Kruskall-Wallis’ nonparametric test was applied to check for significant differences between the ecological indexes throughout the months studied. To compare the richness index between dry (June until January) and rainy (February until May) season, Mann Whitney’s nonparametric test was applied. BioEstat 5.0 software was used for this purpose (Ayres et al. 2007). To test the differences in Shannon diversity index between seasons, the t- test of Hutcheson (Diversity t-test) procedures was applied and the software PAST was used for this (Hammer et al. 2001). A Bray-Curtis similarity matrix was calculated using log-transformed species abundance data (X + 1). In order to express the association between species abundance and the dry and rainy seasons (factors), non-metric multidimensional scaling analysis (NMDS) was used. Analyses of similarity (ANOSIM) were used to test the significance of groups formed with the above-mentioned data. Additionally, an analysis of similarity percentages (SIMPER) was conducted to examine the main species contributing for differences in fish assemblage structure between seasons. Primer 5.0 was the software used in both cases (Primer-E 2000).

Spearman’s correlation was used to verify for possible correlations between the richness and diversity indexes and monthly rainfall (BioEstat 5.0 software) (Ayres et al. 2007). Rainfall data for the Areia Branca municipality (2010-2011) was obtained from the

company Salina Morro Branco, F. Souto – Indústria, Comércio e Navegação S/A.

Results

Fifty-eight species of 48 genera and 28 families were captured – a total of 8,894 individuals sampled. The most representative families regarding the number of species and individuals were Sciaenidae (nine species and 3195 individuals), Ariidae (five species and 1493 individuals), Carangidae (five species and 186 individuals), Engraulidae (four species and 271 individuals), Haemulidae (four species and 1794 individuals) and Pristigasteridae (three species and 1552 individuals). The data collected show sample stability from the 5th survey on, when almost all of the species identified (50) had already been captured (Figure 2).

Of the 58 species sampled, 35 were classified as not very abundant and infrequent (NA-IF); 11 as not very abundant and frequent (NA-F); three as abundant and frequent (A-F); and six as abundant and very frequent (A-VF). No species fit into the category “abundant and infrequent” (A-IF) (Table 2). The nine species that were dominant in terms of quantity (A-VF and A-F) in the samples from São Cristóvão Beach contributed with 87.2% of the total fish captured (Figure 3).

The greatest abundance values for individuals were recorded during the months of February (1,497) and May (1,262), while the lowest values occurred in October (167) and November (250). The multidimensional scaling analysis showed that two distinct groups were formed, which suggests a separation between the two seasons (rainy and dry) (Figure 4). The analysis of similarity (ANOSIM) used to test the significance of these groups showed a significant distinction between them ($R = 0.392$; $p = 0.001$). However, the last months (January and May) of each season overlapped. Abundance change of species between seasons was confirmed considering the species contributing for the dissimilarity between samples (Table 3).

The average richness ($R1$) and diversity values (H') were of 2.79 ± 0.13 (S.E) and 1.73 ± 0.12 (S.E), respectively. Figure 5 shows the variation of the ecological indexes throughout the year,

in addition to the mean precipitation data for the period studied. The month with the greatest richness was April (3.43), while November had the lowest (2.01) – although the Kruskal-Wallis test did not show significant differences throughout the year for the indexes that were analyzed ($H = 13.2557$ and $p = 0.2769$). For the Shannon-Wiener index, variations in diversity could be observed throughout the months, and the highest values were recorded during the rainy season (March = 2.210 and April = 2.357). Significant differences were recorded between April and June and April and October ($H = 23.979$ and $p = 0.0128$, Dunn test pos-hoc, $p < 0.005$). June and October were the months with the lowest diversity. Comparing the richness ($z(u) = 0.5095$ and $p = 0.6104$) and diversity ($t = 0.0447$ and $p = 0.9643$) indexes between dry and rainy seasons, significant differences were not detected. According to Spearman's correlation test, there was no correlation between the monthly rainfall and richness ($p = 0.38$) and diversity indexes ($p = 0.46$).

The most abundant trophic categories were first order carnivore (IC) (435 ± 84.08) and second order carnivore (IIC) (228 ± 38.08). The other categories third order carnivore (26 ± 16.36), herbivore (0.08 ± 0.04) omnivore (22.08 ± 5.75) and planktivore (0.16 ± 0.08) were unrepresentative.

Discussion

The data indicates that the size of the sample was adequate to survey the species that occurred at São Cristóvão Beach, as 86% of the total species known for the region was sampled during the period studied. Ninety-six species have been recorded for the region (J. Garcia Júnior 2006). The great disparity of species surveyed in this study when compared to that of J. Garcia Júnior (2006) can be explained by the several types of fishing apparatus used (gill nets, purse seine nets, hand lines, dip nets, cast nets and trammel net) in the different environments sampled (estuary and sandy beach) by the author mentioned above.

The results presented here are similar to those of Santana & Severi (2009), where species *Polydactylus virginicus* (Linnaeus, 1758),

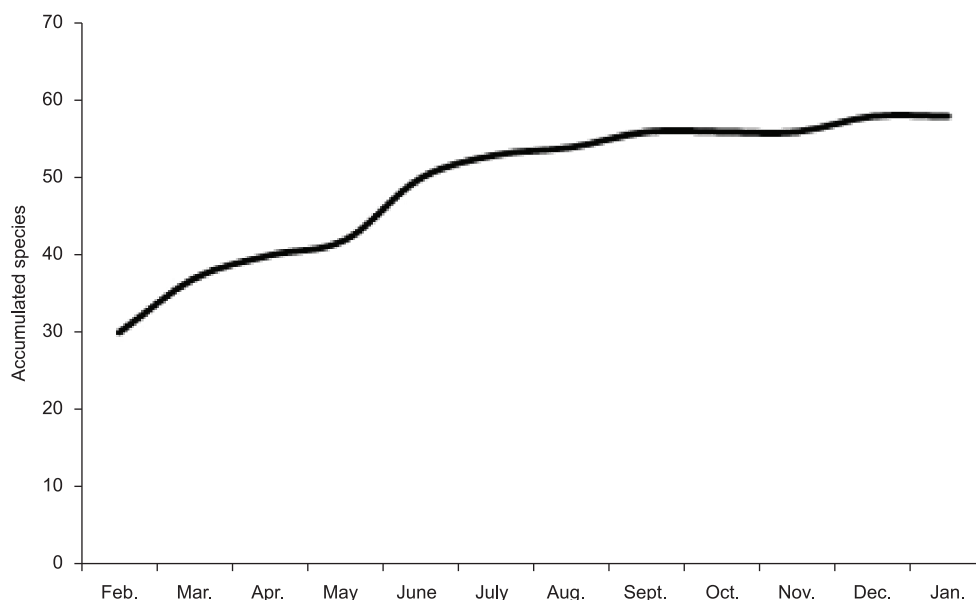


Figure 2. Number of accumulated species related to the number of trawls performed monthly in São Cristóvão in the years 2010 to 2011.

Figura 2. Número de espécies acumuladas em função do número de arrastos mensais realizados em São Cristóvão nos anos de 2010 a 2011.

Table 2. List of species and families recorded at São Cristóvão Beach (Rio Grande do Norte, Brazil) with their respective trophic categories, capture percentage (CP%), frequency of occurrence (FO%) and the classification that assort the capture percentage and the frequency of occurrence (CPF).

Tabela 2. Lista das espécies e famílias registradas na praia de São Cristóvão (Rio Grande do Norte, Brasil) com suas respectivas categorias tróficas, percentual de captura (CP%), frequência de ocorrência (FO%) e classificação que associa o percentual de captura e frequência de ocorrência (CPF).

Family	Species	Trophic Cat.	CP%	FO%	CPF
Dasyatidae	<i>Dasyatis guttata</i> (Bloch & Schneider, 1801)	Carnivore II	0.13	33.33	NA-IF
Gymnuridae	<i>Gymnura micrura</i> (Bloch & Schneider, 1801)	Carnivore II	0.08	33.33	NA-IF
Pristigasteridae	<i>Chirocentrodon bleekermanus</i> (Poey, 1867)	Carnivore III	7.41	66.67	A-F
Pristigasteridae	<i>Pellona harroweri</i> (Fowler, 1917)	Carnivore I	9.88	91.67	A-VF
Clupeidae	<i>Opisthonema oglinum</i> (Lesueur, 1818)	Carnivore II	0.16	41.67	NA-IF
Engraulidae	<i>Anchoa filifera</i> (Fowler 1915)	Carnivore II	0.04	8.33	NA-IF
Engraulidae	<i>Anchoa spinifer</i> (Valenciennes, 1848)	Carnivore II	1.36	91.67	NA-VF
Engraulidae	<i>Anchoa tricolor</i> (Spix & Agassiz, 1829)	Omnivore	0.81	33.33	NA-IF
Engraulidae	<i>Cetengraulis edentulus</i> (Cuvier, 1829)	Omnivore	0.83	58.33	NA-F
Ariidae	<i>Bagre bagre</i> (Linnaeus, 1766)	Carnivore II	0.24	25.00	NA-IF
Ariidae	<i>Bagre Marinus</i> (Mitchill, 1815)	Omnivore	0.62	75.00	NA-F
Ariidae	<i>Cathorops spixii</i> (Agassiz, 1829)	Carnivore II	15.64	91.67	A-VF
Ariidae	<i>Genidens barbatus</i> (Lacépède, 1803)	Omnivore	0.25	8.33	NA-IF
Ariidae	<i>Notarius grandicassis</i> (Valenciennes, 1840)	Omnivore	0.04	8.33	NA-IF
Synodontidae	<i>Synodus intermedius</i> (Spix & Agassiz, 1829)	Piscivore	0.02	8.33	NA-IF
Dactylopteridae	<i>Dactylopterus volitans</i> (Linnaeus, 1758)	Carnivore I	0.11	50.00	NA-F
Serranidae	<i>Rypticus randalli</i> Courtenay, 1967	Carnivore II	0.01	8.33	NA-IF
Batrachoididae	<i>Thalassophryne nattereri</i> Steindachner, 1876	Carnivore II	0.01	8.33	NA-IF
Triglidae	<i>Prionotus punctatus</i> (Bloch, 1793)	Carnivore II	0.16	50.00	NA-F
Carangidae	<i>Chloroscombrus chrysurus</i> (Linnaeus, 1766)	Omnivore	0.19	58.33	NA-F
Carangidae	<i>Selene setapinnis</i> (Mitchill, 1815)	Carnivore II	1.23	91.67	NA-VF
Carangidae	<i>Selene vomer</i> (Linnaeus, 1758)	Carnivore II	0.63	83.33	NA-F
Carangidae	<i>Trachinotus falcatus</i> (Linnaeus, 1758)	Carnivore II	0.01	8.33	NA-IF
Carangidae	<i>Uraspis secunda</i> (Poey, 1860)	Carnivore I	0.03	16.67	NA-IF
Lutjanidae	<i>Lutjanus synagris</i> (Linnaeus, 1758)	Carnivore II	0.13	33.33	NA-IF
Gerreidae	<i>Diapterus rhombeus</i> (Cuvier, 1829)	Carnivore I	0.07	16.67	NA-IF
Gerreidae	<i>Eucinostomus melanopterus</i> (Bleeker, 1863)	Omnivore	0.19	33.33	NA-IF
Haemulidae	<i>Conodon nobilis</i> (Linnaeus, 1758)	Carnivore II	2.00	100.00	A-VF
Haemulidae	<i>Genyatremus luteus</i> (Bloch, 1790)	Carnivore II	0.12	33.33	NA-IF
Haemulidae	<i>Haemulon aurolineatum</i> Cuvier, 1830	Omnivore	0.01	8.33	NA-IF
Haemulidae	<i>Pomadasys corvinaeformis</i> (Steindachner, 1868)	Carnivore I	18.03	91.67	A-VF
Sparidae	<i>Archosargus probatocephalus</i> (Walbaum, 1792)	Carnivore I	0.08	25.00	NA-IF
Sparidae	<i>Archosargus rhomboidalis</i> (Linnaeus, 1758)	Omnivore	0.03	8.33	NA-IF
Sciaenidae	<i>Bairdiella ronchus</i> (Cuvier, 1830)	Carnivore II	0.2	50.00	NA-F
Sciaenidae	<i>Isopisthus parvipinnis</i> (Cuvier, 1830)	Carnivore II	0.99	41.67	NA-IF
Sciaenidae	<i>Larimus breviceps</i> Cuvier, 1830	Carnivore II	6.21	100.00	A-VF
Sciaenidae	<i>Menticirrhus americanus</i> (Linnaeus, 1758)	Carnivore I	3.06	100.00	A-VF
Sciaenidae	<i>Nebris microps</i> Cuvier, 1830	Carnivore I	0.07	25.00	NA-IF
Sciaenidae	<i>Paralichthys brasiliensis</i> (Steindachner, 1875)	Planktivore	0.02	16.67	NA-IF
Sciaenidae	<i>Stellifer brasiliensis</i> (Schultz, 1945)	Carnivore I	0.36	33.33	NA-IF
Sciaenidae	<i>Stellifer rastriifer</i> (Jordan, 1889)	Carnivore I	15.35	66.67	A-F
Sciaenidae	<i>Stellifer stellifer</i> (Bloch, 1790)	Carnivore I	9.67	83.33	A-F
Mullidae	<i>Pseudupeneus maculatus</i> (Bloch, 1793)	Carnivore I	0.01	8.33	NA-IF
Acanthuridae	<i>Acanthurus chirurgus</i> (Bloch, 1787)	Herbivore	0.01	8.33	NA-IF
Aphipiidae	<i>Chaetodipterus faber</i> (Broussonet, 1782)	Carnivore I	0.3	83.33	NA-F
Sphyraenidae	<i>Sphyraena guachancho</i> Cuvier, 1829	Carnivore III	0.02	16.67	NA-IF
Polynemidae	<i>Polydactylus virginicus</i> (Linnaeus, 1758)	Carnivore I	1.18	100.00	NA-VF
Trichiuridae	<i>Trichiurus lepturus</i> Linnaeus, 1758	Carnivore II	0.44	75.00	NA-F
Scombridae	<i>Scomberomorus cavalla</i> (Cuvier, 1829)	Carnivore II	0.01	8.33	NA-IF
Paralichthyidae	<i>Citharichthys spilopterus</i> Günther, 1862	Carnivore II	0.1	25.00	NA-IF
Paralichthyidae	<i>Citharichthys macrops</i> Dresel, 1885	Carnivore II	0.29	25.00	NA-IF
Achiridae	<i>Achirus declivis</i> Chabanaud, 1940	Carnivore II	0.07	16.67	NA-IF
Achiridae	<i>Trinectes paulistanus</i> (Miranda Ribeiro, 1915)	Carnivore II	0.09	33.33	NA-IF
Cynoglossidae	<i>Symphurus plagusia</i> (Bloch & Schneider, 1801)	Carnivore I	0.02	16.67	NA-IF
Cynoglossidae	<i>Symphurus tessellatus</i> (Quoy & Gaimard, 1824)	Carnivore I	0.26	83.33	NA-F
Tetraodontidae	<i>Sphoeroides greeleyi</i> Gilbert, 1900	Carnivore II	0.1	41.67	NA-IF
Tetraodontidae	<i>Sphoeroides testudineus</i> (Linnaeus, 1758)	Carnivore I	0.01	8.33	NA-IF
Diodontidae	<i>Chilomycterus spinosus spinosus</i> (Linnaeus, 1758)	Carnivore II	0.37	75.00	NA-F

Assemblage structure of demersal fish from Rio Grande do Norte

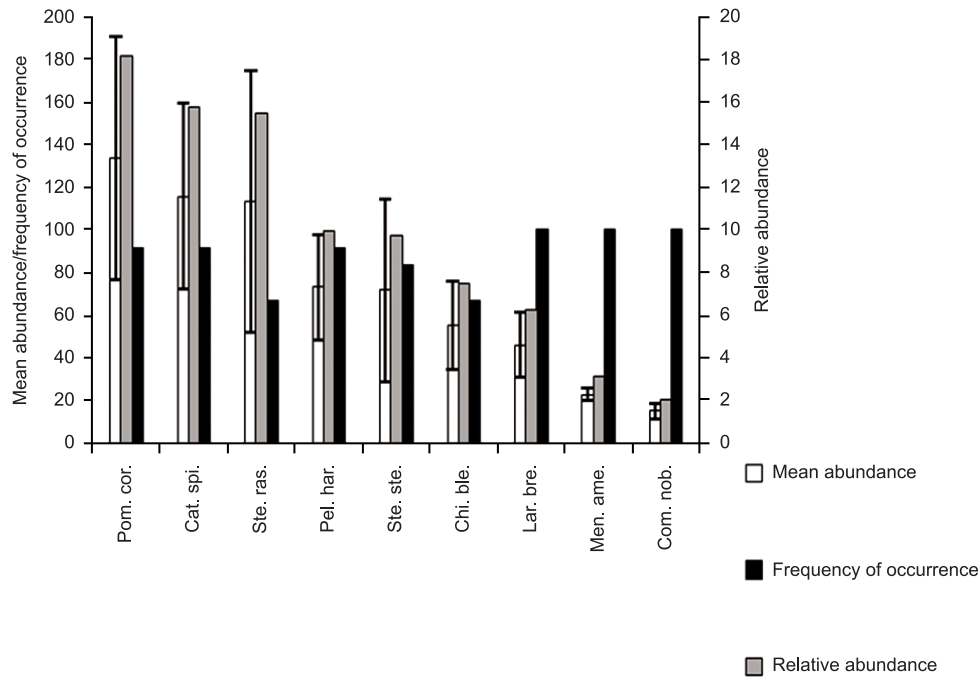


Figure 3. Frequency of occurrence, relative and mean abundance of the most representative fish species from São Cristovão beach, with their respective standard error. Legend: EP = standard error, Pom cor = *Pomadasys corvinaeformis* (Steindachner, 1868), Cat spi = *Cathorops spixii* (Agassiz, 1829), Ste ras = *Stellifer rastriifer* (Jordan, 1889), Pel har = *Pellona harroweri* (Fowler, 1917), Ste ste = *Stellifer stellifer* (Bloch, 1790), Chi ble = *Chirocentron bleekermanus* (Poey, 1867), Lar bre = *Larimus breviceps* Cuvier, 1830, Men ame = *Menticirrhus americanus* (Linnaeus, 1758), Con nob = *Conodon nobilis* (Linnaeus, 1758).

Figura 3. Frequência de ocorrência, abundâncias numérica relativa e média das espécies de peixe mais representativas da praia de São Cristovão, com seus respectivos erro padrão. Legenda: EP = Erro Padrão, Pom cor = *Pomadasys corvinaeformis* (Steindachner, 1868), Cat spi = *Cathorops spixii* (Agassiz, 1829), Ste ras = *Stellifer rastriifer* (Jordan, 1889), Pel har = *Pellona harroweri* (Fowler, 1917), Ste ste = *Stellifer stellifer* (Bloch, 1790), Chi ble = *Chirocentron bleekermanus* (Poey, 1867), Lar bre = *Larimus breviceps* Cuvier, 1830, Men ame = *Menticirrhus americanus* (Linnaeus, 1758), Con nob = *Conodon nobilis* (Linnaeus, 1758).

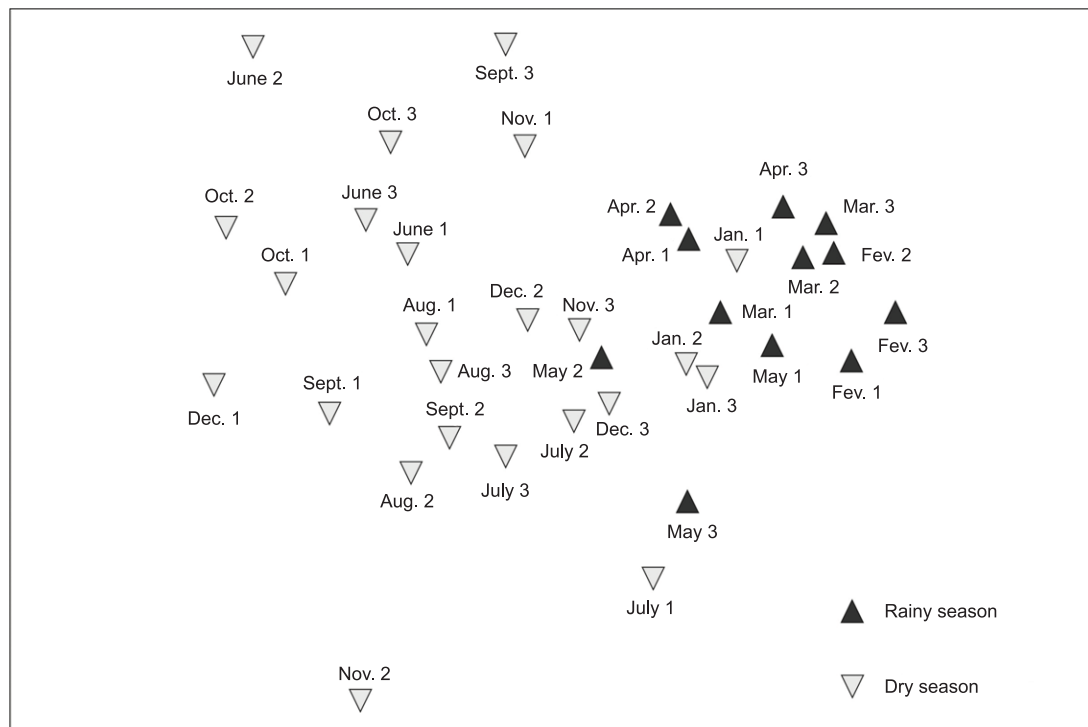


Figure 4. Non-metric multidimensional scaling (NMDS) of monthly samplings carried out on São Cristovão beach-RN. The symbols represent the two groups formed in relation to the abundance and the dry and rainy season.

Figura 4. Escalonamento não-métrico multidimensional (NMDS) das amostragens mensais realizadas na Praia de São Cristovão-RN. Os símbolos representam os dois agrupamentos formados em relação à abundância e ao período seco e chuvoso.

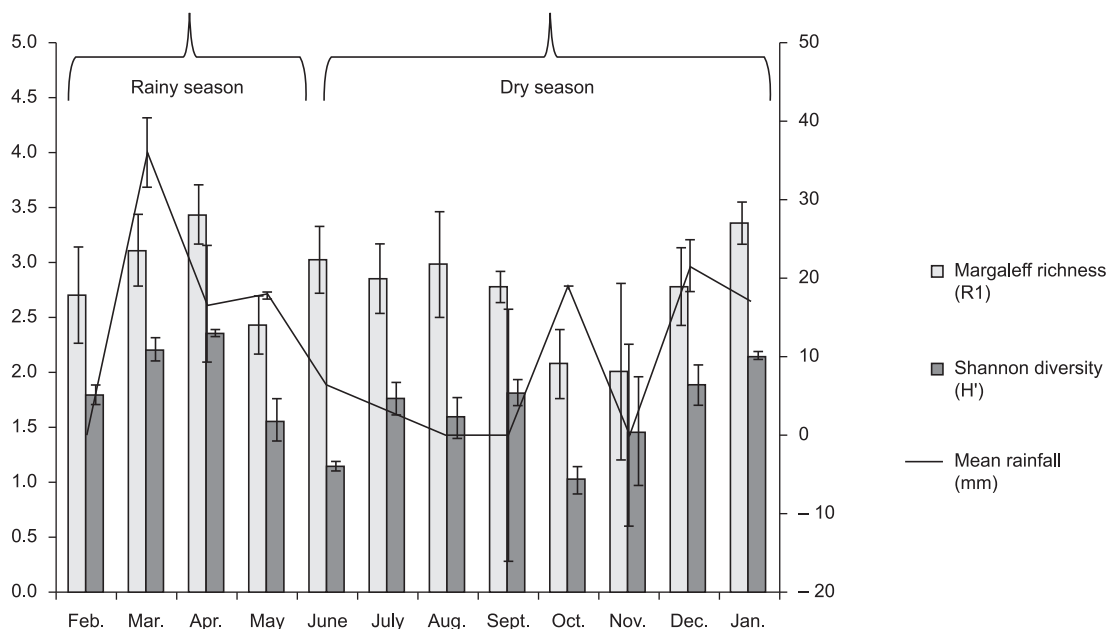


Figure 5. Representation of ecological indices throughout the samplings carried out in São Cristóvão beach in the years 2010 to 2011. The bars indicate the standard error and the curve represents mean rainfall in the months of sampling.

Figura 5. Representação dos índices ecológicos ao longo das amostragens realizadas em São Cristóvão nos anos de 2010 a 2011. As barras indicam o erro padrão e a curva representa a média da precipitação pluviométrica nos referentes meses de amostragens.

Table 3. Main species contributing for differences in fish assemblages structure among samples.

Tabela 3. Principais espécies que contribuem para as diferenças na estrutura da assembléia de peixes entre as amostras.

Species	Av. Dissim.	Dissim/SD	Contrib%	Cum.%
<i>Ste. ras.</i>	5.82	1.92	9.08	9.08
<i>Pel. har.</i>	5.41	1.62	8.43	17.51
<i>Pom. cor.</i>	5.14	1.57	8.01	25.52
<i>Cat. spi.</i>	4.83	1.45	7.52	33.04
<i>Ste. ste.</i>	4.71	1.55	7.34	40.38
<i>Chi. ble.</i>	4.13	1.35	6.43	46.81

Ste. ras. – *Stellifer rastrifer*, *Pel. har.* – *Pellona harroweri*, *Pom. cor.* – *Pomadasys corvinaeformis*, *Cat. spi.* – *Cathrops spixii*, *Ste. ste.* – *Stellifer stellifer*, *Chi. ble.* – *Chirocentron bleekermanus*, Av. Dissim. – average dissimilarity, Dissim/SD – dissimilarity, Contrib% – % Contribution, Cum.% – % Cumulative.

Ste. ras. – *Stellifer rastrifer*, *Pel. har.* – *Pellona harroweri*, *Pom. cor.* – *Pomadasys corvinaeformis*, *Cat. spi.* – *Cathrops spixii*, *Ste. ste.* – *Stellifer stellifer*, *Chi. ble.* – *Chirocentron bleekermanus*, Av. Dissim. – dissimilaridade média, Dissim/SD – dissimilaridade, Contrib% – % Contribuição, Cum.% – % Cumulativo.

Larimus breviceps Cuvier, 1830, *Chirocentron bleekermanus* (Poey, 1867), *Pomadasys corvinaeformis* (Steindachner, 1868), *Stellifer stellifer* (Bloch, 1790), *Stellifer rastrifer* (Jordan, 1889), *Conodon nobilis* (Linnaeus, 1758) and *Pellona harroweri* (Fowler, 1917) are among the most abundant at Jaguaribe Beach (state of Pernambuco). According to Oliveira-Silva et al. (2008), *P. virginicus* (Linnaeus, 1758), *L. breviceps* Cuvier, 1830 and *S. rastrifer* (Jordan, 1889) are among the most representative species at Cabuçu Beach (state of Bahia), while *C. nobilis* (Linnaeus, 1758) and *P. corvinaeformis* (Steindachner, 1868) were very expressive at Berlinque Beach (Bahia). At Pajuçara Beach (Maceió, state of Alagoas), Teixeira &

Almeida (1998) reported that *P. virginicus* (Linnaeus, 1758) and *L. breviceps* Cuvier, 1830 were the most representative species among those captured. It is possible that these eight species represent the sandy beaches of northeastern Brazil's oriental region and form an ichthyological unit that is typical of this ecosystem.

The information provided above agrees with the data of Guedes et al. (2005) regarding the fish fauna's uniformity along the Brazilian coast in terms of families. The number of species per family is only different from study to study, mainly due to distinctions in sampling and variations between years. Nevertheless, the dominant families are usually the same, and are especially represented by Sciaenidae.

The great abundance and frequency of *P. corvinaeformis* (Steindachner, 1868), *C. spixii* (Agassiz, 1829), *S. rastrifer* (Jordan, 1889), *P. harroweri* (Fowler, 1917), *S. stellifer* (Bloch, 1790), *C. bleekermanus* (Poey, 1867), *L. breviceps* Cuvier, 1830, *Menticirrhus americanus* (Linnaeus, 1758) and *C. nobilis* (Linnaeus, 1758) in this study suggests that these species' life cycle is connected to sandy beach ecosystems, as they were dominant during the entire sampled period. The same pattern was observed for the species *Anchoa tricolor* (Spix & Agassiz, 1829), *Anchoiella lepidentostole* (Fowler, 1911), *Bairdiella ronchus* (Cuvier, 1830), *L. breviceps* Cuvier, 1830, *Lycengraulis grossidens* (Agassiz, 1829) and *P. virginicus* (Linnaeus, 1758) at Jaguaribe Beach (F. M. S. Santana 2009).

The fact that no species fit into the "abundant and infrequent" category (A-IF) shows that visiting, schooling fish species were not sampled, such as *Albula vulpes* (Linnaeus, 1758), *Caranx hippos* (Linnaeus, 1766), *Caranx latus* Agassiz, 1831, *Harengula clupeiola* (Cuvier, 1829) and *Hemiramphus brasiliensis* (Linnaeus, 1758) (Carvalho-Filho 1999). These are considered visiting marine species in northeastern Brazilian estuaries and based on literature records (Carvalho-Filho 1999, Barros et al. 2000, Araújo et al. 2004) it was expected that the species cited above should be more representative.

Juvenile individuals of *Acanthurus chirurgus* (Bloch, 1787) and *Scomberomorus cavalla* (Cuvier, 1829) were each represented

by a single individual, captured in only one trawling event, and are characteristic of other environments (Carvalho-Filho 1999). The surgeonfish species are typical of reef environments (Smith 1997), while adult horse-mackerels live in pelagic zones (Smith 1997). However, the fact that these species were present in a sandy beach ecosystem substantiate these areas as migration routes, and are possibly regions where juvenile individuals of several fish species can find shelter and food (Araújo et al. 2008, Veloso & Neves 2009). These individuals' occurrence strengthens the hypothesis of connectivity between more distant regions of the continental shelf and more protected coastal areas (Félix et al. 2006).

In this study, the increase in fish abundance during the rainy months was favored by the great amount of schooling fish species. During the rainy season the concentration of nutrients increases and salinity decreases, which favors primary productivity and, consequently, the higher trophic levels (Trujillo & Thurman 2008, Frédou et al. 2009). This is the case of *Pellona harroweri* (Fowler, 1917), *Stellifer rastrifer* (Bloch, 1790), *Stellifer stellifer* (Bloch, 1790), *Pomadasys corvinaeformis* (Steindachner, 1868) and *Chirocentron bleekermanus* (Poey, 1867) which form dense schools (Carvalho-Filho 1999) and also *Cathorops spixii* (Agassiz, 1829) which is the most common species of catfish in the Brazilian littoral (Figueiredo & Menezes 1978) being thus privileged at this time of the year. This explains the high values of abundance found for these species.

P. harroweri, *S. rastrifer*, *S. stellifer*, *P. corvinaeformis*, *C. spixii* and *C. bleekermanus* individuals, as well as other species, also feed on benthic invertebrates and several different crustaceans (Figueiredo & Menezes 1978, Menezes & Figueiredo 1980, Carvalho-Filho 1999, Sazima et al. 2004) and are benefitted during the rainy season. For this reason, these species' abundance peaks match with the shrimp, whose peaks also occur during the rainy season (Frédou et al. 2009). A similar pattern was found by Teixeira & Almeida (1998) in three beaches along the coast of Alagoas and by Araújo et al. (2008) at Frade Island (state of Espírito Santo), which associated the increase in the number of fish to the high primary productivity promoted by the rainy season.

Species richness was greater than that found in other studies carried out along the Brazilian coast, such as Avenida and Sobral beaches (Maceió, Alagoas), Berlinque beach (Vera Cruz, Bahia) and Frade Island (Espírito Santo) (Teixeira & Almeida 1998, Araújo et al. 2008, Oliveira-Silva et al. 2008). The greatest richness value (3.43) observed in this research was recorded in April, the month with rainfall peak. This value was below to that registered (6.17) in Cabuçu beach (Bahia state) Oliveira-Silva et al. 2008. As pointed out in the present research, this greatest richness was observed during the rainy season. However, no difference was detected among months for this index. The data presented are in accordance with other authors (Godefroid et al. 2004, Santana & Severi 2009), which recorded a lack of seasonality for richness index. It is very difficult to compare this index between different studies, since such a variation may be due to differences in sampling procedures, greater coverage of the sampled area, long period of sampling, number of trawlings and period of trawling (day/night). Besides, the studies cited above undertook manual beach trawling, while this study was based on otter trawling – which captures more species and individuals. The use of doors increases the weight of the net and results in direct contact with the soil, digging up the substrate and disturbing the species that live there (Jennings et al. 2001).

In relation to the Shannon-Wiener index, the results presented here showed significant differences only between the months April and June and April and October, however these differences were not recorded when the index values were compared between dry and

rainy seasons. Similar results were reported by Araújo et al. (2008) and Santana & Severi (2009) for Frade Island (state of Espírito Santo) and Jaguaribe beach (state of Pernambuco), respectively. In these studies, the diversity throughout seasons did not differ significantly. It is believed that the occurrence of only two seasons (rainy and dry) in tropical regions influences the local fish community diversity, providing a homogeneous pattern among areas, once a great similarity between seasons are observed during the entire year. However, the rainy season tends to present higher values of diversity due to the increase in primary productivity (Araújo et al. 2008, Frédou et al. 2009).

In relation to feeding habits, the most abundant trophic category was first order carnivores, which were represented mainly by *P. corvinaeformis* (Steindachner, 1868). This category is usually observed in different ecosystems, as its species present varied ecomorphologies with diverse oral and sensorial apparatus that allow them to explore different kinds of food from a variety of environments (Ferreira et al. 2004).

The benthic invertebrate assemblages of sandy beaches include different species; however crustaceans, mollusks and polychaetas are generally dominant and may attain high abundance and biomass. It is possible that most invertebrates typical of sandy beaches do not occur in any other environment (Schlacher et al. 2008). These species present unique adaptations to survive in a dynamic environment, such as protective exoskeletons, mobility and burrowing ability, endogenous rhythms and behavioural plasticity (Veloso & Neves 2009). Zooplankton and shrimp of different sizes are quite abundant in sandy beaches, and fish are usually classified as top-level predators of this kind of ecosystem (Defeo et al. 2009). Such information strengthens the results of this study, where the category of the first order carnivores was favored by the great availability of these organisms.

This study confirmed what several other Brazilian authors have highlighted (Giannini & Paiva Filho 1995, Teixeira & Almeida 1998, Godefroid et al. 2003, Godefroid et al. 2004, Araújo et al. 2008, Monteiro-Neto et al. 2008, Oliveira-Silva et al. 2008) about the fish fauna of sandy beaches – an ecosystem with great species richness, yet with few dominant species. São Cristóvão Beach's fish assemblage is characterized by the great richness and abundance of Sciaenidae, which is similar to what has been observed in other studies. Individuals from Sciaenidae are commonly captured by trawler boats, and are one of the most important resources for coastal demersal fishing (Giannini & Paiva Filho 1990, Souza et al. 2008). Due to this family's great representativity – as in the case of *Stellifer rastrifer* (Jordan, 1889), *Stellifer stellifer* (Bloch, 1790) and *Larimus breviceps* Cuvier, 1830 – the category of the first order carnivores was the most abundant.

Conclusions

This study presents new data and is one of the first of its kind to focus on the northern coast of the Brazilian state of Rio Grande do Norte. Such research is important because few studies have been carried out on this state's coast and it is imperative to acquire knowledge on its biodiversity due to the anthropic actions that have been increasingly affecting beach ecosystems.

São Cristóvão Beach is characterized by the great abundance and richness of fish species, especially that of Family Sciaenidae. The occurrence of reef and pelagic fishes strengthens the connectivity concept among the most distant regions of the continental shelf and the more protected coastal areas. This suggests that this ecosystem acts as a migration route and is possibly an area where juvenile individuals of several fish species find shelter and food. Segregation

in the monthly and seasonal abundance patterns of this region was observed – some species were significantly more abundant during the rainy season. The great availability of mobile invertebrates that is recorded in sandy beach ecosystems favored the most representative trophic categories: first and second order carnivores. The results presented here show the importance of sandy beaches for the development of the several fish species that use this environment for different purposes.

References

- ALVERSON, D.L., FREEBERG, M.H., MURAWSKI, S.A. & POPE, J. 1994. A global assessment of fisheries bycatch and discards. FAO, Rome. FAO Fisheries Technical Paper, n.339.
- ARAÚJO, F.G., CRUZ-FILHO, A.G., AZEVEDO, M.C.C. & SANTOS, A.C.A. 1998. Estrutura da comunidade de peixes demersais da baía de Sepetiba, RJ. *Rev. Bras. Biol.* 58(3):417-430. <http://dx.doi.org/10.1590/S0034-71081998000300007>
- ARAÚJO, M.E., TEIXEIRA, J.M.C. & OLIVEIRA, A.M.E. 2004. Peixes estuarinos marinhos do nordeste brasileiro. Editora Universidade Federal do Ceará, Universidade Federal de Pernambuco, Fortaleza.
- ARAÚJO, C.C.V., ROSA, D.M., FERNANDES, J.M., RIPOLI, L.V. & KROHLING, V. 2008. Composição e estrutura da comunidade de peixes de uma praia arenosa da Ilha do Frade, Vitória, Espírito Santo. *Iheringia, Sér. Zool.* 98(1):129-135. <http://dx.doi.org/10.1590/S0073-47212008000100016>
- AYRES, M., AYRES JÚNIOR, M. & SANTOS, A.A.S. 2007. BioEstat - Aplicações estatísticas nas áreas das ciências biomédicas. Sociedade Civil Mamirauá, Belém.
- BARROS, H.M., ESKINAZI-LEÇA, E., MACEDO, S.J. & LIMA, T. 2000. Gerenciamento participativo de estuários e manguezais. Editora Universitária da UFPE, Recife.
- BASCOM, W. 1980. Waves and Beaches: the dynamics of the ocean surface. Anchor Press, New York.
- BROWN, A.C. & McLACHLAN, A. 1990. Ecology of sandy shores. Elsevier, New York.
- BOUCHON-NAVARRO, Y., BOUCHON, C. & LOUIS, M. 1992. L'ichtyofaune des herbiers de phanérogames marines de la baie de Fort-de-France (Martinique, Antilles Françaises). *Cybiuim* 16(4):307-330.
- CARVALHO-FILHO, A. 1999. Peixes da Costa Brasileira. 3. ed. Editora Melro, São Paulo.
- DAVIES, R.W.D., CRIPPS, S.J., NICKSON, A. & PORTER, G. 2009. Defining and estimating global marine fisheries bycatch. *Mar. Policy* 33(4):661-672.
- DEFEO, O., MCLACHLAN, A., SCHOEMAN, D.S., SCHLACHER, T.A., DUGAM, J., JONES, A., LASTRA, M. & SCAPINI, F. 2009. Threats to sandy beach ecosystems: A review. *Estuar. Coast. Shelf S.* 81:1-12. <http://dx.doi.org/10.1016/j.ecss.2008.09.022>
- FÉLIX, F.C., SPACH, H.L., HACKRADT, C.W., MORO, P.S. & ROCHA, D.C. 2006. Abundância sazonal e a composição da assembléia de peixes em duas praias estuarinas da Baía de Paranaguá, Paraná. *Rev. Bras. Zool.* 8(1):35-47.
- FERREIRA, C.E.L., FLOETER, S.R., GASPARINI, J.L., FERREIRA, B.P. & JOYEUX, J.C. 2004. Trophic structure patterns of Brazilian reef fishes: a latitudinal comparison. *J. Biogeogr.* 31:1093-1106.
- FIGUEIREDO, J.L. 1977. Manual de Peixes marinhos do sudeste do Brasil: I Introdução, Cações, raías e quimeras. Museu de Zoologia da Universidade de São Paulo, São Paulo.
- FIGUEIREDO, J.L. & MENEZES, N.A. 1978. Manual de Peixes marinhos do sudeste do Brasil: II Teleostei (1). Museu de Zoologia da Universidade de São Paulo, São Paulo.
- FIGUEIREDO, J.L. & MENEZES, N.A. 1980. Manual de Peixes marinhos do sudeste do Brasil: III Teleostei (2). Museu de Zoologia da Universidade de São Paulo, São Paulo.
- FIGUEIREDO, J.L. & MENEZES, N.A. 2000. Manual de Peixes marinhos do sudeste do Brasil: VI Teleostei (5). Museu de Zoologia da Universidade de São Paulo, São Paulo.
- FISHBASE. <http://www.fishbase.org> (último acesso em 20/10/2011).
- FRANCO, A.C.N.P., SCHWARZ JUNIOR, R., PIERRI, N. & SANTOS, G.C. 2009. Levantamento, sistematização e análise da legislação aplicada ao defeso da pesca de camarões para as regiões sudeste e sul do Brasil. *Bol. Inst. Pesca*, 35(4):687-699.
- FRÉDOU, F.L., MOURÃO, K., BARBOSA, C., ALMEIDA, O., RIVERO, S. & THOMPSON, R. 2009. Caracterização das pescarias industriais da costa norte do Brasil. *Paper NAEA*, v. 237.
- GARCIA, M.A. & VIEIRA, J.P. 2001. O aumento da diversidade de peixes no estuário da Lagoa dos Patos durante o episódio El niño. *Atlântica*, 23:85-96.
- GARCIA JUNIOR, J. 2006. Inventário das espécies de peixes da costa do estado do Rio Grande do Norte e Aspectos zoogeográficos da ictiofauna recifal do oceano Atlântico. Dissertação de mestrado, Universidade Federal do rio Grande do Norte, Natal.
- GIANNINI, R. & PAIVA FILHO, A.M. 1990. Os Sciaenidae (Teleostei: Perciformes) da Baía de Santos (SP), Brasil. *Bol. Inst. Oceanogr.* 38(1):69-86.
- GIANNINI, R. & PAIVA FILHO, A.M. 1995. Análise comparativa da ictiofauna da zona de arrebentação de praias arenosas do estado de São Paulo, Brasil. *Bol. Inst. Oceanogr.* 43(2):141-152.
- GODEFROID, R.S., SPACH, H.L., SCHWARZ-JÚNIOR, R. & QUEIROZ, G.M.L. 2003. A fauna de peixes da praia do Balneário Atami, Paraná, Brasil. *Atlântica* 25(2):147-161.
- GODEFROID, R.S., SPACH, H.L., SANTOS, C., MACLAREN, G. & SCHWARZ-JÚNIOR, R. 2004. Mudanças temporais na abundância e diversidade da fauna de peixes do infralitoral raso de uma praia, sul do Brasil. *Iheringia, Sér. Zool.* 94(1):95-104. <http://dx.doi.org/10.1590/S0073-47212004000100017>
- GUEDES, D.S., VASCONCELOS FILHO, A.L. & MACEDO, R.M. 2005. Ictiofauna do infralitoral adjacente às margens do canal de Santa Cruz - Itapissuma, Pernambuco. *Bol. Téc. Cient. CEPENE* 13(2):65-75.
- HAMMER, Ø., HARPER, D.A.T. & RYAN, P.D. 2001. Past: paleontological statistics software package for education and data analysis. *Palaeontol. Electron.* 4(1).
- INSTITUTO DE DESENVOLVIMENTO SUSTENTÁVEL E MEIO AMBIENTE DO RIO GRANDE DO NORTE – IDEMA. Governo do Estado do Rio Grande do Norte. www.idema.rn.gov.br (último acesso em 25/08/2010).
- INSTITUTO DE DESENVOLVIMENTO SUSTENTÁVEL E MEIO AMBIENTE DO RIO GRANDE DO NORTE – IDEMA. 2008. Perfil do seu município - Areia Branca. Natal.
- INSTITUTO BRASILEIRO DO MEIO AMBIENTE E DOS RECURSOS NATURAIS RENOVÁVEIS - IBAMA. 2007. Estatística da pesca 2005 - Brasil, grandes regiões e unidades da federação. Diretoria da Fauna e Recursos Pesqueiros - Difap, Brasília.
- JENNINGS, S., KAISER, M.J. & REYNOLDS, J.D. 2001. Marine fisheries Ecology. Blackwell Publishing Company, Oxford.
- KAISER, M.J., COLLIE, J.S., HALL, S.J., JENNINGS, S. & POINER, I.R. 2001. Impacts of fishing gear on marine benthic habitats. In Reykjavik Conference on Responsible Fisheries in the Marine Ecosystem (University Cinema and Conference Center). Reykjavik, Iceland.
- KUMAR, A.B. & DEEPTHI, G.R. 2006. Trawling and by-catch: Implications on marine ecosystem. *Curr. Sci. India*, 90(7).
- LASIAK, T.A. 1986. Juveniles, food, and the surf zone habitat: implications for the teleost nursery areas. *S. Afr. J. Zool.* 21:51-55.
- LOWE-McCONNEL, R.H. 1999. Estudos Ecológicos de Comunidades de Peixes Tropicais. EdUSP, São Paulo.
- MAGURRAN, A.E. 1988. Ecological Diversity and Its Measurement. University press. New Jersey, Princeton.

- MARCENIUK, A.P. 2005. Chave para identificação das espécies de bagres marinhos (Siluriformes, ariidae) da costa brasileira. Bol. Inst. Pesca. 31(2):89-101.
- MCLACHLAN, A. & BROWN, A.C. 2006. The Ecology of Sandy Shores. Academic Press. Burlington, Massachusetts.
- MENEZES, N.A. & FIGUEIREDO, J.L. 1980. Manual de Peixes marinhos do sudeste do Brasil: IV Teleostei (3). Museu de Zoologia da Universidade de São Paulo, São Paulo.
- MENEZES, N.A. & FIGUEIREDO, J.L. 1985. Manual de Peixes marinhos do sudeste do Brasil: V Teleostei (4). Museu de Zoologia da Universidade de São Paulo, São Paulo.
- MONTEIRO-NETO, C., TUBINO, R.A., MORAES, L.E.S., MENDONÇA NETO, J.P., ESTEVES, G.V. & FORTES, W.L. 2008. Associações de peixes na região costeira de Itaipu, Niterói, RJ. Iheringia, Sér. Zool. 98(1):50-59.
- OLIVEIRA-SILVA, J.T., PESO-AGUIAR, M.C. & LOPES, P.R. 2008. Ictiofauna das praias de Cabuçú e Berlinque: Uma contribuição ao conhecimento das comunidades de peixes na Baía de Todos os Santos, Bahia, Brasil. Biotemas, 21(4):105-115.
- PAIVA, A.C.G., CHAVES, P.T.C. & ARAÚJO, M.E. 2008. Estrutura e organização trófica da ictiofauna de águas rasas em um estuário tropical. Rev. Bras. Zool. 25(4):647-661. <http://dx.doi.org/10.1590/S0101-81752008000400010>
- PRIMER-E. 2000. Plymouth Routines In Multivariate Ecological Research. Plymouth, Plymouth Marine Laboratory.
- SANTANA, F.M.S. 2009. Ictiofauna da zona de arrebentação da praia de Jaguaribe, Itamaracá, Pernambuco: composição, abundância e distribuição mensal. Dissertação de mestrado, Universidade Federal do Rural de Pernambuco, Recife.
- SANTANA, F.M.S. & SEVERI, W. 2009. Composição e estrutura da assembléia de peixes da zona de arrebentação da praia de Jaguaribe, Itamaracá, Pernambuco. Bioikos, 23(1):3-17.
- SAZIMA, C., MOURA, R.L. & SAZIMA, I. 2004. *Chirocentrodon bleekermanus* (Teleostei: Clupeiformes: Pristigasteridae), a small predaceous herring with folded and distinctively oriented prey in stomach. Braz. J. Biol. 64(1):165-68.
- SCHLACHER, T.A., SCHOEMAN, D.S., DUGAN, J., LASTRA, M., JONES, A., SCAPINI, F. & MCLACHLAN, A. 2008. Sandy beach ecosystems: key features, sampling issues, management challenges and climate change impacts. Mar. Ecol. 29(1):70-90. <http://dx.doi.org/10.1111/j.1439-0485.2007.00204.x>
- SOUZA, U.P., COSTA, R.C., MARTINS, I.A. & FRANSOZO, A. 2008. Associação entre as biomassas de peixes Sciaenidae (Teleostei: Perciformes) e de camarões Penaeoidea (Decapoda: Dendrobranchiata) no litoral norte do Estado de São Paulo. Biota Neotrop. 8(1): <http://www.biotaneotropica.org.br/v8n1/pt/abstract?article+bn02108012008> (último acesso em 23/10/2011).
- SMITH, C.L. 1997. Tropical Marine Fishes of the Caribbean, the Gulf of Mexico, Florida, the Bahamas, and Bermudas. Alfred A. Knopf, New York.
- TEIXEIRA, R.L. & ALMEIDA, G.I. 1998. Composição da ictiofauna de três praias arenosas de Maceió, Al, Brasil. Bol. Mus. Biol. Mello Leitão. 8:21-38.
- TRUJILLO, A.P. & THURMAN, H.V. 2008. Essentials of Oceanography. 9th ed. Pearson Prentice Hall & Pearson Education, United States of America.
- VASCONCELLOS, R.M., SANTOS, J.N.S., SILVA, M.A. & ARAÚJO, F.G. 2007. Efeito do grau de exposição às ondas sobre a comunidade de peixes juvenis em praias arenosas do Município do Rio de Janeiro, Brasil. Biota Neotrop. 7(1): <http://www.biotaneotropica.org.br/v7n1/pt/abstract?article+bn01907012007> (último acesso em 15/09/2011).
- VELOSO, V.G. & NEVES, G. 2009. Praias Arenosas. In Biologia Marinha (R. C. PEREIRA & A. S. GOMES eds). 2. ed. Editora Interciência, Rio de Janeiro, p.339-359.
- VIANNA, M. & ALMEIDA, T. 2005. Bony Fish Bycatch in the Southern Brazil Pink Shrimp (*Farfantepenaeus brasiliensis* and *F. paulensis*) Fishery. Braz. Arch. Biol. Techn. 48(4):611-623. <http://dx.doi.org/10.1590/S1516-89132005000500014>

Received 29/02/2012

Revised 22/08/2012

Accepted 24/08/2012