



Journal of Human Sport and Exercise

E-ISSN: 1988-5202

jhse@ua.es

Universidad de Alicante

España

ARAZI, HAMID; ASADI, ABBAS

The effect of aquatic and land plyometric training on strength, sprint, and balance in young basketball players

Journal of Human Sport and Exercise, vol. 6, núm. 1, 2011, pp. 101-111

Universidad de Alicante

Alicante, España

Available in: <http://www.redalyc.org/articulo.oa?id=301023484012>

- How to cite
- Complete issue
- More information about this article
- Journal's homepage in redalyc.org

redalyc.org

Scientific Information System

Network of Scientific Journals from Latin America, the Caribbean, Spain and Portugal

Non-profit academic project, developed under the open access initiative


The effect of aquatic and land plyometric training on strength, sprint, and balance in young basketball players

HAMID ARAZI  , ABBAS ASADI

Department of Physical Education and Sport Sciences, University of Guilan, Rasht, Iran

ABSTRACT

Arazi H, Asadi A. The effect of aquatic and land plyometric training on strength, sprint, and balance in young basketball players. *J. Hum. Sport Exerc.* Vol. 6, No. 1, pp. 101-111, 2011. The purpose of this study was to compare the effect of eight weeks of aquatic and land plyometric training on leg muscle strength, 36.5 and 60 meters sprint times, and dynamic balance test in young male basketball players. Eighteen young male basketball players (age=18.81±1.46 years, height=179.34±6.11 cm, body mass=67.80±9.52 kg, sport experience=4.8±2.47 years) volunteered in this study and divided to three groups; aquatic plyometric training (APT), land plyometric training (LPT) and control group (CON). Experimental groups trained; ankle jumps, speed marching, squat jumps, and skipping drills for eight weeks and 3 times a week for 40 min. The data were analyzed by one way analysis of variance with repeated measures, a Tukey post hoc testing and independent-sample *t*-test. The results showed there were not any significant differences between the APT and LPT groups in any of the variables tested ($P>0.05$). Significant increases were observed in posttraining both APT and LPT groups in 36.5-m and 60-m sprint times record compare to pretraining ($P<0.05$). There was a significant difference in relative improvement between the APT and CON in 36.5-m, 60-m, and one repetition maximum leg press ($P<0.05$). We conclude that plyometric training in water can be an effective technique to improve sprint and strength in young athletes. **Key words:** WATER, LAND, PLYOMETRIC EXERCISE, PERFORMANCE.

 **Corresponding author.** Assistant Professor in Exercise Physiology, Faculty of Physical Education and Sport Sciences, University of Guilan. P.O.Box: 1438-Rasht-Iran.
E-mail: h_arazi2003@yahoo.com
Submitted for publication October 2010.
Accepted for publication February 2011.
JOURNAL OF HUMAN SPORT & EXERCISE ISSN 1988-5202
© Faculty of Education. University of Alicante
doi:10.4100/jhse.2011.61.12

INTRODUCTION

Plyometric training – jumping, bounding, and hopping exercises that exploit the stretch-shortening cycle have been shown to enhance the performance of the concentric phase of movement (Gehri et al., 1998) and increase power output (Adams et al., 1992; Paul et al., 2003). Plyometric exercises evoke the elastic properties of the muscle fibers and connective tissue in a way that allows the muscle to store energy during the deceleration phase and release that energy during the acceleration period (Asmussen, 1974; Bosco et al., 1982; Kaneko et al., 1983; Stone & O'Bryant, 1986). Benefits from the plyometric training include improved measures of muscular strength and power explosive (Bobbert, 1990; Matavulj et al., 2001; Wilson et al., 1996), joint function and stability (Hewett et al., 1996), reduced incidence of serious knee injuries (Hewett et al., 1996), and running economy (Turner et al., 2003). Several studies have shown that when combined with resistance and anaerobic training, plyometric training can improve muscular strength, vertical jump, and speed (Harrison & Gaffney, 2001; Hennessy & Kilty, 2001). Saez Saez de Villareal et al. (2010) addressed that various training methods, including weight training (Wilson et al., 1993), electrostimulation training (Maffiuletti et al., 2002), plyometric and weight training (Adams et al., 1992) can enhance of strength performance. Rimmer & Sleivert (2000) demonstrated that a plyometric intervention program resulted in improvements in 40-m sprint times and a 4.4% decrease in ground contact time. Plyometric exercises can be done with or without external load, and both modalities have been shown to increase power, jumping height, and sprint performance (McBride et al., 2002; Wilson et al., 1993). Effective neuromuscular training protocols have used plyometric, biomechanics and technique, strength, balance, and core stability training to induce neuromuscular changes and possible injury prevention (Hewett et al., 1996; Myklebustet et al., 2003). Maximum strength and sprint are vital components to success in many sports, may be increased using plyometrics. However, this type of training can cause injury in various limbs like vertebrae and osteoarticular (Grantham, 2006), acute muscle soreness, muscle damage, or even musculoskeletal injuries (Almeida et al., 1999; Jamurtas et al., 2000). This is guide researchers to choose optimum training surface plyometric exercise, with minimum injuries and improve performance. Some authors investigated the effects of different surfaces like sand, grass and wood on performance with reducing injuries (Miyama & Nosaka, 2004; Impellizzeri et al., 2007). Others have recommended that plyometric training would be to perform in water, swimming pool or aquatic plyometric training (APT). Water may reduce the pressure put on the musculoskeletal system because aquatic environment provides buoyancy that reduces weight bearing stress on the limbs. The viscosity and resistance to movement within the water requires additional muscle activation to overcome the resistance and produce the similarly movement that is more easily produced land or other surfaces. Different studies compared the effects of aquatic and land plyometric training on power, vertical jump (VJ), speed, strength, agility and muscle soreness (Robinson et al., 2004; Martel et al., 2005; Stemm & Jacobson, 2007; Shiran et al., 2008). Miller et al. (2002) compared the effects of 8-week of APT vs. LPT on VJ, muscle power and torque, muscle soreness, and range of motion in college-aged men and women. The results showed an increase in muscle power only in ATP group. Both groups had improved in knee peak torque during knee flexion. In addition, none of the experimental groups showed significant improves in vertical jump. Martel et al. (2005) reported that, both groups (APT and CON) indicated significant improvements in concentric peak torque during knee extension and flexion at 60 and 180°·s⁻¹ after 6-week training. Robinson et al. (2004) compared the effects of 8-week of APT vs. LPT on VJ, muscle strength, sprint velocity, and muscle soreness in healthy college-aged women. Both groups made significant increases in VJ, isokinetic torque production, and sprint velocity. But, aquatic plyometrics provided significantly less muscle soreness. Shiran et al. (2008) compared the effects of 5-week of APT vs. LPT on physical performance and muscular enzymes in professional male wrestlers. The results indicated, APT provided the similar enhancement as LPT in physical performance with less muscle soreness. To our knowledge, no researches have addressed

the effects of plyometric training on male participation and especially young basketball players or in aquatic setting. Also, with attention to the vague and controversial results from the effects of plyometric training on different surfaces like water, grass, mat, and land, this question existing that: Does plyometric in water can be effective to improve performance? Therefore, the purpose of this study was to determine the effect of aquatic and land plyometrics on strength, sprint and dynamic balance in young male basketball players. We hypothesized that aquatic plyometrics would lead to greater improvements in muscular strength, 36.5-m, 60-m sprint times and dynamic balance as compared with the land plyometrics.

MATERIAL AND METHODS

Experimental approach to the problem

This study was designed to examine the effect of aquatic and land plyometrics in young male basketball players. Using a randomized, between groups design, 18 basketball players were assessed for leg muscle strength, sprint, and dynamic balance pre and post 8 weeks of aquatic or land plyometric training.

Subjects

Eighteen young semi-professional male basketball players from a Rasht area participated in this study. Subjects were informed about the aims, nature, benefits and potential risks the study and provided written informed consent to take apart prior to the investigation. The study protocol was approved by the Ethics Committee of the Department of Sport Sciences, University of Guilan. The subjects were healthy, free of lower extremity injuries, and they had no medical or orthopedic that comprehensive their participation in this study.

Subjects were matched and randomly assigned to three groups; aquatic plyometric training group (n=6), land plyometric training group (n=6), and control group (n=6). The subjects' characteristics are given in [Table 1](#).

Table 1. Baseline physical characteristics. Data are means (\pm SD).

	APT (n=6)	LPT (n=6)	CON (n=6)
Age (y)	18 \pm 0.60	18.03 \pm 1.38	20.4 \pm 0.64
Body Mass (kg)	75.66 \pm 3.93	67.5 \pm 1	60.25 \pm 7.03
Height (cm)	180.28 \pm 4.58	182.41 \pm 7.24	175.33 \pm 4.67
Sport experience (y)	4.75 \pm 2.23	4 \pm 2.7	5.66 \pm 2.58

APT= aquatic plyometric training group. LPT= land plyometric training group. CON= control group.

Experimental design

All study procedures took place at gymnasium in University of Guilan, IRAN. Both groups trained for 8 weeks, three days per week. They performed a plyometric exercises designed in mat and water for the lower extremity, while the control group no participated in any type of plyometric exercises. Subjects continued their routine basketball training, during experimental period. Subjects no participated in any type of plyometric training at the last six months and not permitted to use weight training along the plyometric training protocol. Both groups trained three a week (Saturday, Monday, and Wednesday) with 48-hours-recovery, for 8 weeks (Robinson et al., 2004). The subjects in the plyometric groups performed four plyometric drills - the ankle jumps, speed marching, squat jumps, and skipping drills. The training protocol of this study was step loading that comprised; fatigue, adaptation, jump, peak adaptation and reduction load (Table 2). The plyometric exercise lasted from 03.30 PM to 05.30 PM for APT group. In contrast, plyometric exercise lasted from 05.30 PM to 07 00 PM for LPT group. Aquatic plyometric group trained in a swimming pool, while approximately 70 % of their body was floating down the water. The temperature of the swimming pool was kept consistent at 27°C or 28°C (Martel et al., 2005). Land plyometric group trained on mat of 3 cm at gymnastic club. Each exercise session lasted 40 min. Every session started with a 5-min Jogging, a 5-min stretching and ballistic movements to warm-up and a 5-min of stretch movements to cool-down. The sufficient recovery was 60 sec rest between the sets and 3 min between each jump on per session. Subjects performed the plyometric exercises with a maximum ability and capacity in per session.

Table 2. Plyometric training protocol.

Training Week	Plyometric drills and reps				Sets	Total
	Ankle jump	Speed marching	Squat jump	Skipping drill		
Wk 1	15	8	8	8	3	117
Wk 2	17	9	9	9	3	132
Wk 3	19	10	10	10	3	147
Wk 4	22	11	11	11	3	165
Wk 5	17	9	9	9	3	132
Wk 6	19	10	10	10	3	147
Wk 7	22	11	11	11	3	165
Wk 8	25	12	12	12	3	183

Testing procedures

Maximum leg muscle strength, sprint and balance were measured by 1RM leg press, 36.5-m, 60-m sprint times and dynamic balance test. Subjects were tested pre and post the 8-week training. All tests were explained before performance by tester.

Maximum strength: The 1-RM leg press assesses the maximum muscular strength of the major muscles of the lower extremity. Warm-up consisted of a set of five repetitions at the loads of 40-50 % of the perceived maximum. Leg press test was completed using standard leg press machine (NIROO, KING BODY). Subjects assuming a sitting position with back on padded supported and about 180° hips flexion, 80° knees flexion and 10° dorsiflexion at the ankles. The weight action line was obliquely at 45°. On command, the subject performed a concentric extension (as fast as possible) of the leg muscles starting from the flexed position to reach the full extension of 180° against the resistance. Tester alerted the subjects when the

starting and finishing positions were attained. Each subject was performed 2 maximal trails. Three minutes of rest was permitted between trials. Maximum weight was measured at pre and post 8-week training.

Sprint: Sprinting speed and endurance are most commonly measured using the 36.5-m and 60-m runs. The 36.5-m and 60-m has been used in many different sports like basketball, handball and soccer. Subjects performed a standardized warm-up prior to the sprint test which was concluded by 2 60-m submaximal runs. Sprints were performed on outdoor track for 60 m, with the timing device situated in 2 locations to determine 36.5-m and 60-m sprint times. Subjects assuming a standing (static) position in the start line. On command, subjects were instructed to sprint as fast as possible through the distance. The timer stood at the finish of 36.5-m and 60-m, and recorded the time from the start of movement until the subject crossed the 36.5-m and 60-m finish line. Times were recorded by hand-held stopwatch (Joerex, ST4610-2). Subjects were allowed 3 trials, of which the fastest time for each distance was using as the comparison measure for pre and post test. Each of the 3 sprints was separated by a 3 minutes rest period to ensure full recovery between sprints.

Dynamic balance: Dynamic balance is very important at sports which need to many joint awareness, and overall proprioception. Balance test investigated by 5 m-timed-up-and-go-test (5m-TUG). Subjects performed 5-TUG with time taken to rise from a chair, walk a set distance 5 m, turn around, walk back and sit down. Each subject was given 2 practice trials performed to familiarize. All subjects completed three trials with 1 min recovery between trials. The least time for each trial was recorded.

Statistical analyses

All data are presented as mean \pm SD. Statistical analysis was performed using SPSS version 16.0 software. One-way analyses of variance (ANOVA) with repeated measures by Tukey post hoc testing were used to determine significant differences among the APT, LPT, and control groups. The independent sample *t*-tests were used to identify any significant differences between the groups at the pre and post tests for the dependent variables. The level of significance was set at $P \leq 0.05$.

RESULTS

There were no significant differences between APT, LPT and CON groups at pre test. No significant changes were observed in the control group in any of the variables tested either. No significant differences were observed in the magnitude of the increase in 1 RM leg press at 8 weeks between the APT group and the LPT group (18.33 kg vs. 16.00 kg) ($P > 0.05$). The APT group displayed significantly larger increases than the CON group for 1RM leg press ($P < 0.05$) (Figure 1). Both groups demonstrated significant improvements in 36.5-m and 60-m sprint times at posttraining ($P < 0.05$). However, no significant differences were observed between APT and LPT (-0.7 sec vs. -0.67 sec in 36.5-m and -0.93 sec vs. -0.8 sec in 60-m, respectively). There were significant differences between the APT group and CON group in 36.5-m and 60-m sprint times ($P < 0.05$) (Figure 2, A and B). In dynamic balance test, APT and LPT showed improvements at posttraining. However, the improvement in LPT was greater than APT, But no significant was difference (-1.87 sec vs. -1.06 sec, respectively) ($P > 0.05$) (Figure 3). Subjects were no injuries resulting from the training program in lower extremities.

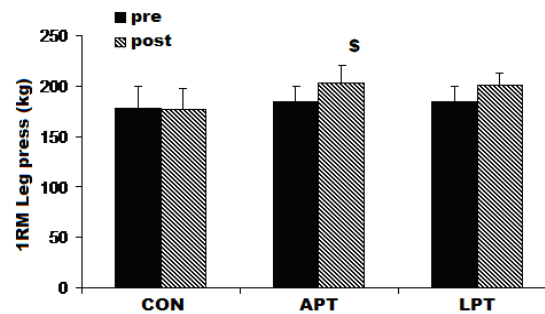


Figure 1. Maximal strength (1 repetition maximum) for aquatic plyometric training (APT), land plyometric training (LPT) and control (CON) groups before and after 8 weeks training.

^{\$} Significant difference with control group

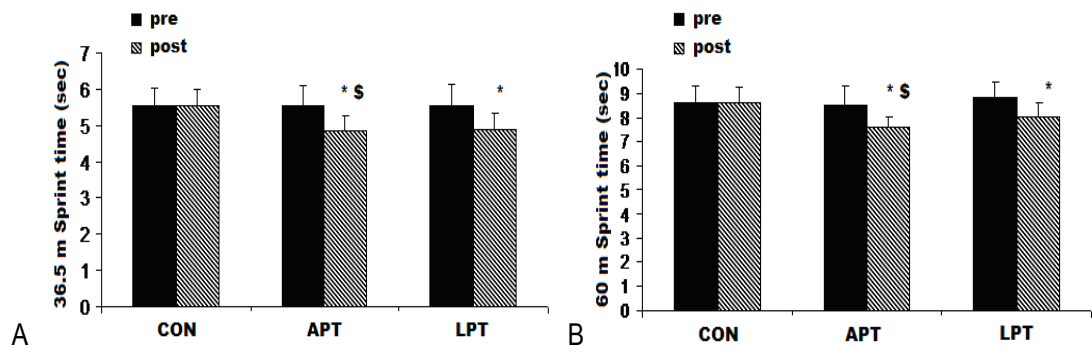


Figure 2. A and B. 36.5-m and 60-m sprint times for aquatic plyometric training (APT), land plyometric training (LPT) and control (CON) groups before and after 8 weeks training.

^{*} Significant difference from the pretraining

^{\$} Significant difference with control group

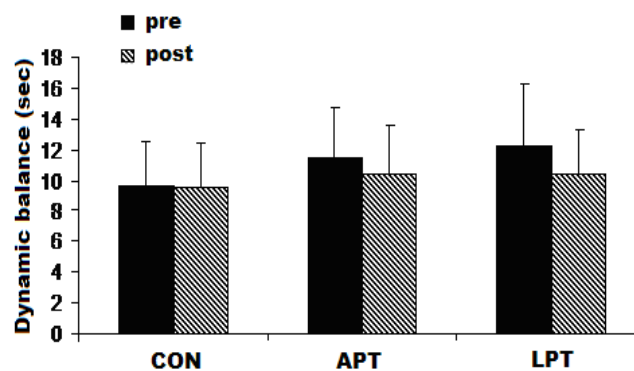


Figure 3. Dynamic balance performance for aquatic plyometric training (APT), land plyometric training (LPT) and control (CON) groups before and after 8 weeks training.

DISCUSSION

The present study examined the effect of 8 weeks of aquatic and land plyometric training on strength, sprint, and balance performance. The results observed that APT improved better than LPT in strength and sprint. Whereas, the LPT group indicated better improvement than APT group in dynamic balance. In this study, maximal strength as measured by 1RM leg press was improved more by APT than by LPT; however, there was no significant difference between APT and LPT groups. A numerous studies reported that plyometric training, weight training and complex training can improve of strength performance (Wilson et al., 1993; Bobbert, 1990; Adams et al., 1992). The reasons of increase strength performance by weight training and complex training can be the type of plyometric and weight training exercises used and or the training stimulus. To our knowledge, a little study has addressed the effects of APT on strength performance. Robinson et al. (2004) examined the effects of 8-week of aquatic and land plyometric training on peak torque production by isokinetic strength testing. Subjects were thirty one collage age women with 20.5 years age and 5.5 years sport experience. Subjects performed in a swimming pool at the depth of 4 to 4.5 feet of water; 3 times per week for 8 weeks and 50 min with the minimum 360 reps and maximum 630 reps. They reported that both groups improved peak torque production. This finding is in line with our study. However, there were difference testing procedures, but the results of increase strength were similar. The reasons for this similarity can be depth of water, volume, frequency, training period and total workload was equated between studies. Also, sex difference cannot cause gains different results; therefore, we can say that no difference existed between male and female to increase strength by plyometric training. The reasons for this similarity are not clear. Martel et al. (2005) compared the combination of APT and volleyball training with traditional volleyball training. Subjects were nineteen female volleyball players with 15 years age and ≥ 2 yr sport experience. Both the APT and CON groups demonstrated significant improvements after the 6-wk study; however, the APT group had a significantly larger increase than the CON group for torque production in the during maximal knee-extension exercise. Our study is in line with above study. With attention to, differences strength tests, sex, age, and training period, the results was similar. The reason of similarity finding can be volleyball training and very young subjects to response the training stimulus because, volleyball training can cause SSC stimulus and accordingly, increase in maximum muscular strength. Shiran et al. (2008) reported that 5-week of APT and LPT improved leg muscle strength in male wrestlers. Our finding is similar to this study, but in our study was no significant difference in leg muscle strength. There was different testing procedure, leg press as compared with squat. Electromyographic analysis demonstrates that during the leg press hamstring co-activation is significantly reduced compared to the squat exercise (Wilk et al., 1996). Therefore, different tests are important to measure the muscular strength. It seems aquatic and land plyometrics cause a tangible increase in the recruitment of motor units of agonist muscles and hence, improve the strength. Also, one may speculate that the muscle force stimulus experienced by previously physically active or moderately trained individuals during plyometric training can be effective for maximal strength development. This suggests that plyometric training with additional loads might increase strength. Aquatic setting can provide resistance to movement, stimulus and additional muscle activation to overcome the resistance, and consequently, muscular strength improvement.

The results of this investigation suggested that plyometric training in water and land can improve sprint performance. Several studies have suggested that plyometric training may enhance sprint ability, because the use of stretch-shortening cycles during plyometrics performance has been shown to have a significant relationship to 30-m and 40-m sprint times (Hennessy & Kilty, 2001; Nesser et al., 1996). These findings are in line with demonstrated that a plyometric intervention program resulted in improvements in 40-m sprint times (Rimmer & Sleivert, 2000). In addition, the results are in line with those studies, which found

significant changes after 7 weeks (twice a week) plyometric and weight training in professional soccer players (Rønnestad et al., 2008). Saez Saez de Villarreal et al. (2008) reported that 7 weeks plyometric training with difference frequency (420 DJs, 840 DJs, and 1680 DJs) in male students subjects can significantly improve in sprint ability. Although our plyometric training protocol was horizontal and vertical drills, whereas above studies using depth jumps, it did not result in sprint performance difference. In contrast to the results of the present study Reymont et al. (2007) found that plyometric training cannot induce significant reduce in 40-yard dash times. The reasons of this difference can be very low frequency, volume and training period. To the authors' knowledge, a limited number of studies have attempted to an effective of APT on sprint performance. In agreement with our results Robinson et al. (2004) and Shiran et al. (2008) reported a little improvement in sprint times by using the APT and LPT in participants. Also, this finding is in accordance with Ratamess et al. (2007) demonstrated that 10 weeks of combined resistance and sprint/plyometric training with the Meridian Elyte shoe in women causes an effective of enhancing 60-m sprint. The combined resistance and sprint/plyometric training can be the reason of sprint improvement, by facilitates the neuromuscular system into making a more rapid transition from eccentric to concentric contraction. Biomechanical analyses of sprinting have shown that sprints greater than 50 m may depend upon elasticity of the plantar flexor muscles to a greater extent than do shorter sprints, which consist mostly of acceleration. Sprints of at least 100 m consist of 3 phases: acceleration, constant velocity (or maximum speed), and deceleration. The acceleration phase is highly dependent upon reaction time and the athlete's ability to generate force and power during propulsion. During the constant-velocity phase, explosive power and efficiency of movement are critical up to the point of the deceleration phase, in which the attainment of maximal speed may rely greatly upon elasticity of the plantar flexor muscles (Mero et al., 1992). The results of this study observed that LPT made greater improvements than APT on dynamic balance test. There is a little information about the effect of plyometric training on balance. The results of the present study are in line with Myer et al. (2006) and Twist et al. (2008) reported plyometric training can improve balance performance in adults and female. In this study APT cannot improve dynamic balance better than LPT, because an aquatic setting can provide a safer environment and reduce weight bearing stress on the legs in which reduce impact on the joints and consequently, proprioceptors cannot be used property.

We recommend that future studies consider to different sport disciplines and increase training period in male and female athletes.

CONCLUSIONS

The results of the present study indicate that the 8-week of aquatic and land plyometric training in young basketball players can enhance the strength, sprint and balance performance. However, plyometric exercise could have a major disadvantage: particularly, an enhanced risk of injuries caused by external forces acting upon a joint that every moment exceed the structural integrity of the bones, muscles, ligament and tendon. The APT can provide a proper environment for improve performance with lower risk of injuries in muscles, bones and joints.

REFERENCES

1. ADAMS K, O'SHEA JP, O'SHEA KL, CLIMSTEIN M. The effect of six weeks of squat, plyometrics and squat-plyometric training on power production. *Journal of Applied Sport Science Research*. 1996; 6:36-41. [[Full Text](#)] [[Back to text](#)]
2. ALMEIDA SA, WILLIAMS KM, SHAFFER RA, BRODINE SK. Epidemiological patterns of musculoskeletal injuries physical training. *Medicine & Science in Sports & Exercise*. 1999; 31:1176-1182. [[Abstract](#)] [[Back to text](#)]
3. ASMUSSEN E. Apparent efficiency and storage of elastic energy in skeletal muscles in man. *Acta Physiologica Scandinavica*. 1974; 92:537-545. doi:10.1111/j.1748-1716.1974.tb05776.x [[Back to text](#)]
4. BOBBERT M. Drop jumping as a training method for jumping ability. *Sports Medicine*. 1990; 9:7-22. [[Abstract](#)] [[Back to text](#)]
5. BOSCO C, KOMI PV, PULLI M, PITTERA C, MONTONEV H. Considerations of the training of elastic potential of human skeletal muscle. *Journal of Volleyball Technique*. 1982; 1:75-80. [[Back to text](#)]
6. GEHRI DJ, RICARD MD, KLEINER DM, KIRKENDALL DT. A comparison of plyometric training techniques for improving vertical jump ability and energy production. *Journal of Strength and Conditioning Research*. 1998; 12:85-89. [[Full text](#)] [[Back to text](#)]
7. GRANTHAM N. Plyometrics and sports injuries-spinal shrinkage, patellar tendinitis, lower limbs injuries, heel-pad bruising, shin splints and stress fractures. *Sports Injury Bulletin*. 2006. [[Full text](#)] [[Back to text](#)]
8. HARRISON AJ, GAFFNEY S. Motor development and gender effects on stretching-shortening cycle performance. *Journal of Science & Medicine in Sports*. 2001; 4:406-415. [[Abstract](#)] [[Back to text](#)]
9. HENNESSY L, KILTY J. Relationship of the stretch-shortening cycle to spring performance in trained female athletes. *Journal of Strength and Conditioning Research*. 2001; 15:326-331. [[Abstract](#)] [[Back to text](#)]
10. HEWETT TE, STROUPE AL, NANCE TA, NOYES FR. Plyometric training in female athletes. *American Journal of Sports Medicine*. 1996; 24:765-773. doi:10.1177/036354659602400611 [[Back to text](#)]
11. IMPELLIZZERI FM, RAMPININI E, CASTAGNA C, MARTINO F, FIORINI S, WISLOFF U. Effect of plyometric training on sand versus grass on muscle soreness and jumping and sprinting ability in soccer players. *British Journal of Sports & Medicine*. 2008; 42:42-46. [[Abstract](#)] [[Back to text](#)]
12. JAMURTAS AZ, FATOUROS LG, BUCKENMEYER P, KIKKJNIDIS E, TAZILDARIS K, KAMBAS A, KYRIAZIS G. Effects of plyometric exercise on muscle soreness and plasma creatine kinase levels and its comparison with eccentric and concentric exercise. *Journal of Strength and Conditioning Research*. 2000; 14:68-74. [[Back to text](#)]
13. KANEKO M, FUCHIMOTO T, TOJI H, SUEI K. Training effect of different loads on the force velocity relationship and mechanical power output in human muscle. *Scandinavia Journal of Sports Science*. 1983; 5:50-55. [[Back to text](#)]
14. MAFFIULETTI NA, DUGNANI S, FOLZ M, DI PIERNO E. Effects of combined electro stimulation and plyometric training on vertical jump height. *Medicine & Science in Sports & Exercise*. 2002; 34:1638-1644. [[Abstract](#)] [[Back to text](#)]
15. MARTEL GF, HARMER ML, LOGAN JM, PARKER CB. Aquatic plyometric training increases vertical jump in female volleyball players. *Medicine & Science in Sports & Exercise*. 2005; 37:1814-1819. [[Abstract](#)] [[Back to text](#)]

16. MATAVULJ D, KUKOLJ M, UGARKOVIC D, TIHANYI J, JARIC S. Effects of plyometric training on jumping performance in junior basketball players. *Journal of Sports Medicine and Physical Fitness*. 2001; 41:159-164. [[Abstract](#)] [[Back to text](#)]
17. MCBRIDE JM, TRIPLETT-MCBRIDE T, DAVIDE A, NEWTON RU. The effect of heavy vs. light load jump squats on the development of strength, power, and speed. *Journal of Strength and Conditioning Research*. 2002; 16:75-82. [[Abstract](#)] [[Back to text](#)]
18. MERO A, KOMI PV, GREGOR RJ. Biomechanics of sprint running: A review. *Sports Medicine*. 1992; 13:376-392. [[Abstract](#)] [[Back to text](#)]
19. MILLER MG, BERRY DC, BULLARD S, GILDERS R. Comparisons of land based and aquatic-based plyometric programs during an 8-week training period. *Journal of Sports Rehabilitation*. 2002; 11:268-283. [[Back to text](#)]
20. MIYAMA M, NOSAKA K. Influence of surface on muscle damage and soreness induced by consecutive drop jumps. *Journal of Strength and Conditioning Research*. 2004; 18:206-221. [[Abstract](#)] [[Back to text](#)]
21. MYER GD, FORD KR, PALUMBO JP, HEWETT TE. Neuromuscular training improves performance and lower-extremity biomechanics in female athletes. *Journal of Strength and Conditioning Research*. 2005; 19:51-60. [[Abstract](#)] [[Back to text](#)]
22. MYKLEBUST G, ENGBRETSSEN L, BRAEKKEN IH, SKJOLBERG A, OLSEN OE, BAHR R. Prevention of anterior cruciate ligament injuries in female team handball players: A prospective intervention study over three seasons. *Clinical Journal of Sports Medicine*. 2003; 13:71-78. [[Abstract](#)] [[Back to text](#)]
23. NESSER TW, LATIN RW, BERG K, PRENTICE E. Physiological determinants of 40-meter sprint performance in young male athletes. *Journal of Strength and Conditioning Research*. 1996; 10:263-267. [[Back to text](#)]
24. PAUL E, JEFFRY AP, MATHEW WH, JOHN PT, MICHAEL JC, ROBERT HL. Effects of plyometric training and recovery on vertical jump performance and anaerobic power. *Journal of Strength and Conditioning Research*. 2003; 17:704-709. [[Abstract](#)] [[Back to text](#)]
25. RATAMESS NA, KRAEMER WJ, VOLEK JS, FRENCH DN, RUBIN MR, GOMEZ AL, NEWTON RU, MARESH CM. The effects of ten weeks of resistance and combined plyometric/sprint training with the meridian elyte athletic shoe on muscular performance in women. *Journal of Strength and conditioning research*. 2007; 21:882-886. [[Abstract](#)] [[Back to text](#)]
26. REYMENT CM, BONES ME, LUNDQUIST JC, DALLAK LC, JANOT JM. Effects of a four weeks plyometric training program on measurement of power in male collegiate hockey players. *Medicine & Science in Sports & Exercise*. 2007; 39:210. [[Full text](#)] [[Back to text](#)]
27. RIMMER E, SLEIVERT G. Effects of a plyometric intervention program on sprint performance. *Journal of Strength and conditioning research*. 2000; 14:295-301. [[Abstract](#)] [[Back to text](#)]
28. ROBINSON LE, DÉCOR ST, MERRICK MA, BUCKWORTH J. The effects of land vs. aquatic plyometrics on power, torque, velocity, and muscle soreness in women. *Journal of Strength and Conditioning Research*. 2004; 18:84-91. [[Abstract](#)] [[Back to text](#)]
29. RONNESTAD BR, KVAMME NH, SUNDE A, RAASTAD T. Short-term effects of strength and plyometric training on sprint and jump performance in professional soccer players. *Journal of Strength and Conditioning Research*. 2008; 22:773-780. [[Abstract](#)] [[Back to text](#)]
30. SAEZ-SAEZ DE VILLARREAL E, GONZALEZ-BADILLO JJ, IZQUIERDO M. Low and moderate plyometric training frequency produce greater jumping and sprinting gains compared with high frequency. *Journal of Strength and Conditioning Research*. 2008; 22:715-725. [[Abstract](#)] [[Back to text](#)]

31. SAEZ-SAEZ DE VILLARREAL E, REQUENA B, NEWTON RU. Does plyometric training improve strength performance? A meta-analysis. *Journal of Science and Medicine in Sport*. 2010; 13(5):513-22. [[Abstract](#)] [[Back to text](#)]
32. SHIRAN MY, KORDI MR, ZIAEE V, RAVASI AA, MANSOURNIA MA. The effect of aquatic and land plyometric training on physical performance and muscular enzymes in male wrestlers. *Research Journal of Biological Sciences*. 2008; 3:457-461. [[Abstract](#)] [[Back to text](#)]
33. STEMM JD, JACOBSEN BH. Comparison of land and aquatic based plyometric training on vertical jump. *Journal of Strength and Conditioning Research*. 2007; 21:568-571. [[Abstract](#)] [[Back to text](#)]
34. STONE M, OBRYANT H. *Weight Training: A Scientific Approach*. Minneapolis: Burgess; 1986. [[Back to text](#)]
35. TURNER AM, OWINGS M, SCHWANE JA. Improvement in running economy after 6 weeks of plyometric training. *Journal of Strength and Conditioning Research*. 2003; 17:60-67. [[Abstract](#)] [[Back to text](#)]
36. TWIST G, GLEESON N, ESTON R. The effects of plyometric exercise on unilateral balance performance. *Journal of sports sciences*. 2008; 26:1073-1080. [[Abstract](#)] [[Back to text](#)]
37. WILK KE, ESCAMILLA RF, FLEISIG GS, BARRENTINE SW, ANDREWS JR, BOYD ML. A comparison of tibiofemoral joint forces and electromyographic activity during open and closed kinetic chain exercises. *American Journal of Sports Medicine*. 1996; 24:518-527. [[Abstract](#)] [[Back to text](#)]
38. WILSON GJ, MURPHY AJ, GIORGI A. Weight and plyometric training: effects on eccentric concentric force production. *Canadian Journal of Applied Physiology*. 1996; 21:301-315. [[Abstract](#)] [[Back to text](#)]
39. WILSON GJ, NEWTON RU, MURPHY AJ, HUMPHRIES BJ. The optimal training load for the development of dynamic athletic performance. *Medicine & Science in Sports & Exercise*. 1993; 25:1279-1286. [[Abstract](#)] [[Back to text](#)]