



Journal of Human Sport and Exercise

E-ISSN: 1988-5202

jhse@ua.es

Universidad de Alicante

España

NAPOLITANO, SALVATORE; TURSI, DANIELA; RAIOLA, GAETANO

Water polo women's pattern tactical experience of an italian team

Journal of Human Sport and Exercise, vol. 8, núm. 3, abril, 2013, pp. 5660-5670

Universidad de Alicante

Alicante, España

Available in: <http://www.redalyc.org/articulo.oa?id=301028375020>

- How to cite
- Complete issue
- More information about this article
- Journal's homepage in redalyc.org

redalyc.org

Scientific Information System

Network of Scientific Journals from Latin America, the Caribbean, Spain and Portugal

Non-profit academic project, developed under the open access initiative


Water polo women's pattern tactical experience of an italian team

SALVATORE NAPOLITANO , DANIELA TURSI, GAETANO RAIOLA

Department of Human, Philosophical and Education Sciences (DISUFF) University of Salerno, Italy

ABSTRACT

Napolitano S, Tursi D, Raiola G. Water polo women's pattern tactical experience of an italian team. *J. Hum. Sport Exerc.* Vol.8, No. Proc3, pp. S660-S670, 2013. In water polo lacks a codified methodology for tactics training, which is thus only left to coach's discretion. Nine women water polo matches, during season 2011/2012 (Italian female Serie A1), have been analyzed by a water polo coach, helped by a statistician and a performance analyst. Purpose of the analysis process was to identify single events during the matches, to examine the tactical pattern implemented in this events, to obtain by the coach an evaluation on tactical pattern compliance and then to put this compliance in relation to event's outcome. Aim of the work is to verify the efficacy of different attack patterns, when they were well-performed, in order to create a codified methodology for teaching water polo through tactics. The research approach is integrated and consists of 3 distinct methods: case study (9 matches of the Italian Serie A1 Women's Championship, season 2011/2012, played by the Volturino sc) for the analysis of matches, action research method for coach contribution, and theoretical-argumentative method to deduce a theoretical framework in which define the data processing. The research team examined matches with Dartfish TeamPro, isolating single keyframes relative to attack events, identifying the implemented attack pattern, then the coach expressed an evaluation on attack pattern compliance. The results showed a general efficacy of tactical patterns (when they are well performed), but showed significant differences within correlation coefficients of single patterns, confirming the need for developing a common methodology for teaching water polo through tactics. **Key words:** VIDEOANALYSIS, WATER POLO TACTIS, PERFORMANCES.

 **Corresponding author.** Salvatore Napolitano, Via Achille D'Orsi 13, Napoli, Italy.

E-mail: salvatorenapolitano1@alice.it

Performance Analysis Workshop, 2 - 5 April 2013, Alicante, Spain

JOURNAL OF HUMAN SPORT & EXERCISE ISSN 1988-5202

© Faculty of Education. University of Alicante

doi:10.4100/jhse.2013.8.Proc3.12

INTRODUCTION

This pilot work represents an attempt to develop methods and consequential tools to analyze, and then train, tactical water polo side, knowing that

“the coaches of team sports analyze matches and performances of team and opposing teams to get useful data in coaching” (Hughes & Franks, 2008) and that,

“currently, the process of training, its organization, and teaching methodology need more knowledge on the qualitative aspects of sports performance (Schmidt & Wrisberg, 2008)”.

Nine women water polo matches, during season 2011/2012 (Italian Serie A1), have been analyzed by a water polo coach, helped by a statistician and a performance analyst.

Purpose of the analysis process was:

- to identify single events during the matches,
- to examine the tactical patterns implemented in these events,
- to obtain by the coach an evaluation on tactical pattern compliance and then
- to put this compliance in relation to event's outcome.

Aim of the work is to verify the efficacy of different attack patterns, when they were well-performed, in order to create a codified methodology for teaching water polo through tactics. The data, collected via Dartfish TeamPro Software, were analyzed through a “Water polo Tactics Analyzer” software, developed as a web-based application at University of Salerno and released under GPL license, which returned basic descriptive statistics and the correlation coefficient of each pattern with events outcomes.

The results show a positive and statistically significant correlation coefficient between tactical compliance and events outcome, and highlight the need for developing a common methodology for teaching water polo through tactics, confirming once again that

“the practical value of performance analysis is that well-chosen performance indicators highlight good and bad techniques or team performances (Hughes)”.

MATERIAL AND METHODS

The research approach is integrated and consists of 3 distinct methods:

- case study (9 matches of the Italian Serie A1 Women's Championship, season 2011/2012, played by the Volturno s.c.) for the analysis of matches,
- action research method for coach contribution,
- and theoretical-argumentative method to deduce a theoretical framework in which define the data processing.

Participants

Team Volturno S.C. (9 matches of the Italian Serie A1 Women's Championship, season 2011/2012).

Procedures

The survey of data is entrusted to performance analysis, carried out with the help of a water polo coach, a statistician and a performance analyst.

The assessment of compliance for the tactical patterns is entrusted to the coach, on the basis of the video analysis-aided confrontation of attack pattern design against attack pattern effectively implemented during match. The research team examined matches with Dartfish Team Pro, isolating single key frames relative to attack events, identifying the implemented attack pattern, then the coach expressed an evaluation on attack pattern compliance.



Figure 1. Confrontation between pattern design and effectively implemented pattern during match for attack pattern named "schema1"

A spreadsheet containing, for each row, the match id, the event id, the attack pattern id, the coach's evaluation (compliant/non compliant) and the event outcome (goal / non goal) was filled.

This data sheet is processed through the "water polo Tactics analyzer software", which produces basic descriptive statistics and the correlation coefficient of each well-implemented attack pattern with events outcomes. In total, 7 attack patterns on 73 events during 9 matches were analyzed. The analyzer software output is discussed by the research team, with consciousness of internal validity, allowed by action research method, of this kind of qualitative analysis.

Materials

Two cameras to film the games

One laptop for analyze end prepare video lessons to show by projector to players during all meetings.

Kinovea software was used for select most important part of videos and select the frames.

RESULTS

An evaluation table was constructed by combining, for each single event, the Boolean evaluation of the coach on the compliance of patterns with the event final outcome.

Here are reported:

- Confrontations of pattern design with Dartfish screenshot of pattern implemented during game;
- Basic descriptive statistics (occurrence of single patterns on events total, occurrence of "well-performed pattern" on events total, etc...);



Figure 2. Starting grid




Figure 3. Design of pattern named «schema1» Pattern «schema1» Screenshot




Figure 4. Design of pattern named «schema2» Pattern «schema2» Screenshot




Figure 5. Design of pattern named «schema3» Pattern «schema3» Screenshot




Figure 6. Design of pattern named «schema4» Pattern «schema4» Screenshot




Figure 7. Design of pattern named «schema6» Pattern «schema6» Screenshot




Figure 8. Design of pattern named «schema7» Pattern «schema7» Screenshot



Figure 9. Pattern «schema 1-2» Screenshot

Table 1. Patterns occurrence - 7 attack patterns on 73 events during 9 matches.

Pattern	Occurrence	Compliant Occurrence	Goals
Schema_1	15	10	6
schema_2	6	3	3
schema_3	8	3	2
schema_4	8	4	3
schema_7	25	21	13
schema_1.2	7	5	1
schema_6	4	4	2

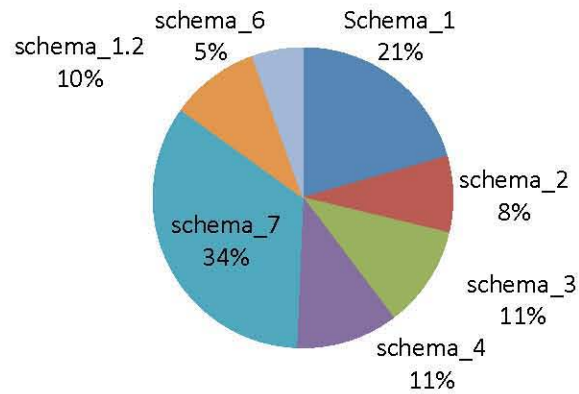


Figure 10. Patterns occurrences – 7 attack patterns

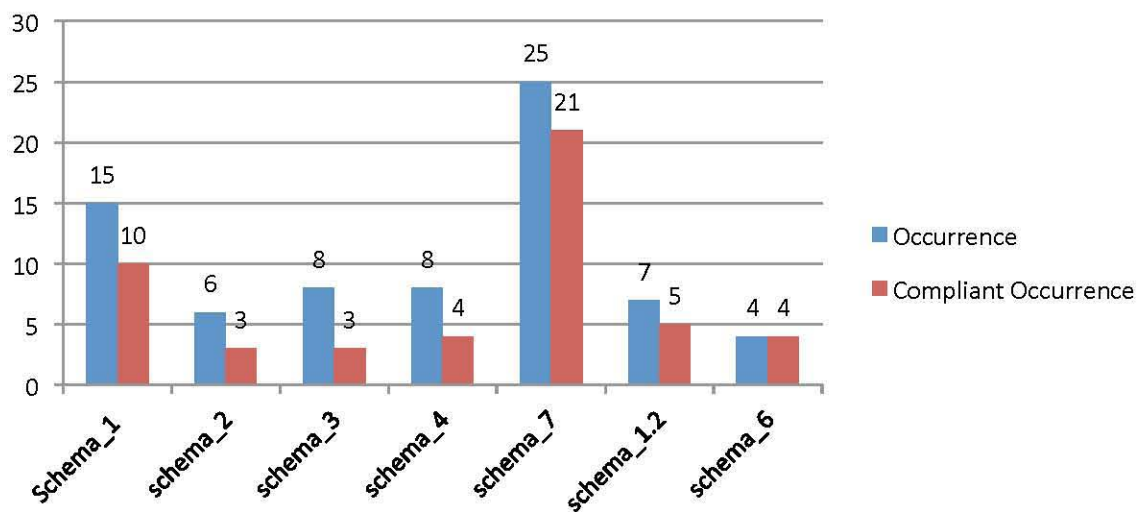


Figure 11. Well performance patterns occurrence

Tables 2. Schema 1

Match	Total occurrence	Well performed	goals
volturno vs orizzonte ct	2	1	0
volturno vs fiorentina fi	0	0	0
volturno vs ortiga sr	3	2	1
volturno vs firenze pn	2	2	2
volturno vs padova	1	0	0
volturno vs messina	1	1	1
volturno vs imperia	2	1	1
volturno vs pro recco	2	2	0
volturno vs bologna	2	1	1

Tables 3. Schema 2

Match	Total occurrence	Well-performed	goals
volturmo vs orizzonte ct	2	1	1
volturmo vs fiorentina fi	2	1	1
volturmo vs ortiga sr	0	0	0
volturmo vs firenze pn	0	0	0
volturmo vs padova	0	0	0
volturmo vs messina	0	0	0
volturmo vs imperia	0	0	0
volturmo vs pro recco	0	0	0
volturmo vs bologna	2	1	1

Tables 4. Schema 3

Match	Total occurrence	Well performed	goals
volturmo vs orizzonte ct	1	1	1
volturmo vs fiorentina fi	1	1	1
volturmo vs ortiga sr	0	0	0
volturmo vs firenze pn	1	0	0
volturmo vs padova	1	0	0
volturmo vs messina	3	1	0
volturmo vs imperia	0	0	0
volturmo vs pro recco	0	0	0
volturmo vs bologna	1	0	0

Table 5. Summary Table

Pattern	stderr	correlation (well performed patterns /goals)
schema_1	0.43678760300431	0.76332253361379
schema_2	0	1
schema_3	0.30860669992418	0.75592894601845
schema_4	0.11624763874382	0.98810492932246
schema_7	0.54916964736528	0.22360679774998
schema_1.2	0.34684398780965	0.22941573387056
schema_6	0.37796447300923	0.5976143046672

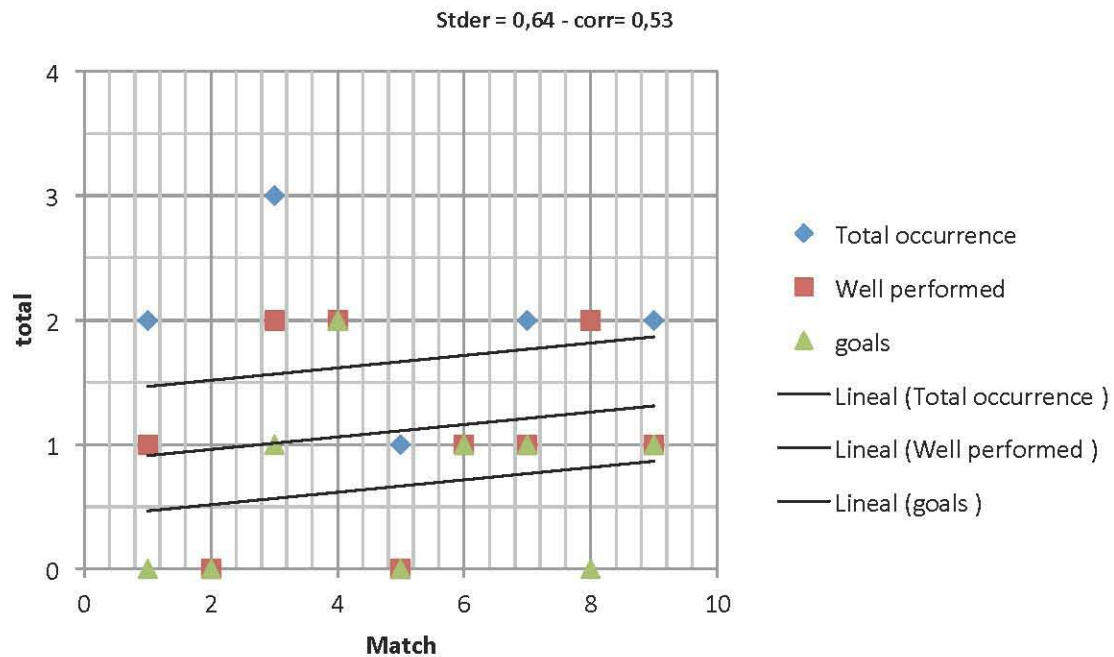


Figure 12. Linear regression schema 1

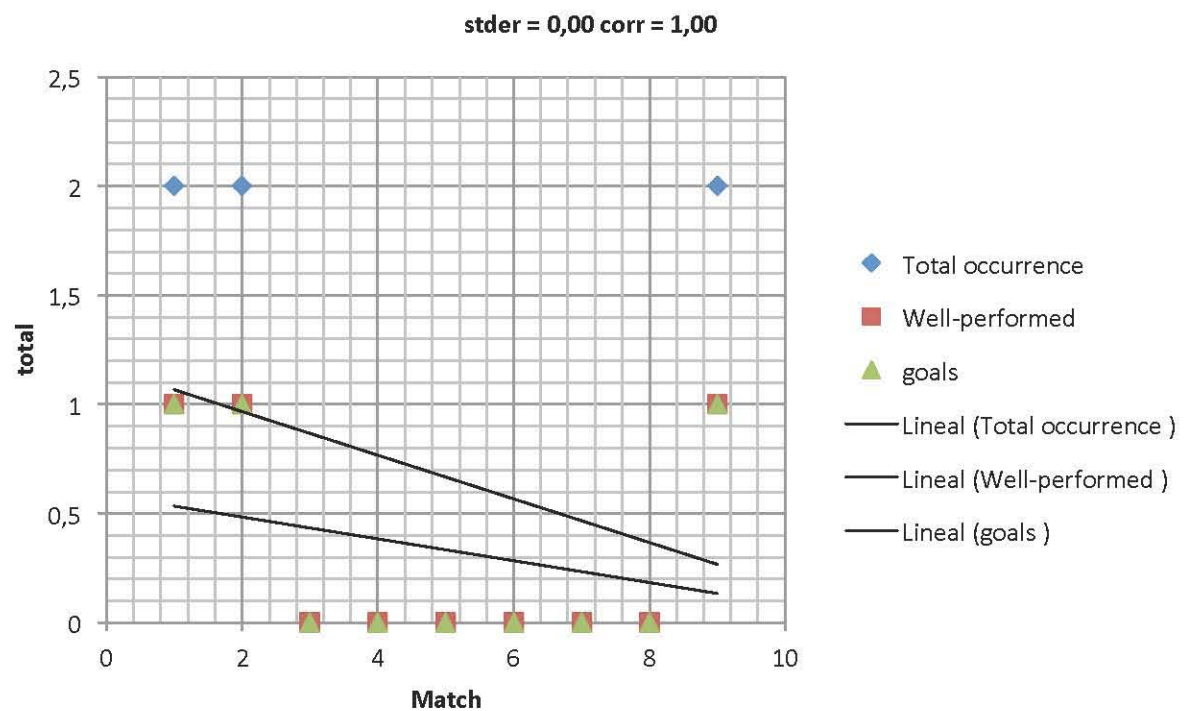


Figure 13. Linear regression schema 2

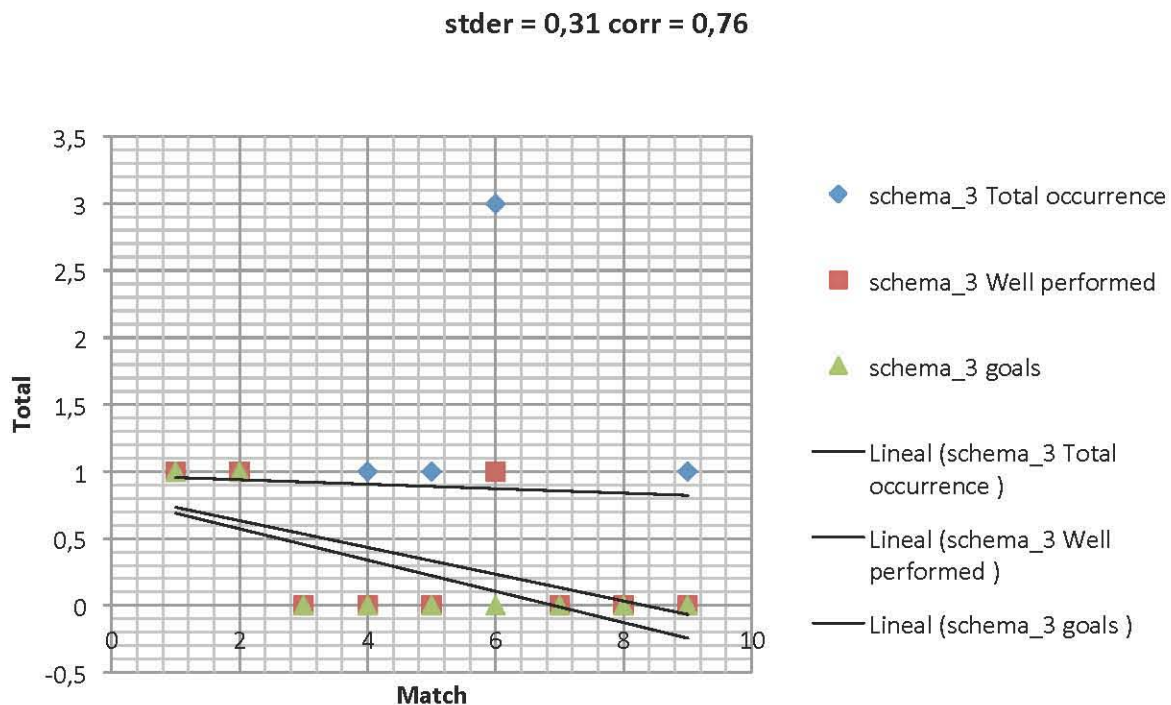


Figure 14. Linear regression schema 3

CONCLUSIONS

The results showed a general efficacy of tactical patterns (when they are well performed), but showed significant differences within correlation coefficients of single patterns, knowing that

“the correlation coefficient indicates magnitude or amount of a relationship and the direction of relationship” [Morrow, Jackson].

A more consistent data base is needed, in order to establish direct, evident and general relationship between so calculated coefficient and pattern efficacy, and the research team is conscious of internal validity of this kind of qualitative analysis, which can't extend, without adjustments, to other teams.

Although, analysis results represents a tool for the coach, in order to better train team in next season, which were an aim of action research, and showed a general trend on tactical pattern efficacy, which will be deeply investigated in future works.

REFERENCES

1. HUGHES M, FRANKS I. The essentials of performance analysis: an introduction. Taylor & Francis e-Library, 2007.
2. HUGHES M. Notational analysis – a mathematical perspective. *Int J Perform Anal Sport*. 2004; 4(2):97-139.
3. HUGHES MD, FRANKS I. Notational Analysis of Sport: Systems for Better Coaching and Performance in Sport. Routledge, 2008.

4. RAIOLA G, DI TORE A. Applied Regression Analysis: study about the incidence of communication skills on the results of volleyball matches over a full season in Scientific Report Series Physical Education And Sport 1/2011. Pitesti: Romania, 2011.
5. SCHMIDT R, WRISBERG C. Motor learning and Performance. Human Kinetics, 2008.