



Revista Mexicana de Biodiversidad

ISSN: 1870-3453

[falvarez@ib.unam.mx](mailto:falvarez@ib.unam.mx)

Universidad Nacional Autónoma de  
México  
México

López-Fuerte, Francisco Omar; Siqueiros-Beltrones, David A.; Yabur, Ricardo  
First record of benthic diatoms (Bacillariophyceae and Fragilariophyceae) from Isla  
Guadalupe, Baja California, Mexico  
Revista Mexicana de Biodiversidad, vol. 86, núm. 2, 2015, pp. 281-292  
Universidad Nacional Autónoma de México  
Distrito Federal, México

Available in: <http://www.redalyc.org/articulo.oa?id=42539890029>

- How to cite
- Complete issue
- More information about this article
- Journal's homepage in [redalyc.org](http://redalyc.org)

[redalyc.org](http://redalyc.org)

Scientific Information System

Network of Scientific Journals from Latin America, the Caribbean, Spain and Portugal

Non-profit academic project, developed under the open access initiative



Taxonomy and systematics

## First record of benthic diatoms (Bacillariophyceae and Fragilariophyceae) from Isla Guadalupe, Baja California, Mexico

*Primer registro de diatomeas bentónicas (Bacillariophyceae y Fragilariophyceae) de isla Guadalupe, Baja California, México*

Francisco Omar López-Fuerte<sup>a</sup>, David A. Siqueiros-Beltrones<sup>b,\*</sup>, Ricardo Yabur<sup>c</sup>

<sup>a</sup> Laboratorio de Sistemas Arrecifales, Departamento Académico de Economía, Universidad Autónoma de Baja California Sur, Carretera al Sur, Km. 5.5, 23080 La Paz, B.C.S., Mexico

<sup>b</sup> Departamento de Plancton y Ecología Marina, Centro Interdisciplinario de Ciencias Marinas, Instituto Politécnico Nacional, Av. Instituto Politécnico Nacional s/n, Col. Playa Palo de Santa Rita, 23096 La Paz, B.C.S., Mexico

<sup>c</sup> Departamento Académico de Biología Marina, Universidad Autónoma de Baja California Sur, Carretera al Sur, Km. 5.5, 23080 La Paz, B.C.S., Mexico

Received 13 June 2014; accepted 3 December 2014

Available online 26 May 2015

### Abstract

Guadalupe Island represents a unique ecosystem. Its volcanic origin and remoteness from the Baja California peninsula have allowed for the successful establishment of its distinctive flora and fauna. However, the difficulty in accessing the island has precluded the study of its biotic communities, mainly the marine ones. Consequently, no studies on benthic or planktonic diatoms have been hitherto published. Thus, the first records of marine benthic diatom species (epiphytic, epilithic, epizoic) from Guadalupe Island in the NW Mexican Pacific are here provided. One hundred and nineteen diatom taxa belonging to the Bacillariophyceae and Fragilariophyceae were identified, including species and varieties. The former with 87 taxa was the most diverse. Thirteen taxa are new records for Mexico; photographic images of these are provided. Because this is the first study for the benthic diatoms of Isla Guadalupe, a particular bio-geographical affinity is not proposed. However, the best represented genus was *Mastogloia* which has tropical affinity, and *Cocconeis thalassiana* was also identified, a new species recently recorded for the Mexican Caribbean.

All Rights Reserved © 2015 Universidad Nacional Autónoma de México, Instituto de Biología. This is an open access item distributed under the Creative Commons CC License BY-NC-ND 4.0.

**Keywords:** Insular; Bacillariophyta; Epiphytic; Epilithic; Epizoic; Eastern Pacific

### Resumen

Isla Guadalupe es única como ecosistema; su origen volcánico y lejanía de la península de Baja California han permitido que el desarrollo evolutivo de sus distintivas flora y fauna haya sido exitoso. La dificultad para acceder a la isla es causa de que algunas comunidades, principalmente marinas, no hayan sido estudiadas aún. Consecuentemente, a la fecha no existía algún estudio publicado sobre diatomeas. Así, se presenta el primer registro de diatomeas bentónicas (epilíticas, epifitas y epizoicas) de isla Guadalupe en el noroeste de México. Se identificaron 119 taxa (incluyendo especies y variedades) de diatomeas pertenecientes a las clases Bacillariophyceae y Fragilariophyceae. Las primeras fueron más diversas con 87 taxa. Del total, 13 taxa son nuevos registros para México y se proveen imágenes fotográficas de ellos. Dado que se trata apenas del primer estudio para la flora de diatomeas bentónicas de isla Guadalupe, no se propone una afinidad biogeográfica. Sin embargo, uno de los géneros con mayor número de especies es de afinidad tropical, i.e., *Mastogloia* y se identificó *Cocconeis thalassiana*, una especie nueva recientemente registrada para el Caribe mexicano.

Derechos Reservados © 2015 Universidad Nacional Autónoma de México, Instituto de Biología. Este es un artículo de acceso abierto distribuido bajo los términos de la Licencia Creative Commons CC BY-NC-ND 4.0.

**Palabras clave:** Insular; Bacillariophyta; Epifitas; Epilíticas; Epizoicas; Pacífico oriental

\* Corresponding author.

E-mail address: [dsiquei@gmail.com](mailto:dsiquei@gmail.com) (D.A. Siqueiros-Beltrones).

Peer Review under the responsibility of Universidad Nacional Autónoma de México.

<http://dx.doi.org/10.1016/j.rmb.2015.04.016>

1870-3453/All Rights Reserved © 2015 Universidad Nacional Autónoma de México, Instituto de Biología. This is an open access item distributed under the Creative Commons CC License BY-NC-ND 4.0.

## Introduction

Isla Guadalupe is a natural reserve that represents a unique ecosystem as other Mexican islands. Its volcanic origin and distance from the Baja California peninsula have allowed for a successful evolutionary development of both its particular land and marine flora and fauna, as can be inferred by the high number of cases of endemism recorded (Aguirre-Muñoz et al., 2003; García-Gutiérrez et al., 2005). However, studies on biodiversity, particularly of marine life, are lacking for Isla Guadalupe, mainly because of the difficulty to access the island. The available studies on marine flora of Isla Guadalupe date back to the late 1800s and were published by Setchell and Gardner (1930) in a list that included 90 species of macroalgae. The last review of the macroalgae of Isla Guadalupe was carried out by Stewart and Stewart (1984) and included 212 species, with 24 new records. Both studies recorded a large number of genera of subtropical affinity, indicating that the marine flora in the island is more characteristic of a subtropical than a temperate environment.

The difficulty in accessing an area such as Isla Guadalupe to carry out scientific research is the main cause that many marine communities are yet to be studied, even in their most basic aspects such as species composition. Thus, no published work existed hitherto on diatoms from that area, nor planktonic or benthic forms, in spite of being the most diverse, abundant and productive algal group in marine ecosystems.

In general, studies on benthic diatoms from the Mexican NW are scarce, and these are related either with their role in the feeding habits of abalone (*Haliotis* spp.) and grazing intertidal molluscs (Siqueiros-Beltrones & Valenzuela-Romero, 2004), or the structure of epiphytic forms assemblages found on macroalgae and marine plants (Argumedo-Hernández & Siqueiros-Beltrones, 2008; Siqueiros-Beltrones, Serviere-Zaragoza, & Argumedo-Hernández, 2002). Another study

describes assemblages of epipelagic diatoms characteristic of mangrove environments (López-Fuerte, Siqueiros-Beltrones, & Navarro, 2010).

In this study we begin the construction of a taxonomic basis that serves for monitoring and assessing the environmental health of any ecosystem, and provide the first floristic account of benthic diatoms from Isla Guadalupe.

## Materials and methods

Isla Guadalupe is located in the Mexican Pacific Ocean approximately 256 km off the coast of the Baja California peninsula at 29° N, 118° W, within the Guadalupe Island Biosphere Reserve (Fig. 1). It is influenced by the California Current which is characterized by low temperature and salinity (Lynn & Simpson, 1987). Surficial water temperature ranges between 15 and 20 °C during winter and between 20 and 22 °C in summer. Its ocean volcanic nature and its remote distance from the coast confer it an abrupt topography and a unique biodiversity. The coastal zone physiography consists of loose basalts, blocks, dikes, cliffs, and few sandy beaches (Pierson, 1987).

### Sample collection

Surficial temperature, salinity and pH were measured in situ using a field multi-sensor (Horiba U10). Benthic diatoms were collected at Guadalupe Island in one sampling site on January 18, 2013. Epiphytic diatoms were scraped off from specimens of *Eisenia desmarestioides* Setchell and N.L. Gardner, 1930 (Ochrophyta; Laminariales), and *Codium latum* subsp. *palmeri* (E.Y. Dawson) P.C. Silva, 1962 (Chlorophyta; Bryopsidales), using a glass slide for each sampling. Epilithic and epizoic diatoms from the shell of the sea-snail *Megastrea undosa*

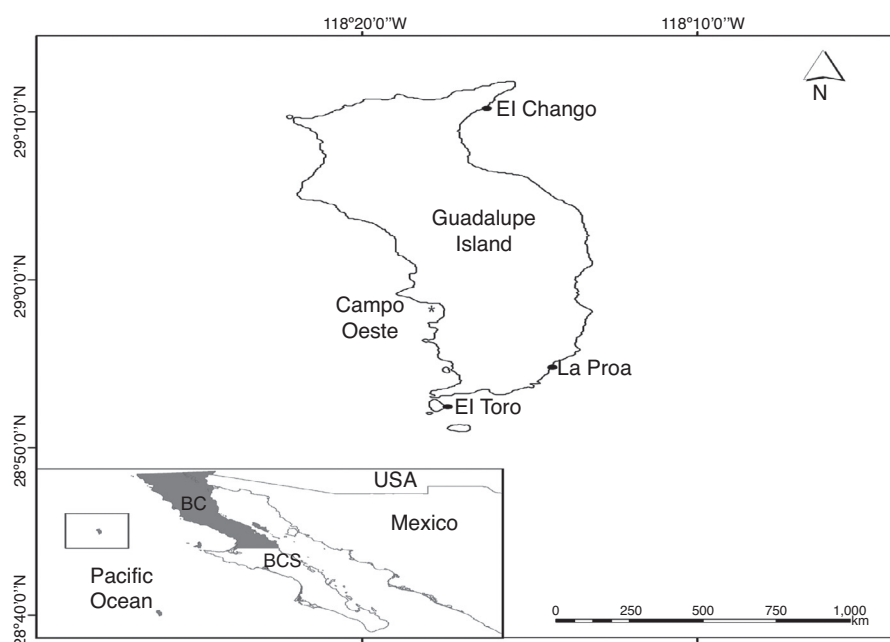



Figure 1. Location of Isla Guadalupe and sampling site.

W. Wood, 1828 were brushed off from an area of 5 cm<sup>2</sup> in each substrate using a toothbrush. Afterwards, a compound sample was formed for the site and preserved in commercial ethanol (70%); concomitant observations of fresh diatom samples were made. In order to clean the diatom frustules for identification the organic matter was oxidized with a mixture of sample, commercial ethanol and nitric acid at a 1:3:5 proportion (Siqueiros-Beltrones, 2002). The samples were then rinsed with drinking water until reaching a pH >6. From each compound

sample three permanent slides were mounted for each substrate using Zrax® (RI: 1.7) as mounting medium. All species names and authorities were revised, and in certain cases nomenclatural updates were made, confirming all of the currently accepted taxonomic names. In order to revise the taxonomic names and their synonymies, we consulted Round, Crawford, and Mann (1990) along with the data bases on [www.algaebase.org](http://www.algaebase.org) (Guiry & Guiry, 2014) and [www.marinespecies.org](http://www.marinespecies.org) (WoRMS Editorial Board, 2014). Taxonomic keys used for species identification




Figures 2–9. Iconographic sample of the diatoms observed on different coastal substrata from Isla Guadalupe. All images by Folf. Bar = 10 µm. (2) *Campylodiscus crebrecoatus* var. *speciosa*, (3) *Campylodiscus ambiguus*, (4) *Campylodiscus fastuosus*, (5) *Podocystis adriatica*, (6) *Campyloneis grevillei*, (7) *Lyrella approximata*, (8) *Mastogloia fimbriata*, (9) *Surirella fastuosa*.



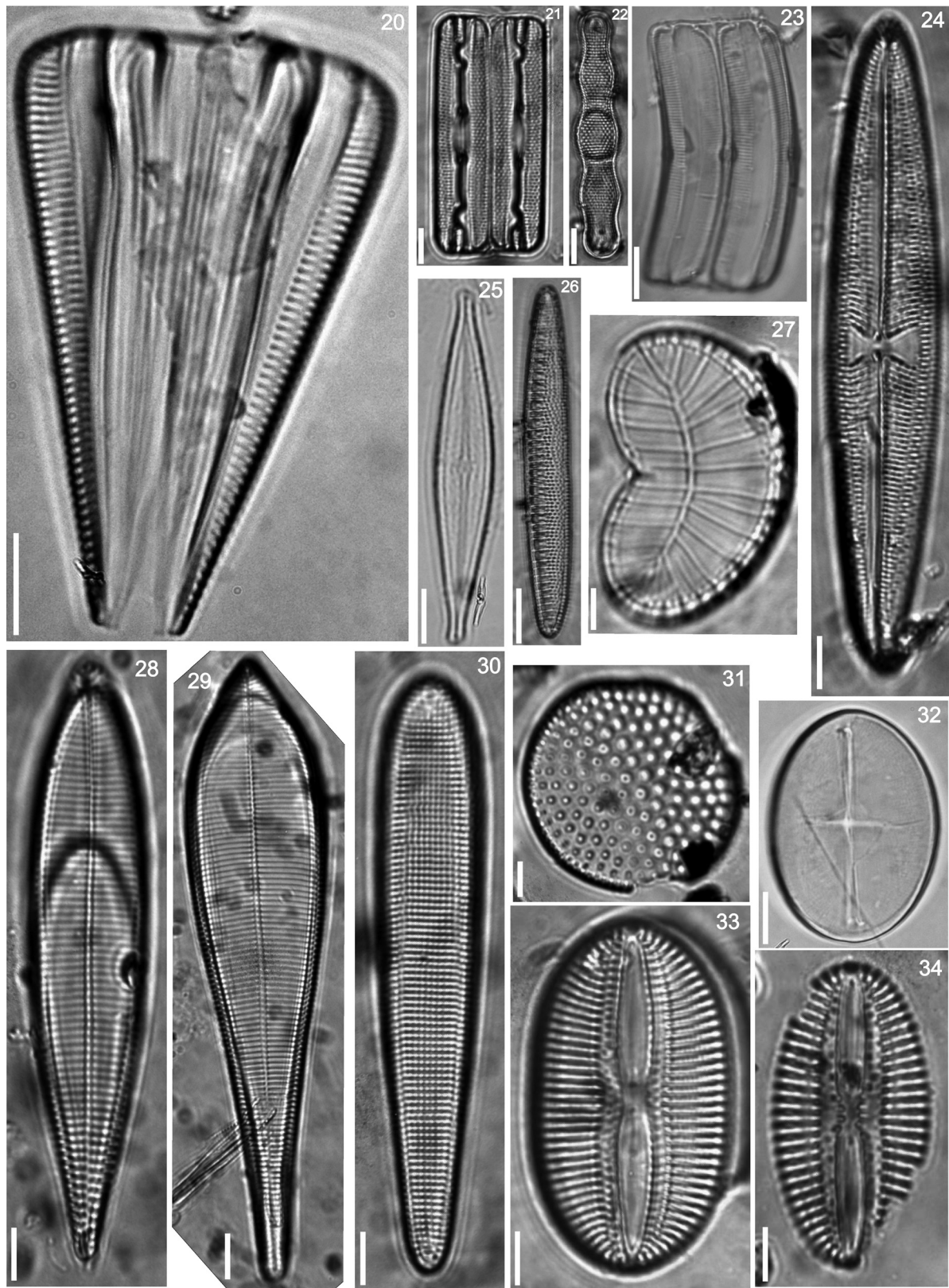
included: Schmidt et al. (1874–1959), Peragallo and Peragallo (1897–1908), Foged (1984), Witkowski, Lange-Bertalot, and Metzeltin (2000), Siqueiros-Beltrones (2002), and López-Fuerte et al. (2010). Photographic images of newly recorded taxa and others were acquired using an electronic ocular lens.

## Results

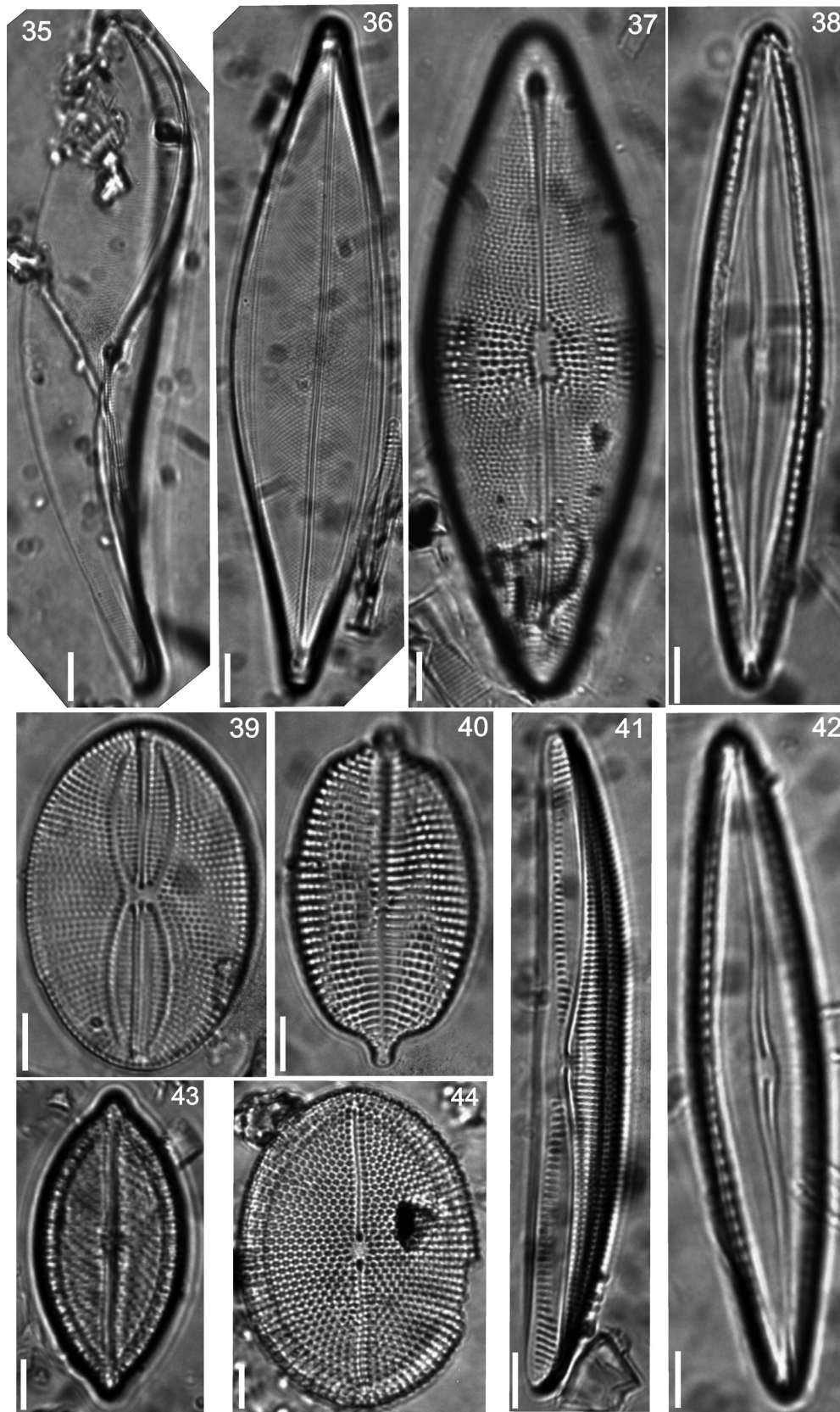
Surficial water temperature in the sampling site was measured at 17.7 °C; salinity was recorded at 38 psu, which renders the environment as polyhalobous. The measured pH was close to neutral at 7.4.



Figures 10–19. 10) Girdle view, 11) *Rhabdonema adriaticum*, 12 and 13) *Rhabdonema arcuatum*, 14) *Diploneis bombus*, 15) Girdle view, 16) *Climacosphenia moniligera*, 17) *Alveus marinus*, 18) *Amphiprora conspicua*, 19) *Gephyria media*.



Figures 20–34. (20) *Licmophora abbreviata*, (21) *Grammatophora marina*, (22) *Grammatophora undulata*, (23) *Campylopyxis garkeana*, (24) *Trachyneis aspera*, (25) *Brachysira* aff. *neoxilis*, (26) *Denticula kuetzingii*, (27) *Plagiodiscus nervatus*, (28) *Licmophora communis*, (29) *Licmophora ehrenbergii*, (30) *Limosoma squamosum*, (31) *Psammodiscus calceatus*, (32) *Cocconeis molesta* var. *crucifera*, (33) *Diploneis suborbicularis* var. *constricta*, (34) *Diploneis coffaeiformis*.



Figures 35–44. (35) *Donkinia reticulata*, (36) *Striatella unipunctata*, (37) *Parlibellus delognei*, (38 and 42) *Mastogloia ciskeiensis*, (39) *Lyrella perplexoides*, (40) *Achnanthes citronella*, (41) *Amphora proteus* var. *oculata*, (43) *Mastogloia asperuloides*, (44) *Mastogloia punctatissima*.



Floristic analysis yielded 119 taxa including species and varieties of benthic diatoms, including epiphytic, epilithic and epizoic forms (Appendix). All diatoms appear alive in the fresh mountings (Fig. 2). The class Bacillariophyceae with 87 taxa was much more diverse than the Fragilariophyceae which yielded 32 taxa. Out of the 45 identified genera, those with higher number of species were *Mastogloia* (13), *Diploneis* (11 species), *Nitzschia* (10), *Cocconeis* (9), *Grammatophora* (6) and *Licmophora* (5). These represent 46% of the species recorded in this study. In contrast, 25 genera were represented by a single species. Thirteen taxa are new records for Mexico: *Achnanthes citronella* (A. Mann) Hustedt (Fig. 40), *Amphiprora conspicua* Greville (Fig. 18), *Amphora proteus* var. *oculata* H. Peragallo (Fig. 41), *Campylodiscus ambiguus* Greville (Fig. 3), *Diploneis coffaeiformis* (Schmidt) Cleve (Fig. 34), *D. suborbicularis* var. *constricta* Hustedt (Fig. 33), *Donkinia reticulata* Norm. (Fig. 35), *Lyrella perplexoides* (Hustedt) D.G. Mann (Fig. 39), *Mastogloia asperuloides* Hustedt (Fig. 43), *M. ciskeiensis* Giffen (Figs. 38 and 42), *M. punctatissima* (Greville) Ricard (Fig. 44), *Parlibellus delognei* (Van Heurck) E. J. Cox (Fig. 37) and *Psammodiscus calceatus* T. Watanabe, T. Nagumo and J. Tanaka (Fig. 31). Only 11 taxa occurred in all three surveyed substrates. The higher number of taxa was observed on the rocky substrate (57), and the lowest on the shell of *Megastrea undosa*. On the other hand, the higher number of exclusive taxa occurred on macroalgal substrate, particularly on *Eisenia desmarestioides* with 29 taxa, which renders it as a proper substrate for diatoms, while *M. undosa* had the lowest (6) number of taxa.

## Discussion

Research on benthic marine diatoms in Mexico dates barely to the 1980s, and most studies have been carried out for the NW region. Recently, however, some have been carried out in the Mexican Caribbean area (Hernández-Almeida, Herrera-Silveira, & Merino-Virgilio, 2013; López-Fuerte, Siqueiros-Beltrones, & Hernández-Almeida, 2013; Siqueiros-Beltrones, Argumedo-Hernández, & Hernández-Almeida, 2013). Nonetheless, there are still extensive areas in the country where the most basic floristic studies on benthic diatoms are lacking and are badly needed.

Our present work falls within this category, inasmuch no research on diatoms, whether scientific or of any sort, existed for Mexican islands, in spite the fact that 1365 islands are distributed within the Mexican territory (Comité Asesor Nacional sobre el Territorio Insular Mexicano, 2012). Thus, this constitutes the first floristic list of benthic diatoms for any oceanic island located in the exclusive economic zone of Mexico, and it targets the Guadalupe Island Biosphere Reserve.

Although only three substrates were examined, the number of identified taxa is high, and over 11% are new records for the whole country. Some of the genera with a higher number of species are of tropical affinity, e.g., *Mastogloia*.

Others such as *Cocconeis thalassiana*, primarily described for the Mexican Caribbean (Romero & López-Fuerte, 2013), leads us to suggest that, as with the terrestrial flora, Isla Guadalupe does not have a diatom flora with a particular biogeographical affinity, i.e., temperate, subtropical, or tropical. Moreover, due to the distance of the island with the continent it is likely that further observations based on a more exhaustive sampling may render new records of diatom species or varieties. This, and on the basis that Isla Guadalupe is not influenced by coastal upwelling, shows a biogeographically mixed macroalgal flora that includes species from California, the Mexican tropics, and the insular Indo-Pacific, plus a conspicuous group of endemic taxa derived from the California flora. All of these are evidence of their effective isolation and the ecological divergence in a process of speciation (Dawson, 1960).

In comparison with *E. desmarestioides* that stands out as a proper substrate for diatoms with 29 exclusive taxa and the second most number of taxa overall, Siqueiros-Beltrones et al. (2002) did not find diatom epiphytes on *Eisenia arborea* Areschoug, although recent research has shown that older blades may harbor monospecific proliferations of diatoms. Along the West coast of the Baja California Peninsula, *Macrocystis pyrifera* (Linnaeus) C. Agardh is considered the main food source of abalone (*Haliotis* spp.), together with its numerous epiphytic diatom species (Argumedo-Hernández & Siqueiros-Beltrones, 2008). However, in Isla Guadalupe *M. pyrifera* is absent, thus its ecological role may be replaced by *E. desmarestioides*, which is the largest macroalgae in the area and, according to the local fishermen, its abundance relate to the that of abalone.

Aside from this being the first publication on the diatom flora of Isla Guadalupe or any other Mexican island, the high number of new records either for the region or the whole country gives an insight to a highly diverse flora hitherto unknown as an assemblage. Thus, the generated information is relevant both in bio-geographical as well as in environmental health terms. We are confident that further exhaustive research will provide much valuable information that is hard to come by, given the remoteness of the studied area. The differential distribution of exclusive diatom taxa on distinct substrates strongly supports the expectation of increasing the species richness for the island as more substrates are examined.

## Acknowledgements

This study was financed by the Comisión Nacional para el Conocimiento y Uso de la Biodiversidad, through project Conabio-JF170. Conanp permit, Folio No: F00.DRPBCPN.000025. Semarnat notice, Folio No. SGPA/DGVS/05604/12. Sagarpa permit, Folio No. PPF/DGOPA-215/2013. We thank the Semar and Cooperativa de abuloneros y langosteros de isla Guadalupe for maritime transportation. The second author is EDI and COFAA fellow of the IPN.



## Appendix.

List of benthic diatoms recorded for the Biosphere Reserve Isla Guadalupe, Mexico. Symbols indicate the type of substrate from which it was sampled. Epiphytic (*Eisenia desmarestoides* \*; *Codium latum* subsp. *palmeri* ■); epilithic ●; epizoic ▲ (*Megastraea undosa*); ♦ new records for Mexico.

Class Bacillariophyceae Haeckel, 1878

Subclass: Bacillariophycidae D.G. Mann, 1990

Order: Achnanthes Silva, 1962

Family: Achnanthes Kützinger, 1844

*Achnanthes* Bory de Saint Vincent, 1822

1. *Achnanthes brevipes* var. *angustata* (Greville) Cleve, 1894 ● ▲

2. *Achnanthes brevipes* var. *intermedia* (Kützinger) Cleve, 1895 ● ▲

3. *Achnanthes citronella* (A. Mann) Hustedt, 1937 ♦ ●

4. *Achnanthes yaquiniensis* McIntire et Reimer, 1974 ●

Order: Bacillariales Hendey, 1937

Family: Bacillariaceae Ehrenberg, 1831

*Alveus* Kaczmarek et Fryxell, 1995

5. *Alveus marinus* (Grunow) Kaczmarek et Fryxell, 1996 (Fig. 17) ■ ●

*Denticula* Kützinger, 1844

6. *Denticula kuetzingii* Grunow, 1862 (Fig. 26) \*

*Nitzschia* Hassall, 1845

7. *Nitzschia angularis* W. Smith, 1853 ■

8. *Nitzschia dissipata* (Kützinger) Grunow, 1862 \* ■ ● ▲

9. *Nitzschia macilenta* W. Gregory, 1859 \* ■ ● ▲

10. *Nitzschia marginulata* var. *didyma* Grunow, 1880 \* ■ ● ▲

11. *Nitzschia punctata* var. *coarctata* (Grunow) Hustedt, 1921 ■ ▲

12. *Nitzschia sigma* (Kützinger) W. Smith, 1853 ■

13. *Nitzschia spathulata* W. Smith, 1853 ●

14. *Nitzschia tryblionella* Hantzsch, 1860 \*

15. *Nitzschia ventricosa* Kitton, 1873 ●

*Tryblionella* W. Smith, 1853

16. *Tryblionella hungarica* (Grunow) Frenguelli, 1942 \*

Order: Cymbellales D.G. Mann, 1990

Family: Rhoicospheniaceae Chen et Zhu, 1983

*Campylopyxis* L. K. Medlin, 1985

17. *Campylopyxis garkeana* (Grunow) L. K. Medlin, 1985 (Fig. 23) \*

*Gomphonemopsis* L.K. Medlin, 1986

18. *Gomphonemopsis pseudexigua* cf. (R. Simonsen) L.K. Medlin, 1986 \*

Order: Lyrellales D.G. Mann, 1990

Family: Lyrellaceae D.G. Mann, 1990

*Lyrella* Karajeva, 1978

19. *Lyrella approximata* (Greville) D.G. Mann, 1990 (Fig. 7) \* ●

20. *Lyrella perplexoides* (Hustedt) D.G. Mann, 1990 ♦ ●

Order: Mastogloiales D.G. Mann, 1990

Family: Mastogloiaceae Mereschkowsky, 1903

*Mastogloia* Thwaites ex W. Smith, 1856

21. *Mastogloia asperuloides* Hustedt, 1933 ♦ ●

22. *Mastogloia binotata* (Grunow) Cleve, 1895 ■ ●

23. *Mastogloia borneensis* Hustedt, 1927 \*

24. *Mastogloia ciskeiensis* Giffen, 1967 ♦ ●

25. *Mastogloia crucicula* (Grunow) Cleve, 1895 ●

26. *Mastogloia crucicula* var. *alternans* Zanon, 1948 ■ ●

27. *Mastogloia erythraea* Grunow, 1860 ●

28. *Mastogloia fimbriata* (T. Brightwell) Grunow, 1863 (Fig. 8) \* ■ ● ▲

29. *Mastogloia gieskesii* Cholnoky, 1963 ■ ●

30. *Mastogloia mediterranea* Hustedt, 1933 \*

31. *Mastogloia obliqua* Hagelstein, 1939 ■

32. *Mastogloia punctatissima* (Greville) Ricard, 1975 ♦ ●

33. *Mastogloia rostrata* (Wallich) Hustedt, 1933 ●

Order: Naviculales Bessey, 1907

Family: Amphipleuraceae Grunow, 1862

*Amphiprora* Ehrenberg, 1844

34. *Amphiprora conspicua* Greville, 1861 (Fig. 18) ♦ \*

Family: Brachysiraceae D. G. Mann, 1990

*Brachysira* Kützinger, 1836

35. *Brachysira* aff. *neoexilis* Lange-Bertalot, 1994 (Fig. 25) \*

## Appendix (Continued)

Family: Pinnulariaceae D.G. Mann, 1990				
<i>Oestrupia</i> Heiden ex Hustedt, 1935				
36. <i>Oestrupia musca</i> (Gregory) Hustedt, 1935			+	
Suborder: Diploneidinae D.G. Mann, 1990				
Family: Diploneidaceae D.G. Mann, 1990				
<i>Diploneis</i> Ehrenb. ex Cleve, 1844				
37. <i>Diploneis aestuarii</i> Hustedt, 1939		*		
38. <i>Diploneis bombus</i> (Ehrenb.) Ehrenberg, 1853 (Fig. 14)			■	●
39. <i>Diploneis chersonensis</i> (Grunow) Cleve, 1894			■	●
40. <i>Diploneis coffaeiformis</i> (Schmidt) Cleve, 1894	◆	*		
41. <i>Diploneis crabro</i> (Ehrenb.) Ehrenberg, 1854		*	■	●
42. <i>Diploneis nitescens</i> (Gregory) Cleve, 1894		*		▲
43. <i>Diploneis papula</i> (A.W.F. Schmidt) Cleve, 1894			■	●
44. <i>Diploneis papula</i> var. <i>constricta</i> Hustedt, 1937			■	●
45. <i>Diploneis suborbicularis</i> var. <i>constricta</i> Hustedt, 1937	◆	*		
46. <i>Diploneis vacillans</i> var. <i>renitens</i> (A. Schmidt) Cleve, 1894		*	■	
47. <i>Diploneis vacillans</i> var. <i>vacillans</i> (A. Schmidt) Cleve, 1894		*	■	
Suborder: Naviculineae (Bessey) Hendey, 1937				
Family: Naviculaceae Kützinger, 1844				
<i>Caloneis</i> Cleve, 1894				
48. <i>Caloneis excentrica</i> (Grunow) Boyer, 1927			■	
49. <i>Caloneis linearis</i> (Grunow) Boyer, 1927			■	
<i>Navicula</i> Bory de Saint-Vincent, 1822				
50. <i>Navicula agnita</i> Hustedt, 1955			■	
51. <i>Navicula cancellata</i> Donkin, 1872		*		
52. <i>Navicula longa</i> var. <i>irregularis</i> Hustedt, 1955		*		
53. <i>Navicula zostereti</i> Grunow, 1860		*		
<i>Trachyneis</i> Cleve, 1894				
54. <i>Trachyneis aspera</i> (Ehrenb.) P.T. Cleve, 1894 (Fig. 24)		*	■	●
55. <i>Trachyneis velata</i> A. Schmidt, 1876		*	■	●
Family: Pleurosigmataceae Mereschowsky, 1903				
<i>Pleurosigma</i> W. Smith, 1852				
56. <i>Pleurosigma salinarum</i> (Grunow) Grunow, 1880			■	
Family: Sellaphoraceae Mereschowsky, 1902				
<i>Fallacia</i> Stickle et D.G. Mann, 1990				
57. <i>Fallacia forcipata</i> (Greville) Stickle et Mann, 1990		*		
Family: Berkeleyaceae D.G. Mann, 1990				
<i>Parlibellus</i> E. J. Cox, 1998				
58. <i>Parlibellus delognei</i> (Van Heurck) E. J. Cox, 1988	◆	*	■	▲
Family: Pleurosigmataceae Mereschowsky, 1903				
<i>Donkinia</i> Ralfs, 1861				
59. <i>Donkinia reticulata</i> Norman, 1861	◆	*		
Order: Rhopalodiales D.G. Mann, 1990				
Family: Rhopalodiaceae (G. Karst.) Topachevs'kyj et Oksiyuk, 1960				
<i>Rhopalodia</i> Otto Müll., 1895				
60. <i>Rhopalodia pacifica</i> Krammer, 1987			■	
<i>Epithemia</i> Kützinger, 1844				
61. <i>Epithemia turgida</i> (Ehrenb.) Kützinger, 1844		*	■	
Order: Surirellales D. G. Mann, 1990				
Family: Surirellaceae Kützinger, 1844				
<i>Campylodiscus</i> Ehrenb. ex Kützinger, 1840				
62. <i>Campylodiscus ambiguus</i> Greville, 1860	◆	*		
63. <i>Campylodiscus crebrecoatus</i> var. <i>speciosa</i> T. Eulenstein, 1875 (Fig. 2)				●
64. <i>Campylodiscus fastuosus</i> Ehrenberg, 1845 (Fig. 4)				▲
65. <i>Campylodiscus simulans</i> Gregory, 1857			■	●
Family: Cocconeidaceae Kützinger, 1844				
<i>Campyloneis</i> Grunow, 1862				
66. <i>Campyloneis grevillei</i> Petit, 1877 (Fig. 7)			■	●
<i>Cocconeis</i> Ehrenberg, 1836				
67. <i>Cocconeis costata</i> var. <i>hexagona</i> Grunow, 1880			■	●
68. <i>Cocconeis dirupta</i> var. <i>flexella</i> (Janisch et Rabenhorst) Grunow, 1880				●
69. <i>Cocconeis discrepans</i> A.W.F. Schmidt, 1894			■	●
70. <i>Cocconeis molesta</i> var. <i>crucifera</i> Grunow, 1880 (Fig. 32)			■	●
71. <i>Cocconeis molesta</i> var. <i>molesta</i> Kützinger, 1844			■	●
72. <i>Cocconeis pediculus</i> Ehrenberg, 1838		*		
73. <i>Cocconeis</i> cf. <i>pseudomarginata</i> Gregory, 1857				●

## Appendix (Continued)

74. <i>Cocconeis scutellum</i> Ehrenberg, 1838	*	■	●	▲
75. <i>Cocconeis thalassiana</i> O.E. Romero et F.O. López-Fuerte, 2013	*	■	●	▲
<i>Psammodictyon</i> D.G. Mann, 1990				
76. <i>Psammodictyon panduriforme</i> (W. Gregory) D.G. Mann, 1990		■	●	▲
Order: Thalassiophysales D.G. Mann, 1990				
Family: Catenulaceae Mereschkowsky, 1902				
<i>Amphora</i> Ehrenb. ex Kützing, 1844				
77. <i>Amphora angusta</i> Gregory, 1857	*			▲
78. <i>Amphora clevei</i> Grunow, 1875				▲
79. <i>Amphora immarginata</i> Nagumo, 2003				▲
80. <i>Amphora laevis</i> W. Gregory, 1857			●	
81. <i>Amphora libyca</i> Ehrenberg, 1840	*			
82. <i>Amphora proteus</i> Gregory, 1857				▲
83. <i>Amphora proteus</i> var. <i>oculata</i> H. Peragallo, 1898		◆		▲
84. <i>Amphora rhombica</i> var. <i>intermedia</i> Cleve, 1895			●	
<i>Halamphora</i> (Cleve) Levkov, 2009				
85. <i>Halamphora coffeaeformis</i> (C. Agardh) Levkov, 2009	*			
86. <i>Halamphora costata</i> (W. Smith) Levkov, 2009			●	
87. <i>Halamphora cymbifera</i> (Gregory) Levkov, 2009			●	
Class Fragilariophyceae Round et R.M. Crawford, 1990				
Order: Climacospheniales Round, 1990				
Family: Climacospheniaceae Round, 1990				
<i>Climacosphenia</i> Ehrenberg, 1843				
88. <i>Climacosphenia moniliger</i> Ehrenberg, 1843 (Figs. 15 and 16)	*	■	●	▲
Order: Cyclophorales Round, 1990				▲
Family: Entopylaceae Round, 1990				
<i>Gephyria</i> Arnott, 1858				
89. <i>Gephyria media</i> Arnott, 1860 (Fig. 19)	*	■	●	▲
Subclass Fragilariophycidae Round, 1990				
Order: Fragilariales Silva, 1962				
Family: Fragilariaceae Greville, 1833				
<i>Hyalosynedra</i> D.M. Williams et F.E. Round, 1986				
90. <i>Hyalosynedra laevigata</i> (Grunow) D.M. Williams et Round, 1986	*			
<i>Opephora</i> Petit, 1889				
91. <i>Opephora schwartzii</i> (Grunow) Petit ex Pelletan, 1889		■		
<i>Podocystis</i> J. W. Bailey, 1854				
92. <i>Podocystis adriatica</i> (Kützing) Ralfs, 1861 (Fig. 5)	*			▲
<i>Synedra</i> Ehrenberg, 1830				▲
93. <i>Synedra fulgens</i> (Greville) W. Smith, 1853	*	■	●	▲
94. <i>Synedra parva</i> Kützing, 1844			●	
<i>Tabularia</i> (Kützing) D.M. Williams et Round, 1986				
95. <i>Tabularia fasciculata</i> (C. Agardh) D.M. Williams et Round, 1986		■	●	
Order: Licmophorales Round et R.M. Crawford, 1990				
Family: Licmophoraceae Kützing, 1844				
<i>Licmophora</i> C. Agardh, 1827				
96. <i>Licmophora abbreviata</i> C. Agardh, 1831 (Fig. 20)	*	■		
97. <i>Licmophora communis</i> (Heiberg) Grunow, 1881 (Fig. 28)	*			
98. <i>Licmophora ehrenbergii</i> (Kützing) Grunow, 1867 (Fig. 29)	*			
99. <i>Licmophora gracilis</i> (Ehrenb.) Grunow, 1867	*			
100. <i>Licmophora paradoxa</i> (Lyngbye) C. Agardh, 1828			●	
<i>Licmosoma</i> Round & C.G. Alexander, 2002: 324				
101. <i>Licmosoma squamosum</i> Round & C.G. Alexander, 2002 (Fig. 30)			●	
Order: Rhaphoneidales Round, 1990				
Family: Psammodiscaceae Round et D.G. Mann, 1990				
<i>Psammodiscus</i> Round et D.G. Mann, 1980				
102. <i>Psammodiscus calceatus</i> T. Watanabe, T. Nagumo et J. Tanaka, 2013.		◆	●	
103. <i>Psammodiscus nitidus</i> (Gregory) Round et D.G. Mann, 1980			●	
Order: Rhabdonematales Round et R.M. Crawford, 1990				
Family: Rhabdonemataceae Round et R.M. Crawford, 1990				
<i>Rhabdonema</i> Kützing 1844				
104. <i>Rhabdonema adriaticum</i> Kützing, 1844 (Figs. 10 and 11)	*	■		
105. <i>Rhabdonema arcuatum</i> (Lyngbye) Kützing, 1844 (Figs. 12 and 13)	*			
Order: Striatellales Round, 1990				
Family: Striatellaceae Kützing, 1844				
<i>Grammatophora</i> Ehrenberg, 1840				
106. <i>Grammatophora angulosa</i> Ehrenberg, 1841		■		



## Appendix (Continued)

107. <i>Grammatophora hamulifera</i> Kützing, 1844	*			
108. <i>Grammatophora marina</i> (Lyngbye) Kützing, 1844 (Fig. 21)	*	■	●	
109. <i>Grammatophora oceanica</i> Ehrenberg, 1840	*	■	●	
110. <i>Grammatophora oceanica</i> var. <i>macilenta</i> (W. Smith) Grunow, 1862	*	■		▲
111. <i>Grammatophora undulata</i> Ehrenberg, 1840 (Fig. 22)	*	■	●	▲
<i>Striatella</i> C. Agardh, 1832				
112. <i>Striatella interrupta</i> (Ehrenb.) Heiberg, 1863	*			
113. <i>Striatella unipunctata</i> (Lyngbye) C. Agardh, 1832 (Fig. 36)	*			
Order: Surirellales D.G. Mann, 1990				
Family: Surirellaceae Kützing, 1844				
<i>Plagiodiscus</i> Grunow et Eulenstein, 1867				
114. <i>Plagiodiscus nervatus</i> Grunow, 1867 (Fig. 27)			●	
<i>Surirella</i> Turpin, 1828				
115. <i>Surirella armoricana</i> H. Peragallo et M. Peragallo, 1899			●	
116. <i>Surirella fastuosa</i> (Ehrenb.) Ehrenberg, 1843 (Fig. 9)		■	●	▲
Order: Thalassionematales Round, 1990				
Family: Thalassionemataceae Round, 1990				
<i>Thalassionema</i> (Grunow) Grunow, 1881				
117. <i>Thalassionema frauenfeldii</i> (Grunow) Tempère et Peragallo, 1910		■		
118. <i>Thalassionema nitzschoides</i> (Grunow) Mereschkowsky, 1902		■		
Order: Toxariales Round, 1990				
Family: Toxariaceae Round, 1990				
<i>Toxarium</i> Bailey, 1854				
119. <i>Toxarium undulatum</i> J.W. Bailey, 1854		■		

## References

- Aguirre-Muñoz, A., Bezaury-Creel, J., Carranza, J., Enkerlin-Hoeflich, E., García-Gutiérrez, C., Luna-Mendoza, et al. (2003). *Propuesta para el establecimiento del Área Natural Protegida Reserva de la Biosfera de Isla Guadalupe*. Ensenada: Grupo de Ecología y Conservación de Islas, A.C.
- Argumedo-Hernández, U., & Siqueiros-Beltrones, D. A. (2008). Cambios en la estructura de la asociación de diatomeas epifitas de *Macrocystis pyrifera* (L.) C. Ag. *Acta Botanica Mexicana*, 82, 43–66.
- Comité Asesor Nacional sobre el Territorio Insular Mexicano. (2012). *Estrategia Nacional para la Conservación y el Desarrollo Sustentable del Territorio Insular Mexicano*. México, D.F. y Ensenada, B.C.: Secretaría del Medio Ambiente y Recursos Naturales, Instituto Nacional de Ecología, Comisión Nacional de Áreas Naturales Protegidas, Secretaría de Gobernación, Secretaría de Marina-Armada de México y Grupo de Ecología y Conservación de Islas, A.C.
- Dawson, E. Y. (1960). Symposium: The biogeography of Baja California and adjacent seas Part II. Marine Biotas. A review of the ecology distribution, and affinities of the benthic flora. *Systematic Zoology*, 9, 93–100.
- Foged, N. (1984). *Freshwater and littoral diatoms from Cuba. Bibliotheca Diatomologica, Band 5*. Berlin: J. Cramer.
- García-Gutiérrez, C., Hinojosa-Corona, A., Franco-Vizcaíno, E., Riggan, P. J., Bocco, G., Luna-Mendoza, L., et al. (2005). Cartografía base para la conservación de Isla Guadalupe. Avances, perspectivas y necesidades. In K. Santos, & E. Peters (Eds.), *Isla Guadalupe, restauración y conservación* (pp. 19–25). México, D.F.: Instituto Nacional de Ecología, Semarnat, CICESE, Grupo de Ecología y Conservación de Islas, A.C., Semar.
- Guiry, M. D., & Guiry, G. M. (2014). *AlgaeBase. World-wide electronic publication*. Galway: National University of Ireland. Retrieved from: <http://www.algaebase.org>
- Hernández-Almeida, O. U., Herrera-Silveira, J. A., & Merino-Virgilio, F. (2013). Nueve nuevos registros de diatomeas bentónicas de los géneros *Climaconeis*, *Cocconeis*, *Licmophora*, *Talaroneis*, *Oestrupia*, *Petroneis* y *Synedrosphenia* en la costa norte de la Península de Yucatán, México. *Hidrobiológica*, 23, 154–168.
- López-Fuerte, F. O., Siqueiros-Beltrones, D. A., & Hernández-Almeida, O. U. (2013). Epiphytic diatoms of *Thalassia testudinum* in Yalahau lagoon, Quintana Roo, México. *Marine Biodiversity Records*, 6, 1–11.
- López-Fuerte, F. O., Siqueiros-Beltrones, D. A., & Navarro, N. (2010). *Benthic diatoms associated with mangrove environments in the northwest region of México*. México, D.F.: Conabio-UABCS-IPN.
- Lynn, R. J., & Simpson, J. J. (1987). The California current system: The seasonal variability of its physical characteristics. *Journal of Geophysical Research*, 92, 12947–12966.
- Peragallo, H., & Peragallo, M. (1897–1908). *Diatomées marines de France et des Districts Maritimes Voisins*. Grez-sur-Loing: M. J. Tempère.
- Pierson, M. O. (1987). Breeding behavior of the Guadalupe fur seal, *Arctocephalus townsendi*. In J. P. Croxall, & R. L. Gentry (Eds.), *Status, biology, and ecology of fur seals. Proceedings of an international symposium and workshop* (pp. 23–27). Cambridge: NOAA Tech. Rep. NMFS 51.
- Romero, O. E., & López-Fuerte, F. O. (2013). *Cocconeis thalassiana* sp. nov., a new alveolate diatom (Bacillariophyta) from the Mexican Caribbean. *Diatom Research*, 28, 295–302.
- Round, F. E., Crawford, R. M., & Mann, D. G. (1990). *The diatoms: biology and morphology of the genera*. New York: Cambridge University Press.
- Schmidt, A., Schmidt, M., Fricke, F., Heiden, H., Müller, O., & Hustedt, F. (1874–1959). *Atlas der Diatomaceen-kunde. Heft 1–120, Tafeln 1–460 (Tafeln 1–216; 213–216; 217–240; 241–244 H. Heiden; 245, 246; 247–256; 257–264; 265–268; 269–472)*. Aschersleben-Leipzig, Berlin: Akademie-Verlag.
- Setchell, W. A., & Gardner, N. L. (1930). Marine algae of the Revillagigedo Islands Expedition in 1925. *Proceedings of the California Academy of Science, Series*, 4, 109–215.
- Siqueiros-Beltrones, D. A. (2002). *Diatomeas bentónicas de la Península de Baja California; diversidad y potencial ecológico*. La Paz: Océánides/Cicimar, IPN/UABCS.
- Siqueiros-Beltrones, D. A., & Valenzuela-Romero, G. (2004). Benthic diatom assemblages in an abalone (*Haliotis* spp.) habitat in the Baja California Peninsula. *Pacific Science*, 58, 435–446.
- Siqueiros-Beltrones, D. A., Argumedo-Hernández, U., & Hernández-Almeida, O. (2013). Diagnóstico prospectiva sobre la diversidad de diatomeas epifíticas

- en la laguna Bacalar, Quintana Roo, México. *Revista Mexicana de Biodiversidad*, 84, 865–875.
- Siqueiros-Beltrones, D. A., Serviere-Zaragoza, E., & Argumedo-Hernández, U. (2002). Epiphytic diatoms of *Macrocystis pyrifera* (L.) Ag. from the Baja California peninsula. *Océánides*, 17, 3–39.
- Stewart, J. G., & Stewart, J. A. (1984). Algas Marinas de la isla Guadalupe, México, incluyendo una lista de registros. *Ciencias Marinas*, 10, 135–148.
- Witkowski, A., Lange-Bertalot, H., & Metzeltin, D. (2000). Diatom flora of marine coasts I. In H. Lange-Bertalot (Ed.), *Annotated diatom micrographs. Iconographia Diatomologica*, 7. Diversity-Taxonomy-Identification. Königstein, Germany: A. R. G. GantnerVerlag.
- WoRMS Editorial Board. (2014). *World register of marine species*. Retrieved from <http://www.marinespecies.org>