



Semina: Ciências Agrárias

ISSN: 1676-546X

semina.agrarias@uel.br

Universidade Estadual de Londrina
Brasil

Correia, Núbia Maria; Petean Gomes, Leonardo José
Soybean oversowing with *Urochloa brizantha* and *Panicum maximum* and the straw
formation in a no-tillage system
Semina: Ciências Agrárias, vol. 37, núm. 3, mayo-junio, 2016, pp. 1209-1218
Universidade Estadual de Londrina
Londrina, Brasil

Available in: <http://www.redalyc.org/articulo.oa?id=445746397008>

- How to cite
- Complete issue
- More information about this article
- Journal's homepage in redalyc.org

redalyc.org

Scientific Information System

Network of Scientific Journals from Latin America, the Caribbean, Spain and Portugal

Non-profit academic project, developed under the open access initiative

Soybean oversowing with *Urochloa brizantha* and *Panicum maximum* and the straw formation in a no-tillage system

Sobressemeadura de soja com *Urochloa brizantha* e *Panicum maximum* e formação de palha para o sistema de plantio direto

Núbia Maria Correia^{1*}; Leonardo José Petean Gomes²

Abstract

The objective of this study was to evaluate the soybean oversowing with braquiário (*Urochloa brizantha* cv. Marandu) and colônia (*Panicum maximum* cv. Aruana) and the capacity of these forage crops to produce dry mass during the fall-winter-spring period. Two experiments, one for each forage species, were conducted in field conditions in the 2011/2012 season and were repeated in 2012/2013. The experimental set-up was arranged in a randomized block design with four repetitions in a 2 x 5 factorial. The soybean oversowing was studied in the development stages R₆ and R₈ (2011/2012) or R₅ and R₈ (2012/2013) with braquiário or colônia grass in five seed amounts (200, 400, 600, 800 and 1000 points of cultural value – PCV = seeds amount x culture value). In both seasons, the braquiário oversowing at soybean stages R₅ and R₆ resulted in higher dry mass production, when compared to stage R₈. Additionally, the amount of 600 seeds PCV was sufficient to obtain an excellent percentage of soil cover (>95%), in addition to the satisfactory number of plants per m² and the dry mass production. On the other hand, independent of the soybean development stage in the oversowing moment, colônia was not promising for use in this sowing type because its low stand and irregular soil covering, even at the higher seed amounts.

Key words: *Glycine max* L. Forage grasses. Agriculture-cattle activity integration.

Resumo

Objetivou-se com esse trabalho estudar a sobressemeadura da cultura da soja com braquiário (*Urochloa brizantha* cv. Marandu) e colônia (*Panicum maximum* cv. Aruana) e a capacidade de produção de matéria seca pelas forrageiras no período de outono-inverno-primavera. Dois experimentos, um para cada espécie, foram desenvolvidos em campo, no ano agrícola 2011/2012; e repetidos em 2012/2013. O delineamento experimental foi o de blocos ao acaso, com quatro repetições, em esquema fatorial 2 x 5. Foi estudada a sobressemeadura da soja nos estádios de desenvolvimento R₆ e R₈ (em 2011/2012) ou R₅ e R₈ (em 2012/2013) com braquiário ou colônia em cinco quantidades de sementes (200, 400, 600, 800 e 1000 pontos de valor cultural – PVC = quantidade de sementes x valor cultural). Nos dois anos agrícolas, a sobressemeadura de braquiário nos estádios R₅ e R₆ da soja resultou em maior produção de matéria seca comparados ao estádio R₈. Além disso, a quantidade de 600 PVC de sementes foi suficiente para a obtenção de excelente porcentagem de cobertura do terreno (>95%), além de número de plantas por m² e produção de matéria seca satisfatórios. Por outro lado, independentemente do estádio de desenvolvimento da soja no momento da sobressemeadura, o colônia não foi promissor para uso nessa modalidade de semeadura, devido ao baixo estande e cobertura desuniforme do terreno, mesmo na maior quantidade de sementes.

Palavras-chave: *Glycine max* L. Gramíneas forrageiras. Integração agricultura-pecuária.

¹ Pesquisadora, Embrapa Hortaliças, Brasília, DF, Brasil. E-mail: nubia.correia@embrapa.br

² Discente do Curso de Mestrado do Programa de Pós-Graduação em Agronomia – Produção Vegetal, UNESP, Câmpus de Jaboticabal, SP, Brasil. E-mail: leo_pgomes@hotmail.com

* Author for correspondence

Introduction

In the agricultural areas of most parts of São Paulo State and Central Brazil, there was low straw production during the fall-winter-spring season because of the unfavorable climatic conditions and low hydric availability characterized by the dry winter. Consequently, most areas remained fallow during seven months of the year and with a low level of plant cover (BARDUCCI et al., 2009). One option to address this problem is soybean oversowing, which consists in the aerial implantation of cover crops during the stages R_5 to R_7 (PACHECO et al., 2008, 2013; SILVA et al., 2013).

The success of this technology depends on a number of factors including the climatic conditions before the sowing until ten days after the plants emerge, the germination capacity, the growth of cover plants on the soil surface, the degree of defoliation and the degree of direct light incidence over the soil surface (PACHECO et al., 2008, 2013). The cover promoted by the soybean leaves that fall over the cover plant seeds is essential to their emergence because they increase their contact with the soil and consequently help to protect against seed dehydration in case of hydric stress (ALTMANN, 2010).

Additionally, to consolidate this technique, the evaluation and selection of species that are well-adapted to the intercropping do not cause damage against the main crop, are tolerant to hydric stress, produce high mass to cover the soil and, if possible, are suitable for use as forage (LARA-CABEZAS, 2004; PERIN et al., 2004; PACHECO et al., 2008).

Species of the genera *Urochloa* and *Panicum* show promise for utilization in oversowing because they present high tolerance against water stress and are able to absorb nutrients from the deeper soil layers, which enable development in environmental conditions that are unfavorable to most grain and soil cover crops (BARDUCCI et al., 2009). The utilization of these species as cover crops during the off-season (fall/winter) in the Cerrado, when

the precipitation is reduced and the focus is the accumulation of dry mass, is highly promising as pasture or for straw formation in a no-tillage system (CORREIA et al., 2013). For straw formation, plants should be eliminated by mechanical or chemical methods before the grain crop is sown (spring/summer).

There are several benefits to utilizing the oversowing technique in soybean crops, including using forage species for straw formation in a no-tillage system or for cattle feed during the dry season. However, some issues need to be addressed, such as the ideal amount of seeds, the soybean phenologic stage at the time of oversowing and the utilization of different forage species, such as the genera *Urochloa* and *Panicum*. The amount of seeds must be adjusted for each cover species and specified based on their pure live seed index, which is expressed in points of cultural value (PCV = seeds amount x culture value) to facilitate information diffusion. In this context, São Paulo State, Northeast region presents difficulties for the establishment of crops in the fall-winter season because of the hydric deficit, which influences the straw formation in a no-tillage system.

The objective of this study was to evaluate soybean oversowing with braquiarião (*Urochloa brizantha* cv. Marandu) and colônião (*Panicum maximum* cv. Aruana) and the dry mass production capacity of these plants during the fall-winter-spring season.

Material and Methods

Two field experiments, one using braquiarião and the other colônião grass, were conducted between October/2011 – October/2012 in an experimental area from UNESP – Jaboticabal, SP, Brazil – and were repeated in another locale in the same experimental area between November-2012 – October/2013.

For each experiment, the experimental set-up was arranged in a randomized block design with

four repetitions in a 2 x 5 factorial. The soybean oversowing was studied in the development stages R_6 and R_8 (2011/2012) or R_5 and R_8 (2012/2013) with braquiaraõ or colônia grass in five seed amounts (200, 400, 600, 800 and 1000 PCV).

The soybean (cvs. Dow 5 D 660 RR, in the first year, and SYN 9070 RR, in the second) was sowed in 10/27/ 2011 and 11/05/2012, with direct sowing at a depth of 5 cm, 45 cm distance between rows and 21 seeds per meter. The fertilization protocol consisted of 300 kg ha⁻¹ of a 02-20-20 formula. A liquid inoculant (0.24 L c.p. ha⁻¹) and the insecticide clorpirifos (0.48 kg a.i. ha⁻¹) were applied in the sowing furrow.

The plots were 4.05 cm wide and 7 m long, with seven central rows 5 m long as the utilized area, totaling 18.9 m².

For weed control, the herbicide glyphosate (1.0 kg a.e. ha⁻¹) was sprayed post-emergence, and insecticides and fungicides sprayers were used when necessary.

The soybean plants were in the development stages R_6 (pods with 100% grain-filling and green leaves) and R_8 (the beginning of 50% defoliation) in February 10 and 23/2012, respectively. The plants were in R_5 (most pods between 75% and 100% gain-filling) and R_8 (begin to 50% defoliation) in 01/25 and 02/19/2013, respectively, when the forage species manual broadcast seeding was performed, according the seed amount to be tested.

In the first year, the braquiaraõ seeds presented 79.0% germination, 97.1% purity and a culture value of 76.7, while the colônia seeds showed 81% germination, 99.1% purity and 80.27 pure live seed. In the second year, the values were 81.0% germination, 98.1% purity and 79.46 culture value for the braquiaraõ seeds, and 89.0% germination, 99.8% purity and 88.82 pure live seed for colônia. The seed amount (kg ha⁻¹) is the relation between the desired PCV and the culture value. For both species, pelleted seeds were used.

The daily rainfall during 01/20 to 03/10/2012

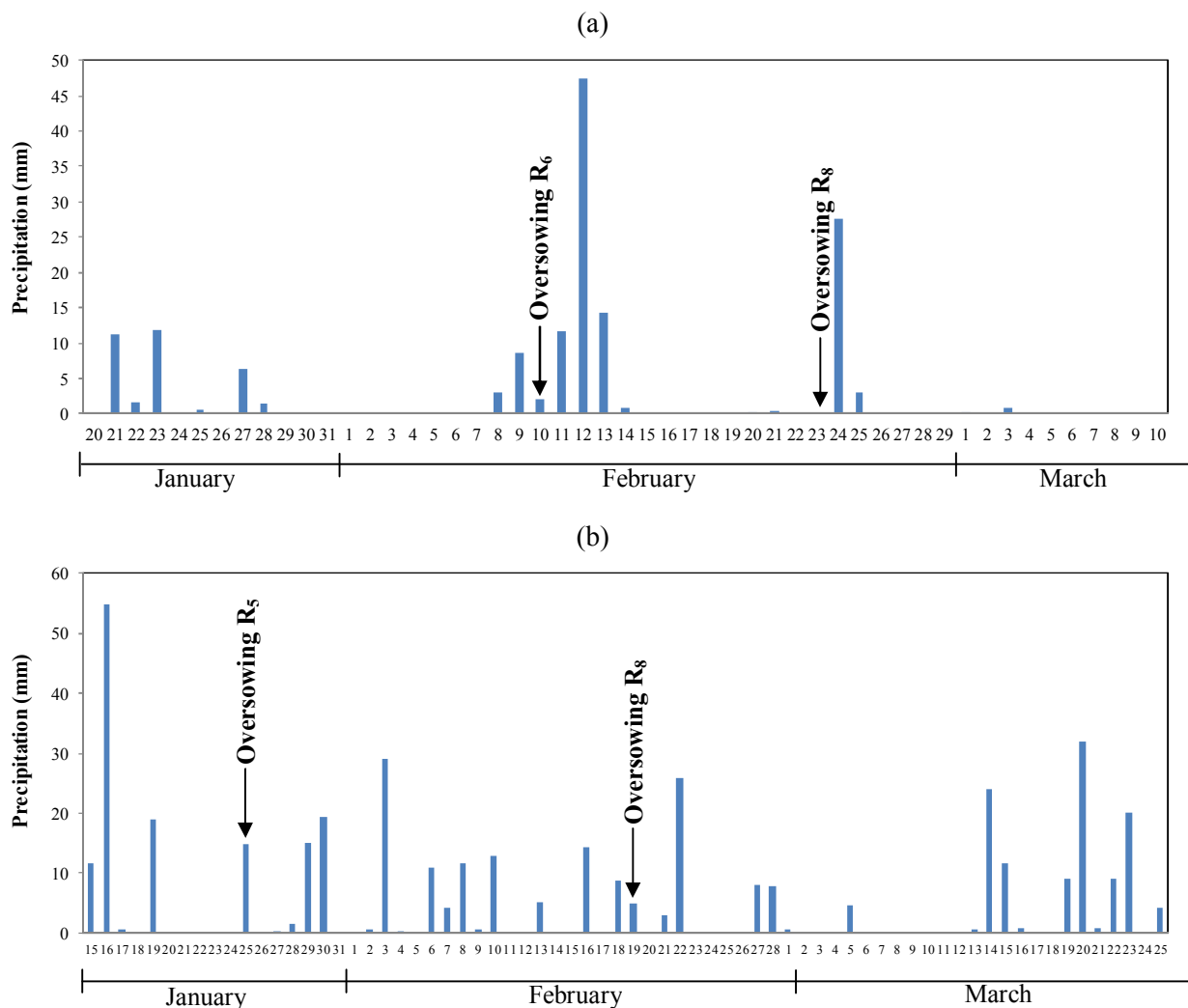
and 01/15 to 03/25/2013 is shown in Figure 1. The dry period registered between 01/29 and 02/07 made the oversowing of forage species in the soybean R_5 stage impossible in the first year. Appropriate climatic conditions, mainly precipitation before and after the oversowing, are essential to the plants emergence and establishment. For this reason, we opted to wait for the best occasion of soil humidity.

The soybeans were harvested using a self-propelled harvester, with the straw being returned to the plots. The harvesting was conducted on 03/10/2012, at 29 and 16 days after the oversowing (DAO) in the R_6 and R_8 soybean development stages, respectively, and on 03/05/2013, at 39 and 14 days after the oversowing (DAO) in the R_6 and R_8 soybean development stages, respectively. The cut height of the soybean plants was 8 to 10 cm above the soil surface.

In both experimental years, the forage plants stand was quantified at 35 DAO. The number of plants in a 5.4 m² area was counted, corresponding to 0.9 m width x 6 m length, and analyzed in the utilized area of the plot. At 233 and 244 days after the soybean harvest (DAH), on 10/29/2012 and 11/05/2013, respectively during the pre-sowing of the subsequent crop, the soil cover by forage plants was visually evaluated (by only one evaluator who was the same in both seasons) using a scale from 0 to 100%, where zero represents the absence of plants and 100 represents the total area covered by the forage plant. On these same dates, plant shoots were randomly collected in two areas of 0.45 m² inside of the utilized area of each plot to determine the plant shoot dry mass.

The results were submitted to the F-test for the analysis of variance. The effects of the oversowing seasons, when significant, were compared by the Tukey test at a 5% significance level, and the seed amounts were compared by the data polynomial adjustment. The interactions, when significant, were compared by the Tukey test at 5% probability for the oversowing seasons, and by the data polynomial adjustment for the seed amounts.

Figure 1. Daily values for precipitation registered from 01/20 to 03/10/2012 (a) and from 01/15 to 03/25/2013 (b). Source: Agroclimatologic Station of Ciências Exatas Department of FCAV/UNESP localized to 2.0 and 0.5 km from experimental areas in the 1st and 2nd year, respectively.



Results and Discussion

Regarding the experiments of soybean oversowing with braquiara, the interaction of seed amount x development stage was not significant for any evaluated characteristic in both study years (Table 1).

The soybean developmental stages significantly affected the number of emerged plants in the second year and the shoot dry mass in both study years. The braquiara oversowing in the R₆ and R₅ soybean development stages resulted in higher dry mass production in both seasons and higher plant density in the second year, when compared to oversowing in the R₈ stage (Table 2).

Table 1. Results of F test of analysis of variance for braquiarião plant density at 35 days after the oversowing (DAO) in the soybean crop, over the soil cover by the forage and plants dry mass at 233 and 244 days after the soybean harvest (DAH), respectively, for the first and second year.

Variation Sources	Density		Cover		Dry mass	
	1 st year	2 nd year	1 st year	2 nd year	1 st year	2 nd year
Seed amount	12.29**	12.74**	16.84**	13.46**	3.84*	4.58**
Development stage	0.72	7.22*	3.25	1.71	13.99**	12.82**
Seeds x Stage	0.20	1.09	2.24	1.76	2.42	1.90
CV (%)	29.75	25.72	5.91	5.81	21.36	20.91

**, * Significant at 1% and 5% of probability, respectively, by F-test of the analysis of variance.

Table 2. Braquiarião shoot dry mass at 233 and 244 days after soybean harvest, in the 2011/2012 and 2012/2013 seasons, over the plant density in the 2012/2013 season, at 35 days after the forage oversowing in two soybean development stages.

Development stages	Dry mass (t ha ⁻¹)		Density (pl. 5.4 m ⁻²)
	1 st year	2 nd year	2 nd year
R ₆ /R ₅	10.04 a ⁽¹⁾	12.61 a	15.12 a
R ₈	7.79 b	9.73 b	10.20 b
LSD	1.24	1.59	3.76

⁽¹⁾ R₆ and R₅ in the first and second year, respectively. ⁽²⁾ Means followed by the same letter indicate no significant difference by the Tukey test at 5% of probability.

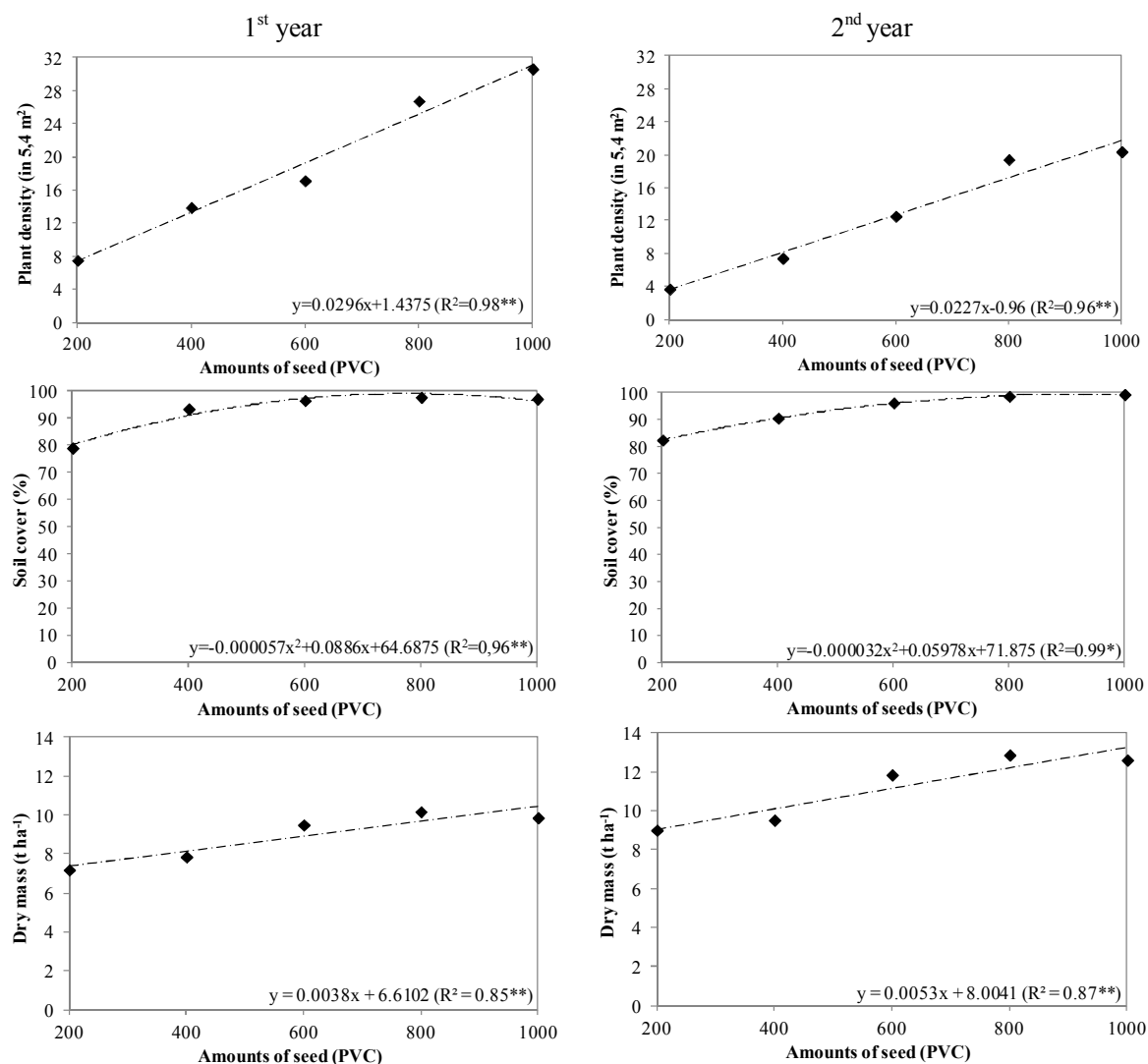
There was a significant effect of the braquiarião seed amount for all the evaluated parameters. The braquiarião stand increased linearly with the increase in the seed amount in both seasons (Figure 2). However, even with 1000 PCV, the plant density did not exceed 5.7 plants per m². Kluthcouski and Aida (2003) recommended a minimum of 6 plants per m² of *Brachiaria* species for their establishment as cover plants in the Cerrado region. In this study, to obtain sufficient plant density, an oversowing of 1046 and 1470 seeds PCV was necessary, for the first and second year, respectively.

Pacheco et al. (2008), evaluating the oversowing of 768 PCV *Brachiaria brizantha* seeds in the R₇ soybean stage, obtained 10.58 plants per m², when the oversowing was performed on January 30. The high rain volume (approximately 200 mm) in the first 30 days after the oversowing could contribute to the higher plant emergence, compared to this study. The climatic conditions, mainly the rainfall

before the oversowing and until ten days after the plant emergence, are essential to the plants' establishment. Thus, after the braquiarião sowing at R₆ and R₈, the accumulated precipitation in the next 30 days was 108.4 and 58.5 mm (first year) and 183.5 and 134.0 (second year), respectively. This difference in the rain volume influenced the oversown forage emergence in the two soybean development stages.

Regarding the percentage of soil cover by the plants for the two years, the best data adjustment was obtained in polynomial form, with cover higher than 90% from 400 PCV. Even in plots with low plant density per m², there was good soil cover by braquiarião. However, in inadequate stand conditions, the formation of more dense clumps occurs that are associated to the cespitose and erect growth plant habits, which can inhibit the sowing of the subsequent crop by direct sowing because of the difficulty presented by the cut clumps to the incorporation of seeds by the planter.

Figure 2. Braquiarião plant density at 35 days after the oversowing with different amounts of seed, over the percentage of soil cover by plants and shoot dry mass at 233 and 244 days after harvest, in the 2011/2012 and 2012/2013 seasons.



The forage dry mass production increased linearly with the increase of the seed amount in both years. The values oscillated from 7.4 to 10.5 t ha⁻¹ in the first year and 9.1 to 13.3 t ha⁻¹ in the second, respectively, for the seed amounts of 200 to 1000 PCV. In another study, the *B. brizantha* oversowing (768 seeds PCV) in the soybean R₇ stage promoted the maintenance of up to 9.9 t ha⁻¹ of straw over the soil, until the soybean sowing in the next season (PACHECO et al., 2008).

For the experiments with the soybean oversowing with colônião, the interaction between the seed

amount x development stages was not significant to any evaluated parameter, in either of the years (Table 3).

The soybean developmental stages significantly influenced the plant density in the second year and the cover percentage in the first. When the oversowing was performed in the R₆ stage, there was more soil covered than in the R₈ stage (Table 4). In the second year, with the oversowing in the R₅ stage, there was lower colônião emergence, when compared to the R₈ stage.

Table 3. Results of F test of analysis of variance for colônião plant density at 35 days after the oversowing (DAO) in the soybean crop, over the soil cover by the forage and plants dry mass at 233 and 244 days after the soybean harvest (DAH), respectively, for the first and second year.

Variation Sources	Density		Cover		Dry mass	
	1 st year	2 nd year	1 st year	2 nd year	1 st year	2 nd year
Seed amount	2.53*	11.10**	8.64**	7.87**	5.39**	3.78*
Development stage	1.35	24.98**	8.89**	3.65	3.75	1.67
Seeds x Stage	1.07	0.68	0.62	0.52	1.87	0.58
CV (%)	42.23	34.32	26.32	25.58	36.54	39.27

**, * Significant at 1% and 5% of probability, respectively, by F-test of the analysis of variance.

Table 4. Percentage of soil cover by colônião plants at 233 days after the soybean harvest in the 2011/2012 season, over the plants density, in the 2011/2012 season, at 35 days after the forage oversowing in two soybean development stages.

Development stages	Cover (%)	Density (pl. 5.4 m ²)
	1 st year	2 nd year
R ₆	62.88 a ⁽¹⁾	4.88 b ⁽¹⁾
R ₈	49.00 b	10.14 a
LSD	9.55	2.16

⁽¹⁾ R₆ and R₈ in the first and second year, respectively. ⁽²⁾ Means followed by the same letter indicate no significant difference by the Tukey test at 5% probability.

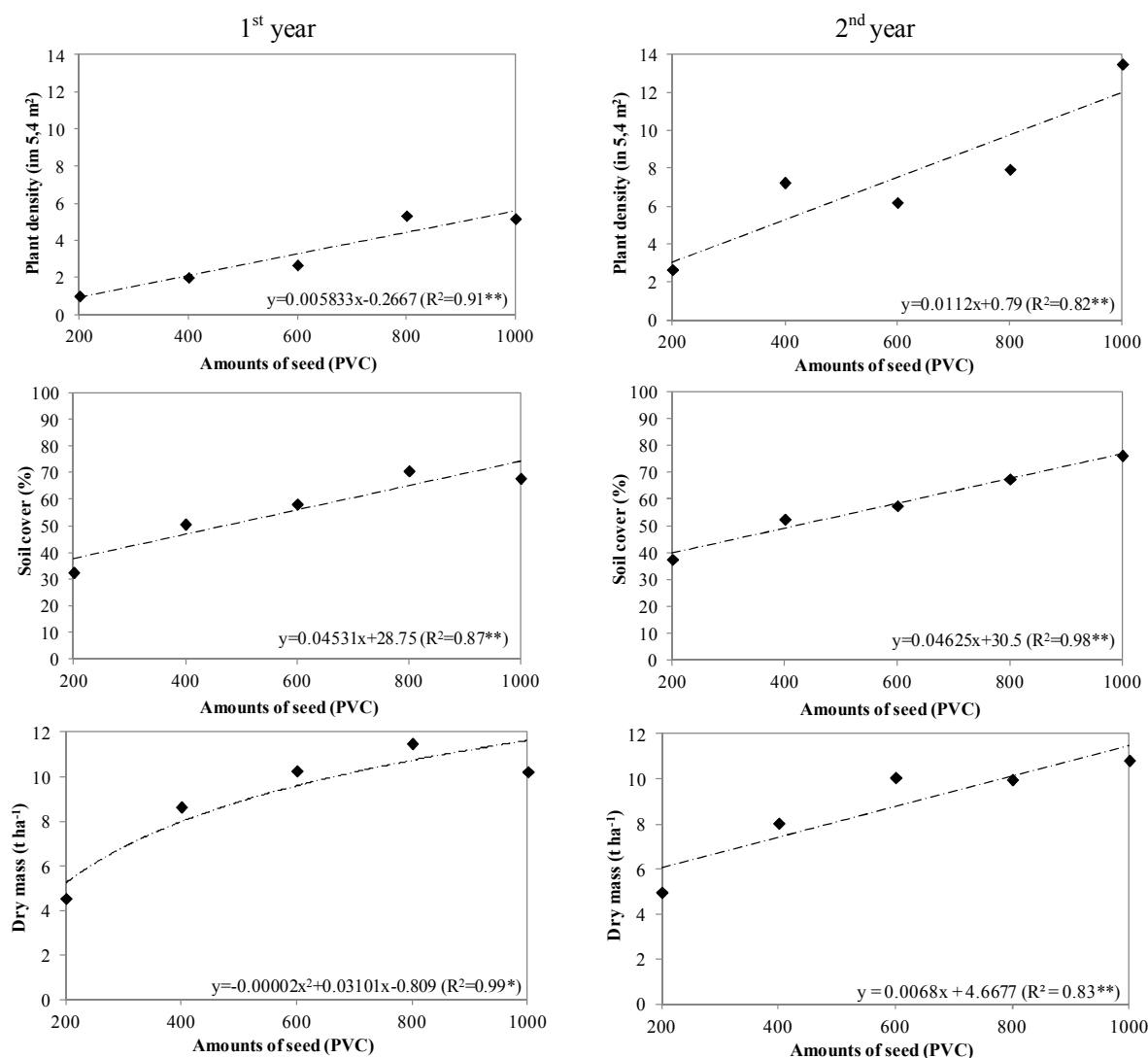
There was a significant effect for the colônião seed amount for all the evaluated characteristics. In both seasons, the colônião density, the percentage of soil cover and the dry mass production increased with the increase of the seed amount, with linear or polynomial data adjustment (Figure 3). The increase of the dry mass varied from 4.6 to 10.2 t ha⁻¹ and the soil cover from 38 to 74%, in the first year; for the next year the values were from 7.1 to 13.5 t ha⁻¹ and from 40 to 77%, respectively, for the seed amounts of 200 to 1000 PCV.

Considering the difficulty of establishing crops during the fall-winter season in the São Paulo North region because of the hydric deficit, the colônião plants dry mass production was striking. The distribution of the vegetable residue over the soil was irregular because even with 4.6 t ha⁻¹, which

is satisfactory for local conditions, the straw was concentrated only in 38% of the plot while the remaining area was uncovered.

The colônião plant is tall, cespitose and form A planta de colônião é de porte alto, cespitosa e forma dense clumps (KISSMANN, 1997). These characteristics make it difficult to create soil cover, in the case of mainly broadcast seeding without seed incorporation or soil turning – conditions that demand high seed amounts to obtain a high plant density per area and better space occupation by the plants. Based on the soil cover percentage in pre-sowing of the subsequent crop, in a colônião oversowing of a soybean crop, approximately 1300 seeds PCV would be necessary to cover at least 90% of the soil. This amount of seed is not viable economically.

Figure 3. Colônião plant density 35 days after the oversowing with different amounts of seed, over the percentage of soil cover by plants and shoot dry mass at 233 and 244 days after harvest, in the 2011/2012 and 2012/2013 seasons.

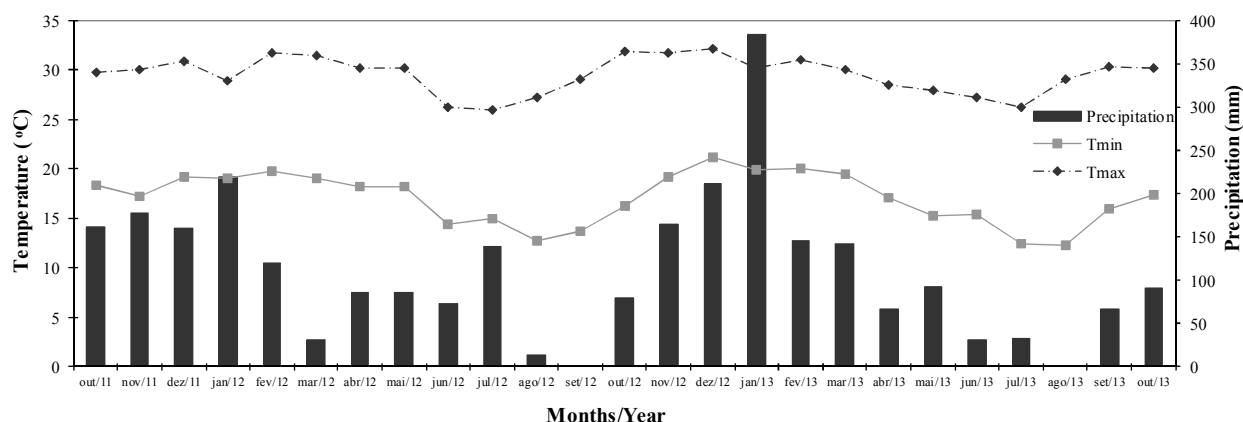


The plant density, even with the oversowing of 1000 seeds PVC, was unimpressive, reaching the maximum of 2.2 plants per m² (at 35 DAO, in the second year). However, the stand was higher in the 2011/2012 season and achieved 1.0 plant per m² when 1000 seed PVC was used. Simulating the colônião (*P. maximum* cv. Tanzânia) oversowing in pots, Pacheco et al. (2010) reported that when seeds were deposited on the soil surface and covered with soybean leaves and a few layers of soil, the forage emergence was similar to seeding at 1 cm soil depth. These data do not corroborate those obtained in the

current study because the colônião emergence when oversown in the soybean crop was unsatisfactory.

There was higher colônião emergence in the second year; however, the soil covered at 244 DAH did not interfere with the plants' increase. This result can be explained by the low rainfall between 04/14 to 05/26/2013 (Figure 4) and to the growth habits of colônião, which requires a more substantial increase in the plant density. There was less water available before and after the oversowing, but, during the plant establishment after the soybean harvest, the rainfall was more regular than in the second year.

Figure 4. Monthly mean values for the minimum and maximum temperature, over the monthly total precipitation, registered between October/2012 and October/2013.



Source: Agroclimatologic Station of Ciências Exatas Department from FCAV/UNESP localized to 2.0 and 0.5 km from the experimental areas in the 1st and 2nd year, respectively.

Based on the obtained results, it can be concluded that the braquiarião (*U. brizantha* cv. Marandu) oversowing at soybean stages R₅ and R₆ resulted in higher dry mass production when compared to stage R₈. Additionally, the amount of 600 seeds PCV was sufficient to obtain a soil cover percentage higher than 95%, which exceeded the satisfactory number of plants per m² and the dry mass.

Independent of the soybean development stage at the time of oversowing, colônio o colônio (*. maximum* cv. Aruana) was not promising for use in this type of sowing because of its low height and irregular soil cover, even at the higher seed amounts (1000 PCV).

Acknowledgements

The authors acknowledge the Fundação de Amparo à Pesquisa do Estado de São Paulo (FAPESP) for its support.

References

ALTMANN, N. *Sobressemeadura de pastagens*. [S.l.: s.n], 2010. Disponível em: <<http://www.sigmaac.com.br/sites/1200/1280/00000025.pdf>>. Acesso em: 29 jun. 2010.

BARDUCCI, R. S.; COSTA, C.; CRUSCIOL, C. A. C.; BORGHI, E.; PUTAROV, T. C.; SARTI, L. M. N.; Produção de *Brachiaria Brizantha* e *Panicum Maximum* com milho e adubação nitrogenada. *Revista Archivos de Zootecnia*, Córdoba, v. 58, n. 222, p. 211-222, 2009.

CORREIA, N. M.; LEITE, M. B.; FUZITA, W. E. Consórcio de milho com *Urochloa ruziziensis* e os efeitos na cultura da soja em rotação. *Bioscience Journal*, Uberlândia, v. 29, n. 1, p. 65-76, 2013.

KISSMANN, K. G. *Plantas infestantes nocivas*. 2. ed. São Paulo: BASF, 1997. 825 p.

KLUTHCOUSKI, J.; AIDAR, H. Implantação, condução e resultados obtidos com o sistema Santa Fé. In: KLUTHCOUSKI, J.; STONE, L. F.; AIDAR, H. (Ed.). *Integração lavoura-pecuária*. Santo Antônio de Goiás: EMBRAPA Arroz e Feijão, 2003. p. 407-459.

LARA-CABEZAS, W. A. R. Sobressemeadura com sementes de milheto revestidas no Triângulo Mineiro – MG: estudo preliminar. *Revista Plantio Direto*, Passo Fundo, v. 79, n. 1, p. 16-18, 2004.

PACHECO, L. P.; MONTEIRO, M. M. S.; SILVA, R. F.; SOARES, L. S.; FONSECA, W. L.; NÓBREGA, J. C. A.; PETTER, F. A.; ALCÂNTARA NETO, F.; OSAJIMA, J. A. Produção de fitomassa e acúmulo de nutrientes por plantas de cobertura no cerrado piauiense. *Bragantia*, Campinas, v. 72, n. 3, p. 237-246, 2013.

PACHECO, L. P.; PIRES, F. R.; MONTEIRO, F. P.; PROCÓPIO, S. O.; ASSIS, R. L.; CARMO, M. L.; PETTER, F. A. Desempenho de plantas de cobertura

em sobressemeadura na cultura da soja. *Pesquisa Agropecuária Brasileira*, Brasília, v. 43, n. 7, p. 815-823, 2008.

PACHECO, L. P.; PIRES, F. R.; MONTEIRO, F. P.; PROCÓPIO, S. O.; ASSIS, R. L. de; PETTER, F. A. Profundidade de semeadura e crescimento inicial de espécies forrageiras utilizadas para cobertura do solo. *Ciência e Agrotecnologia*, Lavras, v. 34, n. 5, p. 1211-1218, 2010.

PERIN, A.; SANTOS, R. H. S.; URQUIAGA, S.; GUERRA, J. G. M.; CECOM, P. R. Produção de fitomassa, acúmulo de nutrientes e fixação biológica de nitrogênio por adubos verdes em cultivo isolado e consorciado. *Pesquisa Agropecuária Brasileira*, Brasília, v. 39, n. 1, p. 35-40, 2004.

SILVA, W. B.; PETTER, F. A.; LIMA, L. B.; ANDRADE, F. R. Desenvolvimento inicial de *Urochloa ruziziensis* e desempenho agrônômico da soja em diferentes arranjos espaciais no cerrado Mato-Grossense. *Bragantia*, Campinas, v. 72, n. 2, p. 146-153, 2013.