



Journal of Applied Research and Technology

ISSN: 1665-6423

[jart@aleph.cinstrum.unam.mx](mailto:jart@aleph.cinstrum.unam.mx)

Centro de Ciencias Aplicadas y Desarrollo

Tecnológico

México

Zhang, Ji; Liu, Yu

Single Maneuvering Target Tracking in Clutter Based on Multiple Model Algorithm with Gaussian  
Mixture Reduction

Journal of Applied Research and Technology, vol. 11, núm. 5, octubre, 2013, pp. 641-652

Centro de Ciencias Aplicadas y Desarrollo Tecnológico

Distrito Federal, México

Available in: <http://www.redalyc.org/articulo.oa?id=47429697003>

- How to cite
- Complete issue
- More information about this article
- Journal's homepage in [redalyc.org](http://redalyc.org)

[redalyc.org](http://redalyc.org)

Scientific Information System

Network of Scientific Journals from Latin America, the Caribbean, Spain and Portugal

Non-profit academic project, developed under the open access initiative

# Single Maneuvering Target Tracking in Clutter Based on Multiple Model Algorithm with Gaussian Mixture Reduction

Ji Zhang<sup>1</sup>, Yu Liu<sup>\*2</sup>

<sup>1</sup> Department of Computer, North China Electric Power University  
Baoding, Hebei 071003, China

<sup>2</sup> Department of Electrical Engineering,  
University of New Orleans,  
New Orleans, LA 70148, US.

\*lyu2@uno.edu

## ABSTRACT

The measurement origin uncertainty and target (dynamic or/and measurement) model uncertainty are two fundamental problems in maneuvering target tracking in clutter. The multiple hypothesis tracker (MHT) and multiple model (MM) algorithm are two well-known methods dealing with these two problems, respectively. In this work, we address the problem of single maneuvering target tracking in clutter by combining MHT and MM based on the Gaussian mixture reduction (GMR). Different ways of combinations of MHT and MM for this purpose were available in previous studies, but in heuristic manners. The GMR is adopted because it provides a theoretically appealing way to reduce the exponentially increasing numbers of measurement association possibilities and target model trajectories. The superior performance of our method, comparing with the existing IMM+PDA and IMM+MHT algorithms, is demonstrated by the results of Monte Carlo simulation.

Keywords: Maneuvering target tracking, clutter, multiple model, multiple-hypothesis tracker, Gaussian mixture reduction.

## 1. Introduction

Two difficulties arise in the problem of single maneuvering target tracking in clutter: target (dynamic or/and measurement) model uncertainty and measurement origin uncertainty. Algorithms dealing with these two problems individually abound in previous studies [1-6].

First, target maneuvers incur target dynamic model uncertainty in tracking. The multiple model (MM) algorithms [6-9] were proposed and have been gaining prevalence to address this problem. Instead of modeling a target motion by a single dynamic model, a set of models are implemented in parallel in MM and the result is computed based on the outputs from all of these models.

Second, measurement origin uncertainty arises when false measurements (measurements not originated from a target) are received in a sensor scan. Many factors could contribute to the reception of false measurements. For example, clutter, thermal noise, electronic counter-measurements, so on and so forth. The multiple-hypothesis tracker (MHT) [4, 10-15] is a powerful

tool for this problem. It branches all possible (or several most probable) association hypotheses and the tracking result is obtained based on the results of all available hypotheses.

One similarity between MM and MHT is that their optimal implementations require exponentially increasing numbers of model sequences and hypotheses respectively, which make their optimal solutions infeasible in practice. In this work, MHT and MM are combined, and the numbers of model sequences and hypotheses are reduced in a joint way based on the Gaussian mixture reduction (GMR) [16-22]. Combinations of MHT and MM, especially the interacting-multiple model (IMM), were proposed in previous studies, but, in a straightforward and somewhat crude manner. That is, the two algorithms were simply put together to tackle the two problems one at a time and each algorithm functions separately without exploring the connection to the other one and to the mutual effects on the final performance. We propose the reduction based on GMR, which provides a more solid and appealing way than existing methods to

reduce jointly the numbers of model sequences and hypotheses. The density of a target state is a Gaussian mixture with each component corresponding to a model sequence and a hypothesis (under a linear Gaussian assumption). In our method, the number of Gaussian components is reduced by merging the “similar” ones, which are selected by a “distance” defined between two Gaussian components. Clearly, our method does a joint reduction instead of reducing the numbers of model sequences and hypotheses separately. Furthermore, GMR attempts to minimize the impact of merging to the original Gaussian mixture, which is theoretically more solid and better justified than conventional methods, e.g., GPBn or IMM. The superior performance of our method is demonstrated by the results of Monte Carlo simulation by comparing with the existing IMM+PDA and IMM+MHT algorithms.

This paper is organized as follows. The problem of single maneuvering target tracking in clutter is formulated in Section 2. The Gaussian mixture reduction is elaborated in Section 3. Multiple mode algorithm based on Gaussian mixture reduction is presented in Section 4 and its combination with MHT is given in Section 5. Numerical examples are given in Section 6 and conclusion remarks are made in Section 7.

## 2. Problem formulation

We consider the problem of single maneuvering target tracking in clutter, that is, we assume that only one target is presented in the surveillance region and it has the following first-order Markov jump linear motion models

$$x_k = F_{k-1}^p x_{k-1}^p + B_{k-1}^p u_{k-1}^p + G_{k-1}^p w_{k-1}^p \quad (1)$$

and the measurement model is

$$z_k = H_k x_k + v_k \quad (2)$$

Where  $p=1, \dots, m$ , and  $m$  are the index and total number of motion models, respectively,  $w_k^p$  and  $v_k$  are mutually uncorrelated zero-mean white Gaussian noise sequences with covariances  $Q_K^p$

and  $R_k$ , respectively, and are independent of the initial target state. Denote  $\pi(q, p) = P\{m_k^q | m_{k-1}^p\}$

as the model transition probability, where  $m_k^p$  is the event that the  $p$ th model is in effect at time  $k$ . The model uncertainty problem must be addressed in a tracking algorithm because in most applications (except for a cooperative target) we are not certain which model is in effect at each time  $k$ . The prevailing method is MM [6].

Furthermore, false measurements from clutter or thermal noise may present in each sensor scan. That is, multiple measurements may be received at each sensor scan, rendering their origins uncertain. Most target tracking algorithms dealing with clutter need to address this data association problem explicitly, for example, the nearest or strongest neighbor filter [23-25], probabilistic data association filter [26] and the more powerful (of course, more complicated) multiple hypothesis tracker (MHT) [10,11]. In this work, it is assumed that: a) all the measurements are independent; b) false measurements are also independent to the target state; c) one and only one measurement is originated from a target.

Combinations of MM and data association algorithms to deal with maneuvering target tracking in clutter exist. However, for most cases they were combined in rather heuristic ways that their connections and their mutual effects on the final performance are not explored. In this work, we propose an algorithm based on MM and MHT, where they are integrated by Gaussian mixture reduction.

## 3. Gaussian mixture reduction

Approximating a Gaussian mixture density with another Gaussian mixture density of a reduced number of components by minimizing the “approximation error” in some sense leads to the Gaussian mixture reduction (GMR) problem [16-22]. Constraints, for example, maintaining the grand mean and covariance, may be further imposed to the problem. The optimal solution may be obtained by solving a high dimensional constrained nonlinear optimization problem which is mathematically intractable for most applications. Rather than direct search of Gaussian components

for the reduced mixture, the approximation can be obtained by merging the components in the original mixture. Components to be merged are selected based on their “distance”, to be defined. However, this is actually equivalent to an assignment problem, which is NP hard. Note that even if the optimal merging is achieved, it is not necessary the optimal solution to the GMR problem in general, because the Gaussian components in the optimal solution may not be able to be obtained by merging.

There were many distances proposed for two Gaussian components. They can be categorized into two classes: global distance and local distance. Denote  $f(x)$  the original Gaussian mixture density, and  $f_{ij}(x)$  the reduced Gaussian mixture density by merging the  $i$ th and  $j$ th components. Then, the global distances of components  $i$  and  $j$  in a mixture are defined by the difference between the densities  $f(x)$  and  $f_{ij}(x)$ , while local distances are defined in terms of the difference between the two Gaussian components. The global distance is preferred for GMR problem because it considers the overall performance of merging. The PDF correlation coefficient is a distance like measures widely used in statistics [27,28]. The Kullback-Leibler (KL) divergence may be another option [21], but they cannot be evaluated analytically between two Gaussian mixtures, see [29] and reference therein for some numerical methods. Runnalls [21] proposed an upper bound of KL divergence to serve as a distance which is, however, a local one. We adopt the distance proposed by Williams and Mayback [18,19]---the integral squared difference (ISD), which can be analytically evaluated between two Gaussian mixture densities  $f(x)$  and  $g(x)$ . The ISD is defined as

$$D = \int (f(x) - g(x))^2 dx \quad (3)$$

It is a global distance and can be evaluated analytically between any two Gaussian mixture densities:

$$D = J_{ff} + J_{gg} + J_{fg}$$

Where

$$J_{ff} = \sum_i^{n_f} \sum_j^{n_f} w_i w_j N(\mu_i; \mu_j, P_i + P_j)$$

$$J_{gg} = \sum_i^{n_g} \sum_j^{n_g} \bar{w}_i \bar{w}_j N(\bar{\mu}_i; \bar{\mu}_j, \bar{P}_i + \bar{P}_j)$$

$$J_{fg} = \sum_i^{n_f} \sum_j^{n_g} w_i \bar{w}_j N(\mu_i; \bar{\mu}_j, P_i + \bar{P}_j)$$

and  $\{w_i, \mu_i, P_i\}$  and  $\{\bar{w}_i, \bar{\mu}_i, \bar{P}_i\}$  are the weights, means and covariances of the  $i$ th Gaussian components in  $f(x)$  and  $g(x)$ , respectively. Efficient algorithms to compute the distance were proposed in [19].

Once the distance between Gaussian components is defined, “close” components should be merged. For  $n$  Gaussian components with weights  $w_i$ , means  $\mu_i$  and covariance  $P_i$ , they are merged by

$$w = \sum_{i=1}^n w_i, \quad \mu = \frac{1}{w} \sum_{i=1}^n w_i \mu_i \quad (4)$$

$$P = \frac{1}{w} \sum_{i=1}^n w_i [P_i + (\mu_i - \mu)(\mu_i - \mu)'] \quad (5)$$

Therefore, the grand mean and covariance are preserved. As mentioned before, optimal merging is difficult to achieve, hence, many efficient suboptimal procedures were proposed. The top-down reduction algorithms based on greedy methods were proposed in [18,19,21], where two of the components are selected to merge at each iteration. The iteration stops until the number of components reduces to a threshold  $M$ . Besides, the reduction algorithm based on clustering was proposed in [30]. The dissimilarity matrix, which contains pairwise distances between any two components, is computed and all Gaussian components are clustered into  $M$  clusters. The components in the same cluster are merged. Different clustering algorithms [30-32] (e.g.,  $k$ -means,  $k$ -medoids, hierarchical clustering, etc.) are optional.

#### 4. Multiple model algorithm based on Gaussian mixture reduction

First, we elaborate the MM algorithm based on GMR. As explained in the next section, it can be readily extended to incorporate the MHT. The optimal MM has to consider all the possible model trajectories, which is infeasible in practice due to the combinatorial explosion. Many algorithms were proposed to reduce the number of model trajectories [6]. They can be classified as: a) methods based on hard decision, such as the B-Best algorithm, which keeps the most probable one or a few model sequences and prunes the rest; b) methods based on soft decision, such as the GPBn algorithm, which merges those sequences with common model trajectories in the last  $n$  steps. In general, the algorithms based on soft decision outperform those based on hard decision. However, in GPBn there is no solid ground to justify why sequences with some common parts should be merged. These common histories do not necessarily make the resulting Gaussian components being “close” to each other. Consequently, the merging may not lead to a good performance. Comparing with the merging methods in GPBn or IMM, the MM based on GMR [18] is better justified—the Gaussian components with “small distance”, rather than “similar model trajectory”, are combined. Although the reduction procedures elaborated in the previous section do not merge the Gaussian components optimally, it is suffice to rely on these suboptimal but efficient procedures to achieve a better performance than the existing methods. The idea is straightforward. All the combinations of Gaussian components up to time  $k-1$  and  $m$  system models at time  $k$  are considered, resulting in a larger set of Gaussian components. Then, GMR is used to reduce the number of components to a pre-specified number  $M$ . One cycle of MM based GMR is given below:

(1). Assume the Gaussian mixture density of target state at  $k-1$  is

$$f(x_{k-1} | Z^{k-1}) \approx \sum_{j=1}^M \tilde{w}_{k-1}^j N_{k-1}^j$$

Meaning that there are  $M$  Gaussian components

$$N_{k-1}^j = N(x; \hat{x}_{k-1}^j, P_{k-1}^j), \quad j=1, \dots, M$$

with the weights  $\tilde{w}_{k-1}^j$ .  $\hat{x}_{k-1}^j$  and  $P_{k-1}^j$  are the state estimate and its MSE matrix respectively, in the  $j$ th Gaussian component. Assume the component-to-model transition probability  $P\{m_k^p | N_{k-1}^j\}$  at  $k-1$  is available (computation of this probability is given in step 6).

(2). Model conditional filtering at time  $k$ :

Denote  $C_k^i$  the  $i$ th event in the set  $\{m_k^p, N_{k-1}^j\}_{j=1, \dots, M}^{p=1, \dots, m}$ . Then the conditional posterior density  $f(x_k | C_k^i, Z^k)$  can be computed by Bayesian rule. For a linear Gaussian system (conditioned on a model sequence), Kalman filter applies. Clearly, there are  $mM$  different events  $C_k^i$  and each  $f(x_k | C_k^i, Z^k)$  is Gaussian distributed.

(3). Component probability update:

For each  $C_k^i$ , its posterior probability is updated by

$$\begin{aligned} w_k^i &\stackrel{\Delta}{=} P\{C_k^i | Z^k\} = P\{m_k^p, N_{k-1}^j | Z^k\} \\ &= \frac{f(z_k | m_k^p, N_{k-1}^j, Z^{k-1}) P\{m_k^p, N_{k-1}^j | Z^{k-1}\}}{f(z_k | Z^{k-1})} \end{aligned}$$

Where

$$\begin{aligned} f(z_k | m_k^p, N_{k-1}^j, Z^{k-1}) &= \int f(z_k | m_k^p, x_k) \\ &\quad \times f(x_k | m_k^p, N_{k-1}^j, Z^{k-1}) dx_k \end{aligned}$$

$$P\{m_k^p, N_{k-1}^j | Z^{k-1}\} = P\{m_k^p | N_{k-1}^j\} \tilde{w}_{k-1}^j$$

Note that as mentioned in Step 1,  $P\{m_k^p | N_{k-1}^j\}$  is computed at time  $k-1$ .

## (4). Gaussian mixture reduction:

Reduce the Gaussian mixture

$$f(x_k | Z^k) = \sum_i^{mM} w_k^i f(x_k | C_k^i, Z^k)$$

to a mixture with  $M$  components based on a GMR procedure elaborated in the previous section, that is,

$$\sum_i^{mM} w_k^i f(x_k | C_k^i, Z^k) \xrightarrow{\text{merge}} \sum_{j=1}^M \tilde{w}_k^j N_k^j$$

Because  $N_k^j$  is obtained by merging the Gaussian components corresponding to some  $C_k^i$ , an  $m \times 1$  auxiliary vector  $a_k^j$  is constructed for each  $N_k^j$  to record the weight (or portion) of each model  $m_k^p$  in  $N_k^j$ , that is,

$$\begin{aligned} a_k^j(p) &= P\{m_k^p | N_k^j\} \\ &= \frac{1}{\tilde{w}_k^j} \sum_{i=1}^{M_k} w_k^i I(m_k^p \in C_k^i) I(C_k^i \text{ is merged in } N_k^j) \\ p &= 1, 2, \dots, m \end{aligned} \quad (6)$$

Where  $I(\cdot)$  is the indicator function. Note that unlike GPBn method, after merging, each component  $N_k^j$  does not have a clear physical meaning.

## (5). Estimation fusion:

The overall density of target state is

$$f(x_k | Z^k) \approx \sum_{j=1}^{M_k} \tilde{w}_k^j N_k^j \quad (7)$$

## (6). component-to-model transition probability:

$$\begin{aligned} P\{m_{k+1}^p | N_k^j\} &= \sum_{i=1}^m P\{m_{k+1}^p | m_k^i\} P\{m_k^i | N_k^j\} \\ &= \pi(p, :) a_k^j \end{aligned} \quad (8)$$

Where  $\pi(p, :)$  is the  $p$ th row of the transition probability matrix  $\pi$  and  $a_k^j = [a_k^j(1), \dots, a_k^j(m)]'$ .

(7).  $k=k+1$  and loop to Step 2.

If dealing with a nonlinear system, each conditional density  $f(x_k | C_k^i, Z^k)$  can be approximated by a moment matching Gaussian density, similar as the Gaussian filter [33] does. Although the GMR algorithms do not reduce the Gaussian mixture optimally, they are based on a more solid guideline for merging than the GPBn methods, hence should result in better performance.

**5. Combining MM and MHT based on GMR**

Similar to MM, which was proposed to address the problem of target model uncertainty, MHT was proposed [10, 11] to address the problem of measurement origin uncertainty for single or multiple targets tracking in clutter.

The MHT is a multi-scan association method. For simplicity, we assume: a) perfect detection probability, i.e.,  $P_d = 1$  (for  $P_d < 1$ , all the derivation follows similarly but more tedious); b) each measurement only has one source (either the target or clutter) and one target can at most generate one measurement; c) the clutter and true target measurement are independent. Based on these assumptions, MHT generates and propagates hypotheses  $H_k^i$ . Each hypothesis specifies one possible association between the measurements  $Z^k = \{z_1, \dots, z_k\}$  and the target, where  $z_k = \{z_k^1, z_k^2, \dots, z_k^{m_k^z}\}$ , and  $m_k^z$  is the total (validated) number of measurements at scan  $k$ . For single target tracking, each  $z_k^j$  leads to two association possibilities:

- It is a continuation of the existing track.
- It is from clutter.

Similar to MM algorithm, the combinatorial explosion must be addressed to make the MHT practical. Denote  $h_k^q$  the event that  $z_k^q$  is

associated to the target at time  $k$ . Actually the MHT for single target tracking can be viewed as a MM algorithm. At each sensor scan, each  $h_k^q$  can be viewed as a “model”. Note that the number of the “models” depends on actual number of measurements at each scan  $k$ . Validation gate may

be applied to reduce the number of false measurements. Combining with  $H_{k-1}^i$ , new set of hypotheses  $\{h_k^q, H_{k-1}^j\}_{j=1, \dots, m_{k-1}^H, q=1, \dots, m_k^z}$  are generated and they specify all the association histories up to time  $k$ , analogous to the model trajectories in MM algorithm.

1	<p>Initialized the filter:</p> <p>Only one Gaussian component <math>N_0^1 = N(x; \hat{x}_0^1, P_0^1)</math> is initialized;</p> <p><math>\tilde{w}_0^1 = 1, \quad a_0^1(j) = 1/m, \quad j = 1, \dots, m.</math></p>
2	<p>Model conditional filter at time <math>k</math>:</p> <p>For each Gaussian component <math>N_{k-1}^j = N(x; \hat{x}_{k-1}^j, P_{k-1}^j),</math></p> <p>estimate <math>\hat{x}_k^{lj}</math> and <math>P_k^{lj}</math> by Kalman filter based on each model <math>\tilde{m}_k^j = \{m_k^p, h_k^q\}</math></p> <p><math>\hat{x}_{k k-1}^{lj} = F_{k-1}^p \hat{x}_{k-1}^j + B_{k-1}^p u_{k-1}^p, \quad z_{k k-1}^{lj} = H_k \hat{x}_{k k-1}^{lj}</math></p> <p><math>P_{k k-1}^{lj} = F_{k-1}^p P_{k-1}^j (F_{k-1}^p)' + G_{k-1}^p Q_k^p (G_{k-1}^p)'</math></p> <p><math>S_k^{lj} = (H_k P_{k k-1}^{lj} H_k' + R_k)^{-1}, \quad K_k = P_{k k-1}^{lj} H_k' S_k^{lj}</math></p> <p><math>\hat{x}_k^{lj} = \hat{x}_{k k-1}^{lj} - K_k (z_k^q - z_{k k-1}^{lj})</math></p> <p><math>P_k^{lj} = (I - K_k H_k) P_{k k-1}^{lj} (I - K_k H_k)' + K_k R_k K_k'</math></p> <p>Where <math>z_k^q</math> is the hypothesized true measurement based on <math>h_k^q.</math></p>
3	<p>Component weights update:</p> <p>Each <math>\{\hat{x}_k^{lj}, P_k^{lj}\}</math> forms a Gaussian component. Denote <math>C_k^i</math> as the <math>i</math>th one of them, i.e., <math>C_k^i = N(x; \hat{x}_k^{lj}, P_k^{lj})</math> for each <math>j</math> and <math>l</math>.</p> <p>Compute the weight <math>w_k^i = \frac{1}{C} N(z_k^q - z_{k k-1}^{lj}; 0, S_k^{lj}) P\{m_k^p   N_{k-1}^j\} \tilde{w}_{k-1}^j.</math></p> <p><math>P\{m_k^p   N_{k-1}^j\}</math> is given in Equation (8).</p>
4	<p>Gaussian mixture reduction:</p> <p>If the number of <math>C_k^i</math> is less than <math>M</math>, then no reduction is needed.</p> <p>Otherwise, compute dissimilarity matrix <math>D_m</math> for all the components <math>C_k^i.</math></p> <p>Cluster all <math>C_k^i</math> into <math>M</math> clusters.</p> <p>Merge all the components in the same cluster by Equations (4) and (5):</p> <p><math>\{C_k^i, w_k^i\} \xrightarrow{\text{merge}} \{N_k^j, \tilde{w}_k^j\}</math></p> <p>Compute <math>a_k^j(p)</math> and <math>P\{\tilde{m}_{k+1}^l   N_k^j\}</math> by Equations (6) and (8), respectively.</p>
5	<p>Estimation fusion:</p> <p>Merge <math>N_k^j</math> to output the overall estimate <math>\hat{x}_k</math> and MSE <math>P_k</math>:</p> <p><math>\hat{x}_k = \sum_j^M \tilde{w}_k^j \hat{x}_k^j</math></p> <p><math>P_k = \sum_i^M \tilde{w}_k^j [P_K^j + (\hat{x}_k^j - \hat{x}_k)(\hat{x}_k^j - \hat{x}_k)']</math></p>

Table 1. Algorithm of MM-MHT based on GMR.

The MM method based on GMR can be directly extended to deal with clutter. The resulting algorithm is denoted as MMG (MM-MHT based on GMR). Based on each motion model  $m_k^p$  and each association event  $h_k^q$ , a set of new “models” can be generated  $\{\tilde{m}_k^l\} = \{m_k^p, h_k^q\}_{p=1, \dots, m_k^z}^{q=1, \dots, m_k^z}$  at time  $k$ . The MM algorithm in previous section can be directly applied with only minor modifications. First, the model transition probability  $\pi$  is replaced by

$$\begin{aligned} P\{\tilde{m}_k^{l'} | \tilde{m}_{k-1}^l\} &= P\{\{m_k^p, h_k^q\} | \{m_{k-1}^i, h_{k-1}^j\}\} \\ &= P\{m_k^p | m_{k-1}^i\} P\{h_k^q | h_{k-1}^j\} \\ &= \frac{\pi_{pi}}{m_k^z} \end{aligned}$$

Where the assumption that the target model and association event are conditionally independent is made. Second, the likelihood function becomes

$$f(z_k | x_k, \tilde{m}_k^l) = \prod_{i=1}^{m_k^z} f(z_k^i | x_k, \tilde{m}_k^l) = C f(z_k^q | x_k, \tilde{m}_k^l)$$

Where  $C$  is a constant which depends on the clutter density, and  $z_k^q$  is the hypothesized true measurement. A detailed algorithm for a linear Gaussian system with first-order Markovian model jumps is given in Table 1.

Clearly, MMG reduces the numbers of model trajectories and association hypotheses jointly that is, the target models and association hypotheses which to be merged depend on the “closeness” of their resulting estimates. Existing methods made the reduction separately. For example, the IMM+MHT method [18,20] reduces the number of association hypotheses by GMR, and IMM is used in each hypothesis. The separate reduction ignores the connection between the hypotheses and model trajectories as well as their mutual effects on the resulting estimation accuracy.

## 6. Numerical examples

The performance of our algorithm is demonstrated by the Monte Carlo simulation. All the performance measures are calculated based on 1000 runs.

### 6.1 Simulation scenario

Define the target state as:

$$x_k = [x, \dot{x}, y, \dot{y}]_k'$$

Where  $\{x, y\}$  are the Cartesian coordinates of target position in a 2D plane and  $\{\dot{x}, \dot{y}\}$  are the corresponding velocities. The target dynamic models are given in Equation 1 with five constant acceleration input levels  $u^p$ , which are given in Table 2. The matrices in Equation 1 are given below:

model	acceleration
$p=1$	$[0, 0]'$
$p=2$	$[0, 2]'$
$p=3$	$[2, 0]'$
$p=4$	$[0, -2]'$
$p=5$	$[-2, 0]'$

Table 2. Acceleration input  $u^p$ .

$$\begin{aligned} F_k^p = F &= \begin{bmatrix} 1 & 0 & 0 & 0 \\ 0 & T & 0 & 0 \\ 0 & 0 & 1 & 0 \\ 0 & 0 & 0 & T \end{bmatrix}, \quad B_k^p = B = \begin{bmatrix} 0 & 0 \\ T & 0 \\ 0 & 0 \\ 0 & T \end{bmatrix} \\ F_k^p = F &= \begin{bmatrix} T & 0 \\ 1 & 0 \\ 0 & T \\ 0 & 1 \end{bmatrix} \end{aligned}$$

Where  $T=1s$  is the sample interval. Assume a linear measurement model (Equation 2):

$$H_k^p = H = \begin{bmatrix} 1 & 0 & 0 & 0 \\ 0 & 0 & 1 & 0 \end{bmatrix}$$



The covariances of the process noise and the measurement noise are:

$$Q_k^p = Q = \text{diag}([1 \ 1])$$

$$R_k^p = R = \text{diag}([10 \ 10])$$

Note that the target follows an (almost) constant velocity (CV) model if the acceleration input is zero, and it follows an (almost) constant acceleration (CA) model for non-zero input. In each MC run, 45 steps are simulated. The target starts with the CV model and has random model switches at  $k=16$  and  $k=30$ . The numbers of false measurements are i.i.d. Poisson distributed with spatial density  $\lambda$ . The false measurements are uniformly distributed over the surveillance region. Validation gate may be used to reduce the number of false measurements in the algorithm. All the filters have the same initial estimate

$$\hat{x}_0 = [250000 \ -100 \ 2000000 \ -300]'$$

$$P_0 = \text{diag}([1000, 10, 1000, 10])$$

The true initial state of the target in each MC run is generated by:

$$x_0 \sim N(x; \hat{x}_0, P_0)$$

Note that the set of target dynamic models used in each filter matches the model set of true target motion, that is, there is no model-set mismatch between the truth and filters. Admittedly, this is ideal and most often not true in practice. However, tackling the problem of model-set mismatch is beyond this work.

## 6.2 Performance measure

The following performance measures are evaluated:

1. Root mean square errors (RMSE) of position and velocity. They reveal the estimation accuracy of each algorithm.

2. Non-credibility index (NCI):

$$\gamma_K = \frac{10}{I} \sum_{i=1}^I |\log_{10}(\rho_k^i)|$$

3. Inclination index (I.I.):

$$\nu_K = \frac{10}{I} \sum_{i=1}^I \log_{10}(\rho_k^i)$$

Where

$$\rho_k^{[i]} = \frac{(\tilde{x}_k^{[i]})'(\hat{P}_k^{[i]})^{-1}\tilde{x}_k^{[i]}}{(\tilde{x}_k^{[i]})'(\hat{P}_k)^{-1}\tilde{x}_k^{[i]}}, \quad \hat{P}_k = \frac{1}{I} \sum_{i=1}^I \tilde{x}_k^{[i]}(\tilde{x}_k^{[i]})'$$

And  $[i]$  is the index of MC runs. The filter is credible if NCI is close to zero, meaning that the estimated MSE is close to the true MSE. I.I. shows the inclination (pessimistic or optimistic) of the filter. If I.I. is larger than zero, then the filter tends to be optimistic, meaning that the estimated MSE is smaller than the truth. If I.I. is smaller than zero, then the filter is pessimistic. See [34,35] for more details about NCI and I.I..

## 6.3 Comparative methods

Our method is compared with the following algorithms:

*IMM+PDA*: The IMM method is used to deal with the model uncertainty. The standard KF in IMM is replaced by the PDA filter which deals with the measurement origin uncertainty.

*IMM+MHT*: The MHT is modified by replacing KF by IMM. The numbers of hypotheses are reduced by GMR. Each Gaussian component corresponds to a hypothesis and is approximated by the fusion output of IMM.

## 6.4 Simulation results

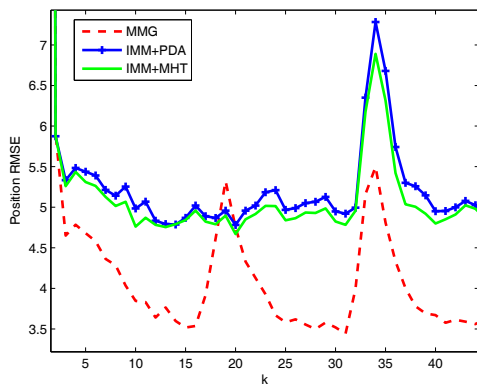
Case 1: A moderate density of clutter is considered.

We set  $\lambda = 3 \times 10^{-3}$  (unit  $m^{-2}$ ).  $M=10$  Gaussian components (or hypotheses) are maintained in MMG and IMM+MHT. The results are given in Figure 1. MMG has the best performance in terms of the position RMSE and velocity RMSE, where the two peaks of MMG correspond to the occurrences of model switch. The IMM based methods are more robust to the switch from CV model to the other models because there is no error peak at the time of the first model switch. Also, MMG has the lowest NCI for most of the time.

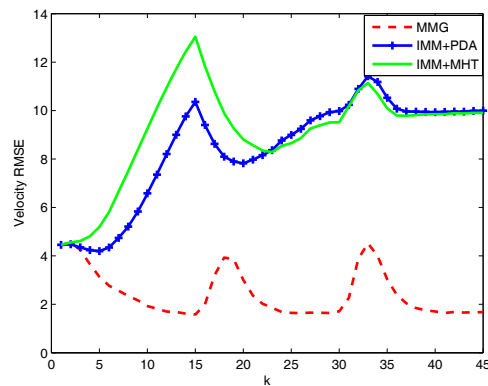
From I.I., it is clear that MMG is constantly pessimistic except at the transient steps while IMM+PDA is constantly optimistic. The IMM+MHT method does not show any consistent pattern.

Case 2: The clutter density is increased to  $\lambda = 3 \times 10^{-3}$  (unit  $m^{-2}$ ).  $M=15$  components (or hypotheses) are maintained in MMG and IMM+MHT methods. Again, MMG outperforms the other two

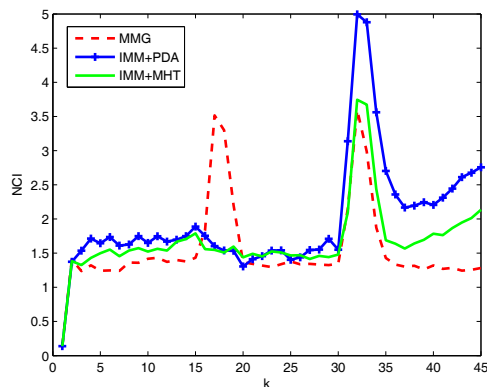
algorithms in terms of estimation accuracy for most of the time. Similar to Case 1, IMM+PDA and IMM+MHT are not sensitive to the switch from CV model to the other models. All the filters have larger estimation errors than those in Case 1. This makes sense due to the increase of clutter density. The NCI and I.I. of IMM+PDA become much worse than the other two algorithms, meaning that the PDA is more sensitive to the clutter density.



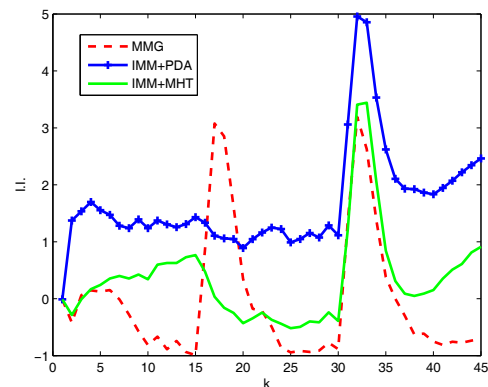
(a) Position RMSE



(b) Velocity RMSE

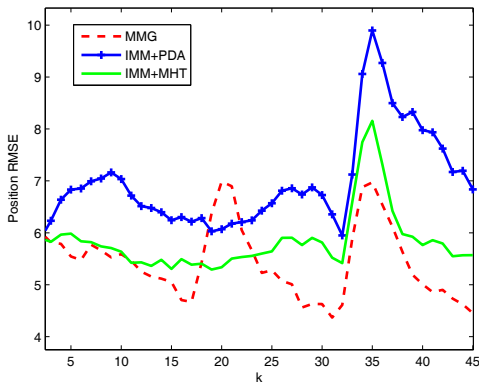


(c) NCI

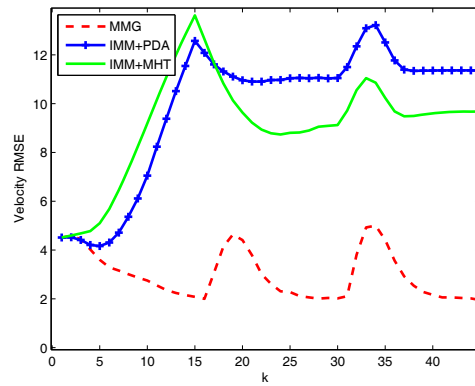


(d) I.I.

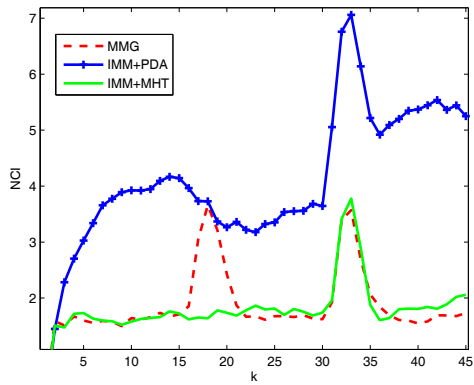
Figure 1. Simulation results for Case 1. Figures. 1(a) and 1(b) show the position RMSE and velocity RMSE, respectively. The NCI and I.I. are given in Figures. 1(c) and 1(d), respectively. MMG has better performance for most of the time, except for the steps right after a model switch.



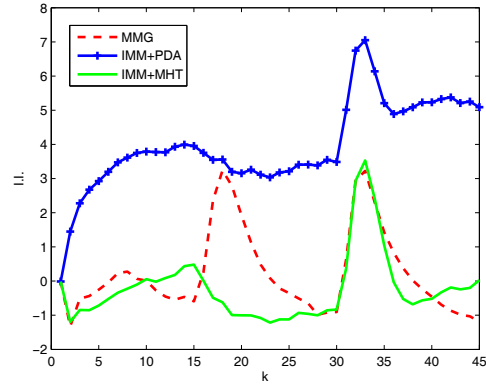
(a) Position RMSE



(b) Velocity RMSE



(c) NCI



(d) II

Figure 2. Simulation results for Case 2. Figures 2(a) and 2(b) show the position RMSE and velocity RMSE, respectively. The NCI and I.I. are given in Figures 2(c) and 2(d), respectively. Comparing with Case 1, due to the increase of clutter density, all the algorithms have slightly larger position RMSE and velocity RMSE, as expected. However, the IMM+PDA has much worse NCI and I.I. than those in Case 1.

## 7. Conclusions

An algorithm (i.e., MMG) combining multiple model (MM) method and multiple hypothesis tracker (MHT) based on Gaussian mixture reduction (GMR) is proposed in this work to address the problem of single maneuvering target tracking in clutter. MM and MHT are two well-known methods to cope with the target model uncertainty and

measurement origin uncertainty, respectively. Existing methods combined these two algorithms heuristically, where the number of hypotheses in MHT and the number of model trajectories in MM are reduced separately. In MMG, they are reduced jointly based on GMR. It is theoretically more appealing and has superior performance, which is demonstrated when comparing with the existing IMM+PDA algorithm and IMM+MHT algorithm.

## Acknowledgments

This research was supported by the Fundamental Research Funds for the Central Universities (China), project No. 12QN41.

## References

- [1] Y. Bar-Shalom and T. E. Fortmann, *Tracking and Data Association*. Academic Press, 1988.
- [2] Y. Bar-Shalom, Ed., *Multitarget-Multisensor Tracking: Advanced Applications*. Artech House, 1990.
- [3] Y. Bar-Shalom and X. R. Li, *Multitarget-Multisensor Tracking: Principles and Techniques*. Storrs, CT: YBS Publishing, 1995.
- [4] S. S. Blackman and R. Popoli, *Design and Analysis of Modern Tracking Systems*. Artech House, 1999.
- [5] Y. Bar-Shalom and W. D. Blair, Eds., *Multitarget-Multisensor Tracking: Applications and Advances Volume III*. Artech House, 2000.
- [6] X. R. Li and V. P. Jilkov, "Survey of maneuvering target tracking — part V: Multiple-model methods," *IEEE Transaction on Aerospace and Electronic Systems*, vol. 41, no. 4, pp. 1255–1321, Oct. 2005.
- [7] G. A. Ackerson and K. S. Fu, "On state estimation in switching environments," *IEEE Transactions on Automatic Control*, vol. 12, no. 1, pp. 10–17, 1970.
- [8] C. B. Chang and M. Athans, "State estimation for discrete system with switching parameters," *IEEE Transactions on Aerospace and Electronic Systems*, vol. 3, no. 14, pp. 418–425, 1978.
- [9] H. A. P. Blom and Y. Bar-Shalom, "The interacting multiple model algorithm for systems with Markovian switching coefficients," *IEEE Transactions on Automatic Control*, vol. 33, no. 8, pp. 780–783, August 1988.
- [10] R. A. Singer, R. G. Sea, and K. B. Housewright, "Derivation and evaluation of improved tracking filters for use in dense multitarget environments," *IEEE Transactions on Information Theory*, vol. 20, no. 4, pp. 423–432, July 1974.
- [11] D. B. Reid, "An algorithm for tracking multiple targets," *IEEE Transactions on Automatic Control*, vol. 24, no. 6, pp. 843–854, December 1979.
- [12] S. Mori, C.-Y. Chong, E. Tse, and R. P. Wishner, "Tracking and classifying multiple targets without a priori identification," *IEEE Transactions on Automatic Control*, vol. 31, no. 5, pp. 401–409, May 1986.
- [13] W. Koch and G. V. Keuk, "Multiple hypothesis track maintenance with possibly unresolved measurements," *IEEE Transactions on Aerospace and Electronic Systems*, vol. 33, no. 3, pp. 883–892, July 1997.
- [14] S. S. Blackman, "Multiple hypothesis tracking for multiple target tracking," *IEEE Aerospace and Electronic Systems Magazine*, vol. 19, no. 1, pp. 5–18, January 2004.
- [15] T. Sathyan, S. Arulampalam, and M. Mallick, "Multiple hypothesis tracking with multiframe assignment using range and range-rate measurements," in *Proceedings of 14th International Conference on Information Fusion*, Chicago, IL, July 2011.
- [16] D. J. Salmond, "Mixture reduction algorithms for target tracking in clutter," in *Proceedings of SPIE Signal and Data Processing of Small Targets*, vol. 1305, October 1990, pp. 434–445.
- [17] M. West, "Approximating posterior distributions by mixtures," *Journal of the Royal Statistical Society Series B Methodological*, vol. 55, no. 2, pp. 409–422, 1993.
- [18] J. L. Williams and P. S. Mayback, "Cost-function-based Gaussian mixture reduction for target tracking," in *Proceedings of the 6th International Conference on Information Fusion*, Cairns, Australia, July 2003.
- [19] J. L. Williams, "Gaussian mixture reduction for tracking multiple maneuvering targets in clutter," M.S.E.E, Air Force Institute of Technology, Wright-Patterson Air Force Base, OH, 2003.
- [20] P. S. Mayback and B. D. Smith, "Multiple model tracker based on Gaussian mixture reduction for maneuvering targets in clutter," in *Proceedings of 8th International Conference on Information Fusion*, vol. 1, 2005, pp. 40–47.
- [21] A. R. Runnalls, "Kullback-Leibler approach to Gaussian mixture reduction," *IEEE Transactions on Aerospace and Electronic Systems*, vol. 43, no. 3, pp. 989–999, July 2007.
- [22] M. Huber, P. Krauthausen, and U. D. Hanebeck, "Superficial Gaussian mixture reduction," in *Proceedings of the IEEE ISIF Workshop on Sensor Data Fusion Trends Solutions Applications SDF*, 2011.
- [23] X. R. Li and Y. Bar-Shalom, "Tracking in clutter with nearest neighbor filters: analysis and performance," *IEEE Transactions on Aerospace and Electronic Systems*, vol. 32, no. 3, pp. 995–1010, July 1996.

- [24] D. Lerro and Y. Bar-Shalom, "Automated tracking with target amplitude information," in Proceedings of American Control Conference, San Diego, CA, May 1990, pp. 2875–2880.
- [25] X. R. Li and Y. Bar-Shalom, "Theoretical analysis and performance prediction of tracking in clutter with strongest neighbor filters," in Proceedings of 34th IEEE Conference on Decision and Control, New Orleans, LA, December 1995, pp. 2758–2763.
- [26] Y. Bar-Shalom and E. Tse, "Tracking in a cluttered environment with probabilistic data association," *Automatica*, vol. 11, no. 5, pp. 451–460, September 1975.
- [27] I. Vajda, *Theory of Statistical Inference and Information*. Dordrecht, The Netherlands: Kluwer Academic Publishers, 1989.
- [28] L. Pardo, *Statistical Inference Based on Divergence Measures*. Boca Raton, FL, USA: Chapman & Hall/CRC, 2006.
- [29] J. R. Hershey and P. A. Olsen, "Approximating the Kullback Leibler divergence between Gaussian mixture models," in Proceedings of IEEE International Conference on Acoustics, Speech and Signal Processing, Honolulu, HI, April 2007, pp. IV–317 – IV–320.
- [30] D. Schieferdecker and M. F. Huber, "Gaussian mixture reduction via clustering," in Proceedings of 12th International Conference on Information Fusion, Seattle, WA, USA, July 2009, pp. 1536 –1543.
- [31] S. Theodoridis and K. Koutroumbas, *Pattern Recognition*, 3rd ed. Academic Press, Inc., 2006.
- [32] T. Hastie, R. Tibshirani, and J. Friedman, *The Elements of Statistical Learning: Data Mining, Inference, and Prediction*, 2nd ed. Springer, 2009.
- [33] K. Ito and K. Xiong, "Gaussian filters for nonlinear filtering problems," *IEEE Transactions on Automatic Control*, vol. 45, no. 5, pp. 910–927, May 2000.
- [34] X. R. Li, Z. Zhao, and V. P. Jilkov, "Practical measures and test for credibility of an estimator," in Proceedings of Workshop on Estimation, Tracking, and Fusion — A Tribute to Yaakov Bar-Shalom, Monterey, CA, USA, May 2001, pp. 481–495.
- [35] X. Li and Z. Zhao, "Measuring estimator's credibility: Noncredibility index," in Proceedings of the 9th International Conference on Information Fusion, 2006, pp. 1–8.