



Rem: Revista Escola de Minas

ISSN: 0370-4467

editor@rem.com.br

Universidade Federal de Ouro Preto  
Brasil

Batista Mazzinghy, Douglas; Cabello Russo, José Francisco; Galéry, Roberto; Schneider, Claudio Luiz  
Simulations of Vertimill Pilot Scale tests for Itabirite

Rem: Revista Escola de Minas, vol. 68, núm. 1, enero-marzo, 2015, pp. 109-114

Universidade Federal de Ouro Preto

Ouro Preto, Brasil

Available in: <http://www.redalyc.org/articulo.oa?id=56438403015>

- How to cite
- Complete issue
- More information about this article
- Journal's homepage in redalyc.org

redalyc.org

Scientific Information System

Network of Scientific Journals from Latin America, the Caribbean, Spain and Portugal

Non-profit academic project, developed under the open access initiative

# Simulations of Vertimill Pilot Scale tests for Itabirite

## *Simulação de testes de Vertimill em Escala Piloto com Itabirito*

<http://dx.doi.org/10.1590/0370-44672015680014>

**Douglas Batista Mazzinghy**

Anglo American – Desenvolvimento

Belo Horizonte – Minas Gerais – Brazil

[douglas.mazzinghy@angloamerican.com](mailto:douglas.mazzinghy@angloamerican.com)

**José Francisco Cabello Russo**

Anglo American – Desenvolvimento

Belo Horizonte – Minas Gerais – Brazil

[jose.russo@angloamerican.com](mailto:jose.russo@angloamerican.com)

**Roberto Galéry**

Universidade Federal de Minas Gerais

Belo Horizonte – Minas Gerais – Brazil

[rgalery@demin.ufmg.br](mailto:rgalery@demin.ufmg.br)

**Claudio Luiz Schneider**

Centro de Tecnologia Mineral

Rio de Janeiro – Rio de Janeiro - Brazil

[cschneid@cetem.gov.br](mailto:cschneid@cetem.gov.br)

### Abstract

The Minas-Rio Project is the biggest project from Anglo American in the world and considers Vertimill in the regrinding circuit to adequate the particle size distribution to feed slurry pipeline that will pump the ore from Conceição do Mato Dentro in Minas Gerais State to Acu Port in Rio de Janeiro State, Brazil. A Vertimill pilot test campaign was carried out at Metso's pilot plant facility located in York city, Pennsylvania State, USA, to provided information to sizing the industrial grinding circuit. The main objective of this work is proposing a way to simulate the industrial Vertimill using the population balance model, normally used to simulate ball mills. The simulations were based on the selection and breakage functions determined from the laboratory tests using a batch ball mill. The simulations were performed using a Vertimill model implemented in the *Modsim<sup>TM</sup>* plant-wide simulator. The results of simulations shows that was possible to simulate the pilot tests, with good accuracy, considering simple laboratory tests with small quantities of samples.

**keywords:** Vertimill, Simulation, Grinding, Population Balance Model, Itabirites, *Modsim<sup>TM</sup>*.

### Resumo

O Projeto Minas-Rio é o maior projeto da Anglo American no mundo e considera um circuito de remoagem com Vertimill para adequar a distribuição de tamanho de partículas para alimentar o mineroduto que irá transportar o minério da cidade de Conceição do Mato Dentro, no Estado de Minas Gerais, ao Porto do Açu, no Rio de Janeiro, Brasil. Uma campanha de testes em escala-piloto com Vertimill foi realizada nas instalações da Metso localizadas na cidade de York, Estado da Pensilvânia, EUA, para fornecer informações para o dimensionamento do circuito de moagem industrial. O principal objetivo desse trabalho é propor uma forma de simular o circuito industrial com Vertimill, utilizando o modelo de balanço populacional, normalmente usado para simular moinhos de bolas. As simulações foram baseadas na função seleção e na função quebra determinadas a partir dos testes de laboratório utilizando um moinho de bolas de batelada. As simulações foram realizadas utilizando um modelo de Vertimill implementado no simulador de processos minerais *Modsim<sup>TM</sup>*. Os resultados das simulações mostraram que é possível simular os testes-piloto, com boa precisão, através de testes simplificados em escala de laboratório, com pequenas quantidades de amostras.

**Palavras-chave:** vertimill, simulação, moagem, modelo do balanço populacional, itabirites, *Modsim<sup>TM</sup>*.

## 1. Introduction

The Vertimill has been used in regrind circuits over last 30 years. The principle is very simple and there have

been reports that this type of mill is approximately 30% more efficient than conventional ball mills (VANDER-

BEEK, 1998; JANKOVIC *et al.*, 2006; JUNIOR *et al.*, 2011).

MAZZINGHY *et al.*, 2013 ex-

plain that the higher efficiency of the Vertimill is due to the higher frequency of lower energy impacts and, by the same token, smaller frequency of higher energy impacts when compared to conventional ball mills.

The Minas-Rio Project, located in Conceição do Mato Dentro city, Minas Gerais State, Brazil, predicts the largest slurry pipeline around the world with a length of 525km. The Vertimill circuits

of the project were considered to adequately the particle size distribution of the iron ore concentrate to feed the pipeline. There are 16 Vertimills VTM-1500 in the regrind circuit. Anglo American carried out a Vertimill pilot test campaign in Metso's pilot plant facility, located in York city, Pennsylvania State, USA. The objective of the pilot tests was to determine the specific energy consumption required to obtain a product with 88%

< 0.044mm. The samples were produced in Anglo American pilot plant facilities including crushing, grinding, desliming and flotation to obtain the final concentrate that was sent to Metso for Vertimill pilot tests.

The main objective of the paper is to propose a way to simulate the Industrial Vertimill using the population balance model, normally used to simulate conventional ball mills.

## 2. Modeling

### 2.1 Population balance model

The population balance was formulated for chemical engineering purposes by HULBURT & KATZ (1964). It is used to describe a wide range of

particle processes as agglomeration, flocculation, crystallization, polymerization, etc.

The size-mass balance model that

describes the batch grinding process through successive events of particle breakage is given in Equation 1 (AUSTIN *et al.* 1984).

$$\frac{dm_i(t)}{dt} = -S_i m_i(t) + \sum_{j=1}^{i-1} b_{ij} S_j m_j(t) \quad (1)$$

$m_i(t)$  is the mass fraction of particles contained in size class  $i$  after grinding time  $t$ ;

$b_{ij}$  represents the size distribution pro-

duced by a breakage event;

$S_i$  represents the specific rate of breakage of particles in size class  $i$ .

The population balance model was used

with success to represent an industrial Tower Mill operational by MORRELL *et al.* 1993.

### 2.2 Specific selection function

The selection function has a proportionality relationship with the

power consumed by the grinding action according to Equation 2 (HERBST &

FUERSTENAU, 1973).

$$S_i = S_i^E \left( \frac{P}{H} \right) \quad (2)$$

$S_i$  ( $\text{h}^{-1}$ ) is the selection function for each size class;  $S_i^E$  ( $\text{t/kWh}$ ) is the energy specific selection function;  $H(t)$  is mill holdup;  $P(\text{kW})$  is net grinding power.

Parameters obtained from simple laboratory batch grinding tests can be used for simulating and scaling-up large industrial mills.

The specific selection function  $S_i^E$  is independent of the dimensions of the mill and may be modeled using Equation 3 (RAJAMANI & HERBST, 1984).

$$S_i^E = S1^E \exp \left\{ \xi_1 \ln \left( \frac{d_i}{d_1} \right) + \xi_2 \left[ \ln \left( \frac{d_i}{d_1} \right) \right]^2 \right\} \quad (3)$$

$(d/d_1)$  is the dimensionless particle size (normalized at 1mm);  $S1^E$ ,  $\xi_1$ ,  $\xi_2$  are characteristic parameters of the material and the grinding conditions.

The parameter  $S1^E$ , from Equation

3, is multiplied by a scaling factor equal 1.35 to represent the highest efficiency of the Vertimill, (MAZZINGHY, 2012 MAZZINGHY *et al.*, 2013).

The Vertimill model was

implemented in the *Modsim*<sup>TM</sup> plant-wide simulator.

The models used in *Modsim*<sup>TM</sup> can be found in KING (2002).

### 2.3 Breakage function

The breakage function model is given in Equation 4 (AUSTIN *et al.*

1984), where  $B_{ij}$  is the cumulative breakage function and the parameters  $\phi$ ,  $\gamma$ ,  $\beta$

are dependent of the ore.

$$B_{i,j} = \phi \left( \frac{x_{i-1}}{x_j} \right)^\gamma + (1 - \phi) \cdot \left( \frac{x_{i-1}}{x_j} \right)^\beta \quad (4)$$

## 2.4 External Classification

The external classification can be described by the logistic function model

(5)

$$e(d_i) = \frac{1}{1 + \left( \frac{d_i}{d_{50c}} \right)^{-\lambda}}$$

$e(d_i)$  is the actual classification function;  $d_i$  is the particle of fraction size  $i$  (mm);  $d_{50c}$  is the particle size corrected (50%

developed by AUSTIN *et al.* (1984), defined as shown in the Equation 5:

chance to go to underflow or overflow);  $\lambda$  is the sharpness classification parameter. The sharpness classification parameter

$\lambda$  can be estimated as follows in Equation 6.

(6)

$$\lambda = \frac{2,1972}{\ln(SI)}$$

The  $SI$  can be estimated as follows

in Equation 7.

(7)

$$SI = \frac{d_{25}}{d_{75}}$$

$d_{25}$  is the size of 25% passing (mm);  $d_{75}$  is the size of 75% passing (mm).

Equation 8 presents the corrected classification function  $c(di)$ .

(8)

$$c(d_i) = \alpha + (1 - \alpha)e(d_i)$$

$c(d_i)$  is the corrected classification func-

tion;  $\alpha$  is the feed's short circuit directly

to the coarse product.

## 3. Experimental

### 3.1 Vertimill Pilot Tests

Metso's pilot plant facility is equipped with instruments to measure and register the data from the pilot test. The target of the continuous test was to determine the specific energy required to grind the material to eighty eight

percent (88%) passing 0.044mm.

The tests were performed in closed circuit with a high frequency screen and in direct and reverse configuration.

The screw speed of the Vertimill was 87rpm. Samples from different

flows of circuit were collected during the tests for solids concentration and particle size distribution analysis.

Table 1 shows the cylpebs size distribution used in the Vertimill pilot test.

Table 1  
Cylpebs size distribution  
used in the Vertimill pilot tests

Cylpebs (mm)	% Ret.	kg
12.7	52.8	719
9.0	36.2	492
6.7	11.0	150
Total	100.0	1361

### 3.2 Batch Mill Tests

The selection and breakage functions were determined using a batch ball mill. Three tests were carried out in different time intervals on a wet basis (70% solids concentration by weight).

The time intervals considered were: 15, 30 and 45 minutes. The tests are designed to reach the desired product size distribution specified as a  $P_{80}$  value. The batch tests were carried

out considering the same cylpebs size distribution using on the Vertimill pilot test campaign. Table 2 shows the operational variables used in the batch ball mill tests.

Table 2  
Operational variables  
used in batch ball mill tests.

Mill Diameter (m)	0.203
Mill Length (m)	0.254
Cypebs Filing (%)	40.0
Critical Speed (%)	76.0

4. Results and discussions

4.1 Vertimill Pilot Test

Table 3 shows the results obtained during the Vertimill pilot tests.

Circuit Configuration	Direct	Reverse
$F_{80}(\mu\text{m})$	65.2	64.6
$P_{80}(\mu\text{m})$	36.5	38.5
% < 44 $\mu\text{m}$	90.7	88.5
Specific Energy (KWh/t)	6.32	5.31

Table 3  
Results from the Vertimill pilot test campaign.

Table 4 shows the classification parameters for high frequency screening determined based on mass balance of the Vertimill pilot tests.

Circuit Configuration	Direct	Reverse
d50c (microns)	31.27	33.99
Short-circuit to underflow	0.29	0.39
Sharpness index	0.52	0.54

Table 4  
Classifications parameters for high frequency screening obtained from Vertimill pilot tests.

4.2 Breakage Parameters

An optimization software developed by Mineral Technologies International, called *BatchMill*<sup>TM</sup> was used to determine the grinding parameters. Table 5 shows the selection and breakage functions parameters determined from batch mill tests based on the specific energy model.

Selection Function			Breakage Function		
$S1^E$ (t/kWh)	$\zeta_1$	$\zeta_2$	$\gamma$	$\beta$	$\phi$
9.780	0.898	-0.154	1.250	2.765	0.237

Table 5  
Parameters based on the specific energy model obtained from laboratory tests

The parameters  $S1^E$  presented in Table 5 were multiplied by a factor of 1.35 to correct for the higher efficiency of the Vertimill with respect to

the conventional ball mill (MAZZINGHY, 2012). In this case, the parameters  $S1^E$  produced the value 13.203 t/kWh.

Figure 1 shows the selection and breakage functions for the Vertimill considering the specific energy model.

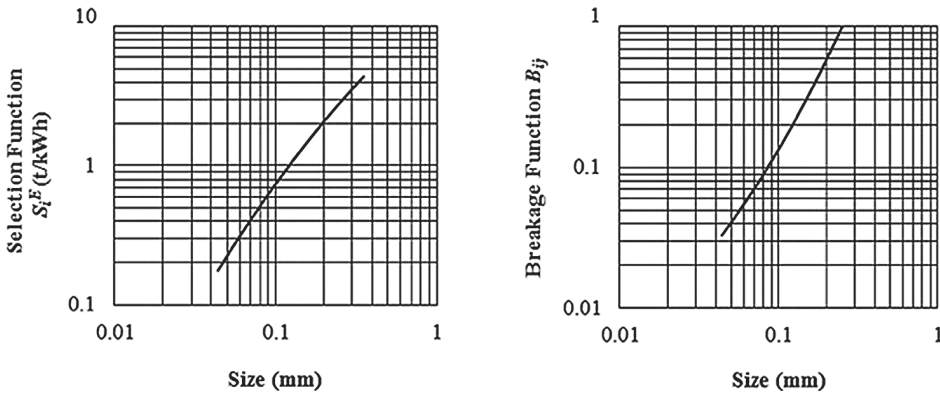


Figure 1  
Selection and breakage functions based on the specific energy model.

### 4.3 Simulations

Data from the mass balance of each test was used to perform simulations using

the population balance model. Figure 2 shows the simulations based on the spe-

cific energy model for direct and reverse circuit configuration, respectively.

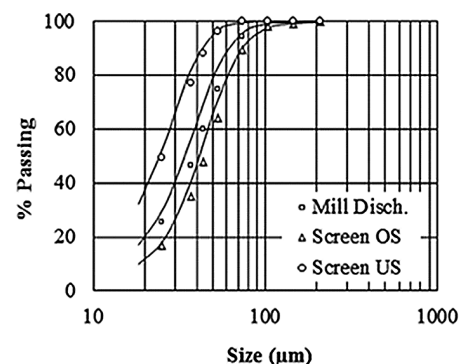
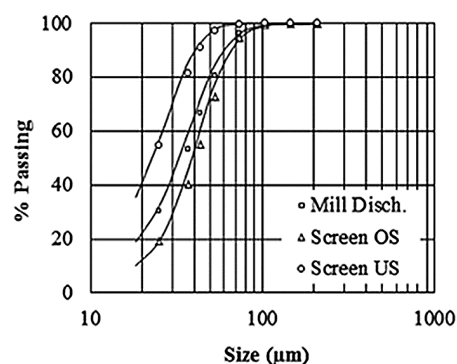


Figure 2  
Simulation results for direct (left)  
and reverse (right) circuit configuration.

Symbols represent the measured particle size distribution obtained in the Vertimill pilot tests and the solid line is the corresponding model response.

For both circuit configuration,

direct and reverse, the specific energy model predicted more fines in the product.

The multiplier factor equaling 1.35 was considered to represent the higher

efficiency of Vertimill when compared to the conventional ball mill.

Table 6 show the mass balance obtained from experimental data and the simulation results.

Results	Circuit	$F_{80}$ (m)	$P_{80}$ (m)	C.L (%)
Mass Balance	Direct	65.2	36.5	174
Simulation			34.0	187
Mass Balance	Reverse	64.6	38.5	225
Simulation			35.9	234

Table 6  
Mass balance obtained from  
experimental data and simulation results.

The values of  $P_{80}$  and the circulating loads found in the simulations present

a small difference between the mass balance values.

### 5. Conclusions

The particle size distribution of the Vertimill pilot scale tests in direct and reverse configurations was obtained, with good accuracy, by simulations using the population balance model. The methodol-

ogy used in this study can help the process engineers to understand and scale-up to industrial Vertimill from batch ball mill tests. A multiplier factor equal to 1.35 was applied on the parameter  $S^{1E}$  to simulate

the higher efficiency of the Vertimill when compared with conventional ball mill.

For both circuit configurations, direct and reverse, the specific energy model predicted more fines in the product.

### 6. References

- AUSTIN, L. G., KLIMPEL, R. R., LUCKIE, P. T. Process engineering of size reduction, *SME - AIME*, 1984.
- HERBST J. A., FUERSTENAU D. W. Mathematical Simulation of Dry Ball Milling using Specific Power Information, *Trans. AIME*, v. 254, p. 343, 1973.
- HULBURT, H. M., KATZ, S. Some problems in particle technology: a statistical mechanical formulation. *Chemical Engineering Science*, v.19, p.555-574, 1964.
- JANKOVIC A., VALERY W., CLARKE G. Design and Implementation of an AVC Grinding Circuit at BHP Billiton Cannington. In: SAG 2006 Conference.
- JUNIOR, L. T. S., GOMES, M. P. D., GOMIDES, R. B., JUNIOR, G. G. O., PHILLIPS, W. Advantages and disadvantages of using tower mill in Paracatu Kinross Concentrate regrind. In: ENTMMME, 24. Salvador/Bahia, 2011.
- KING, R.P. Modeling and Simulation of Mineral Processing Systems, Butterworth-Heinemann. Oxford, 2002. p.147.
- RAJAMANI, K., HERBST, J.A. Simultaneous estimation of selection and breakage functions from batch and continuous grinding data, *Transactions of Institution of*

- Mining and Metallurgy*, v.93, p. 74-85, 1984.
- MAZZINGHY, D.B. *Methodology for simulation and scale-up of Tower Mills*. Belo Horizonte: Universidade federal de Minas Gerais, 2012. (PhD Thesis)
- MAZZINGHY, D. B., SCHNEIDER, C. L., ALVES, V. K., GALÉRY, R. Applying the Population Balance Model to Predict the Vertimill Product Particle Size Distribution. *Proceedings of the 13th European Symposium on Comminution & Classification*. Braunschweig, Germany, 2013.
- MORRELL, S., STERNS, U.J., WELLER, K.R. The application of population balance models to very fine grinding in tower mills. In: INTERNATIONAL MINERAL PROCESSING CONGRESS, 18. Sidney, 1993. p.61-66 XVIII International Mineral Processing Congress, pp. 61-66, Sydney, 1993.
- VANDERBEEK J. Tertiary grinding circuit installation at Chino Mines Company, *SME Comminution Practices*, 1998. Chapter 31.

---

Received: 4 February 2013 - Accepted: 28 August 2014.