



Revista Lasallista de Investigación  
ISSN: 1794-4449  
revinvestigacion@lasallista.edu.co  
Corporación Universitaria Lasallista  
Colombia

Giraldo Mejía, Juan Camilo; Montoya Quintero, Diana María; Jiménez Builes, Jovani  
Alberto

Knowledge-based model to support decision-making when choosing between two  
association data mining techniques

Revista Lasallista de Investigación, vol. 14, núm. 2, julio-diciembre, 2017, pp. 41-50  
Corporación Universitaria Lasallista  
Antioquia, Colombia

Available in: <http://www.redalyc.org/articulo.oa?id=69553551005>

- How to cite
- Complete issue
- More information about this article
- Journal's homepage in redalyc.org

redalyc.org

Scientific Information System  
Network of Scientific Journals from Latin America, the Caribbean, Spain and Portugal  
Non-profit academic project, developed under the open access initiative

# Knowledge-based model to support decision-making when choosing between two association data mining techniques<sup>1</sup>

Juan Camilo Giraldo Mejía<sup>2</sup>, Diana María Montoya Quintero<sup>3</sup>,  
Jovani Alberto Jiménez Builes<sup>4</sup>

## Abstract

**Introduction.** This paper presents the functionality and characterization of two Data Mining (DM) techniques, logistic regression and association rules (Apriori Algorithm). This is done through a conceptual model that enables to choose the appropriate data mining project technique for obtaining knowledge from criteria that describe the specific project to be developed. **Objective.** Support decision making when choosing the most appropriate technique for the development of a data mining project. **Materials and methods.** Association and logistic regression techniques are characterized in this study, showing the functionality of their algorithms. **Results.** The proposed model is the input for the implementation of a knowledge-based system that emulates a human expert's knowledge at the time of deciding which data mining technique to choose against a specific problem that relates to a data mining project. It facilitates verification of the business processes of each one of the techniques, and measures the correspondence between a project's objectives versus the components provided by both the logistic regression and the association rules techniques. **Conclusion.** Current and historical information is available for decision-making through the generated data mining models. Data for the models are taken from Data Warehouses, which are informational environments that provide an integrated and total view of the organization.

**Key words:** association rules, apriori algorithm, data mining, logistic regression.

## Modelo basado en conocimiento para apoyar la toma de decisiones entre dos técnicas de asociación de la minería de datos

## Resumen

**Introducción.** El artículo muestra en un modelo conceptual basado en conocimiento la caracterización y funcionalidad de dos técnicas de Minería de Datos (MD) regresión logística y reglas de asociación, para elegir la técnica de MD apropiada en proyectos de obtención de conocimiento a partir criterios que describen el proyecto específico a ser desarrollado. **Objetivo.** Apoyar la toma de decisiones en el momento de elegir cual técnica es la más apropiada para el desarrollo de un proyecto de minería de datos. **Materiales y métodos.** Las técnicas de asociación y regresión logística son caracterizadas, mostrando la funcionalidad de sus algoritmos. **Resultados.** El modelo propuesto es el insumo para la implementación de un Sistema basado en conocimiento que imita el conocimiento de un experto humano en el momento de tomar la decisión de que técnica de minería de datos escoger frente a un problema específico que relaciona un proyecto de minería de datos. Facilita la verificación de los procesos de negocio de cada una de las técnicas, y mide la correspondencia entre los objetivos trazados de un proyecto versus los componentes que ofrecen la técnica de regresión logística y la técnica de reglas de asociación. **Conclusión.** La información actual e histórica se encuentra disponible para la toma de decisiones a través de los modelos generados por

1 This paper is derived from a research thesis in the Systems and Information Engineering doctoral program from the Universidad Nacional de Colombia, titled "Model of BPM and Process Mining integration for the optimization of Key Process Indicators (KPI)". This thesis received funding from the Universidad Nacional de Colombia in the frame of the project "Model for the optimization of process indicators using data mining and business process management" identified with code HERMES 30390. Place and date of research: Medellín, 2013-2016.

2 Ph.D. in Systems and Information Engineering, Universidad Nacional de Colombia. Professor, Institución Universitaria Tecnológico de Antioquia, Medellín, Colombia, jgiraldo1@idea.edu.co. ORCID 0000-0002- 6564-3029

3 Ph.D. in Systems and Information Engineering, Universidad Nacional de Colombia. Researcher and professor, Instituto Tecnológico Metropolitano, Medellín, Colombia, diana.montoya@itm.edu.co. ORCID 0000-0002- 5486-1215

4 Ph.D. in Engineering - Systems, Universidad Nacional de Colombia. Full time professor, Facultad de Minas, Universidad Nacional de Colombia, Medellín, Colombia, jajimen1@unal.edu.co. ORCID 0000-0001- 7598-7696

Corresponding author: Prof. Jovani Alberto Jiménez Builes, Ph. D., jajimen1@unal.edu.co, phone: (+574) 4255222.

Received article: 25/11/2016; Aproved article: 15/09/2017.

la minería de datos. Los datos para los modelos son provenientes de bodegas de datos, las cuales son entornos informativos, que proporcionan una visión integrada y total de la organización.

**Palabras clave:** algoritmo Apriori, minería de datos, reglas de asociación, regresión logística.

### **Modelo baseado no conhecimento para apoiar a tomada de decisões entre duas técnicas de associação de mineração de dados**

#### **Resumo**

**Introdução.** O artigo mostra em um modelo conceitual baseado no conhecimento a caracterização e funcionalidade de duas técnicas de regressão logística de Data Mining (MD) e regras de associação, para escolher a técnica de MD apropriada em projetos de aquisição de conhecimento com base em critérios que descrevem a Projeto específico a ser desenvolvido. **Objetivo.** Apoie a tomada de decisão no momento da escolha da técnica mais apropriada

para o desenvolvimento de um projeto de mineração de dados. **Materiais e métodos.** As técnicas de associação e regressão logística são caracterizadas, mostrando a funcionalidade de seus algoritmos. **Resultados.** O modelo proposto é a entrada para a implementação de um sistema baseado no conhecimento que imita o conhecimento de um perito humano ao decidir qual técnica de mineração de dados escolher contra um problema específico que relaciona um projeto de mineração para informações. Facilita a verificação dos processos de negócios de cada uma das técnicas e mede a correspondência entre os objetivos de um projeto versus os componentes que oferecem a técnica de regressão logística e a técnica das regras de associação. **Conclusão.** Informações atuais e históricas estão disponíveis para a tomada de decisões através de modelos gerados pela mineração de dados. Os dados para os modelos provêm de data warehouses, que são ambientes informativos, que fornecem uma visão integrada e total da organização.

**Palavras-chave:** algoritmo apriori, mineração de dados, regras de associação, regressão logística.

---

## **Introduction**

Companies develop actions that affect internal and external users with accurate, timely, and important information that supports organizational decision-making. This also helps to identify and manage numerous interrelated processes, analyze and consistently follow up the development of the processes as a whole. It also enables the continuous improvement of results in the different functions of the organization through elimination of errors and redundant processes (Orellana, Sanchez & Gonzalez, 2015).

There are mining techniques that provide new means to discover, monitor, and improve processes in a variety of application domains (Van Der Aalst, 2013). The selection of the techniques for data analysis that allows the delivery of information to be converted into knowledge for decision-making requires deep knowledge of the properties or characteristics of each of the techniques and of when to apply them to a particular set of data.

This is why it is necessary to implement a conceptual model that shows the features and functionality specific to the most relevant techniques for associating or relating variables.

The model shows each technique's fundamental properties and their functionality for discovering frequent and interesting patterns or variables relationships. The model was obtained with the characterization of two techniques, apriori and logistic regression, establishing their fundamental attributes or characteristics, and the flow of information from the methods in each case.

Knowledge Discovery in Databases (KDD) is composed of three stages: the understanding of the business and its data, the carrying out of the pre-process tasks, and the actual data mining and reporting. KDD is an interesting process of extraction of useful and valid patterns from data. The large volume of data makes KDD and data mining a matter of great importance and necessity. Given the recent growth of the field, it is not surprising that a wide variety of data mining methods are now available to be applied by researchers and practitioners (Graco, Semenova & Dubossarsky, 2007). As an example, association rules constitute an important data mining task (Yang, 2013). DM is a particular step in KDD process involving the application of specific algorithms for extracting patterns (models) from data (Vashishtha *et al.*, 2012). This is an essential process where intelligent methods are employed

to extract data patterns (e.g., association rules, clusters, classification rules, etc.) (Xu *et al.*, 2014). Data mining is defined as an automated process of knowledge discovery from large volumes of data. The process involves three disciplines: the databases that provide complex data structures, Statistics, and Artificial Intelligence (AI). It also includes obtaining prior knowledge and recognizing patterns hidden in the data. This refers to finding hidden or implicit information that cannot be obtained using conventional statistical methods. The mining process is based on the analysis of records from operational databases, also known as Data Warehouses (DW) (Moine *et al.*, 2011). Data mining is the process of establishing extraction patterns, often previously unknown, which are found in large amounts of data, using the technique of matching similar data or other reasoning techniques. It has many applications in the field of national security, and is also applied in providing solutions such as intrusion detection and auditing (Singh *et al.*, 2011). The resulting set of data is far too big for manual analysis; then, algorithms for automatically discovering potential information are developed. One of the major tasks in this DM area is association rules. An association rule (AR) is an implication of the form  $X \rightarrow Y$ , where  $X$  and  $Y$  are two item sets (Schluter & Conrad, 2010). In the process of data analysis, data mining seeks to organize the relationships identified by patterns between the relational fields of large databases. It leads to the discovery of knowledge and is composed by business intelligence, data requirements identification, modeling and verification (Marban *et al.*, 2009). In general, data mining is considered to be the complex form of extraction of implicit, previously unknown and potentially useful information from data. It is also understood as a process of transforming existing knowledge into data in other understandable formats, such as association rules (Luo, 2008). Data mining techniques include classification, association and grouping, which are used to extract data from norms and clearly defined patterns. These techniques involve specialized algorithms, responsible for facilitating exploration, processing and generation of specific models (Wang *et al.*, 2010). Data exploration and processing involve data mining algorithms that can interrogate the meta-data and the meta-knowledge that are linked to the data points. This requires two key components: a series of tools and techniques, and the knowledge of experts. Data mining is the core of the KDD process, which implies the inference algorithms that explore data, develop the model and discover already known patterns. The model is used to facilitate data analysis, and to make predictions of future events (Li & Ye, 2006). Data mining techniques can be used to discover useful patterns which, in turn, can serve for the classification of new data, among other purposes. The data mining algorithms for processing large amounts of data must be scalable

(Yang, 2010). Association rules are a powerful data mining technique, which, by means of data sets, are used to search for rules that reveal the nature of the relationships or the nature of the associations between the data of entities. The resulting association can be used to filter and analyze the information, and possibly to define a prediction model based on behavior observation (Thuraisingham, 2009). The discovery of association rules is an important task. The most common methods to do this are Apriori, FP-growth and genetic algorithms. In general, these algorithms focus on discrete information, although, in reality, most data sets are made up of both discrete and continuous attributes (Bora, 2011). An association rule is composed of a premise and a conclusion. Both the premise and the conclusion are variables, *i.e.*, an identifier or a code to a variable or attribute of a set of transactional data. The number of variables that appear as premise or conclusion can be one or  $N$ , but a rule of association must not be zero both in its premise and its conclusion.

The premise is always set to the left side of the rule, and the conclusion to the right side. Both variables are related to an implication, for example:  $A$  as a premise, and  $B$  as a conclusion. This reads as  $A$  implies  $B$ .

$$A \rightarrow B$$

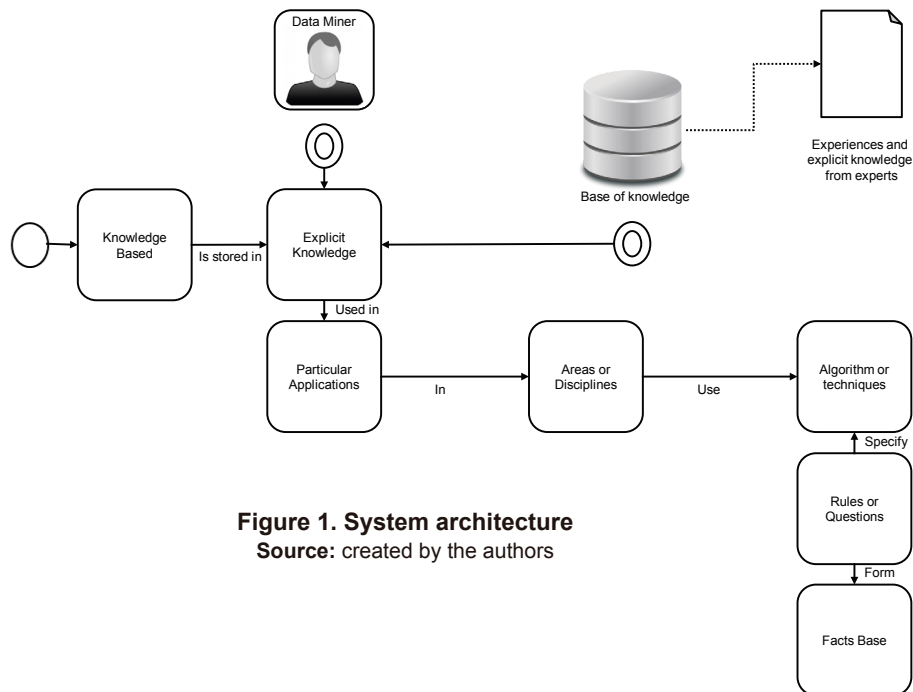
The process of exploring, processing and generating models with association rules can result in the loss of original information, known as missing data, and generate errors in the rules (Storti, 2010).

## Materials and methods

This model is the input for the implementation of a knowledge-based system that allows to emulate a human expert's knowledge related to decision-making when choosing a data mining technique for a particular problem. It specifically provides the knowledge basis with the explicit knowledge of some techniques and their application in different areas (Figure 1).

### Apriori Algorithm

This technique takes the set of registers (training data) and explores them to determine which have frequent patterns and generate association rules. Firstly, data is selected from the initial transactional set. Subsequently, the system determines the individual frequencies of each element in the database, *i.e.*, each Item. This is done until all the Item Sets are evaluated. After discarding the less frequent items, the system works with the more frequent ones, generating a new database (new collection of transactions). The next



**Figure 1. System architecture**  
Source: created by the authors

step is to establish relationships (couples) between the items not discarded, *i.e.*, the more frequent ones. With the couples thus generated, frequencies are determined again, *i.e.*, which couples have a higher frequency; then those with a lower frequency are discarded, and a new collection of records with those that have not been discarded is generated. The process continues creating relationships between three items and evaluating those relationships until it has cleared the entire set of transactions.

The rules are easily interpreted by using YES/NO decision-making levels. They complement each other as a good visualization tool, giving the user the possibility to reconstruct the "reasoning" of the results. After setting the confidence parameter to generate the Rules model, the user will notice - most of the times - that the partial loss of understanding will be more than compensated by the quality of the predictions (Vashishtha *et al.*, 2012).

Association rules analysis is a technique to uncover how items are associated to each other. There are two common ways to measure association:

Support: this indicates how popular an itemset is, as measured by the proportion of transactions in which it appears.

Support {item} = Itemset appears / Itemset

Confidence: this indicates how likely item Y is purchased when item X is purchased, expressed

as  $\{X \rightarrow Y\}$ . This is measured by the proportion of transactions with item X, in which item Y also appears.

$$\text{Confidence } \{X \rightarrow Y\} = \frac{\text{support } \{X \rightarrow Y\}}{\text{support } \{X\}}$$

### Logistic regression algorithm

Data processing with the logistic regression technique starts by identifying the dichotomous variable and the independent variables. This data is stored in a data structure or table. Then the values for the dependent variable are established, and the data is sorted from lowest to highest according to the independent variables that are part of the process.

Input values (x) are combined linearly using weights or coefficient values (referred to as the Greek capital letter Beta) to predict an output value (y). A key difference from linear regression is that the output value being modeled is a binary value (0 or 1) rather than a numeric value.

Below is a logistic regression equation example:

$$y = \frac{e^{(b_0 + b_1 \cdot x)}}{1 + e^{(b_0 + b_1 \cdot x)}}$$

where y is the predicted output, b0 is the bias or intercept term and b1 is the coefficient for the single input value (x). Each column in the input data has an associated b coefficient that must be learned from the training data.

A graph allows us to identify, at a glance, trends in time or relationships between two measurements of a phenomenon. Further, it is not clear that our own abilities can achieve, with the same efficiency, the task of analyzing the trillions of electronically stored data when monitoring commercial transactions in a database (Xu *et al.*, 2014).

## Results

### KNOWLEDGE-BASED MODEL

The model is presented as a guide for data mining project analysts and creators, specifically as a support in deciding which algorithmic data mining technique (association technique) to apply according to the characteristics or nature of the project.

The contribution of the model appears in the operational phase of the KDD life cycle information. At this stage it is necessary to apply a technique to perform the information analysis process found in the Analytical Database, or Data Warehouse.

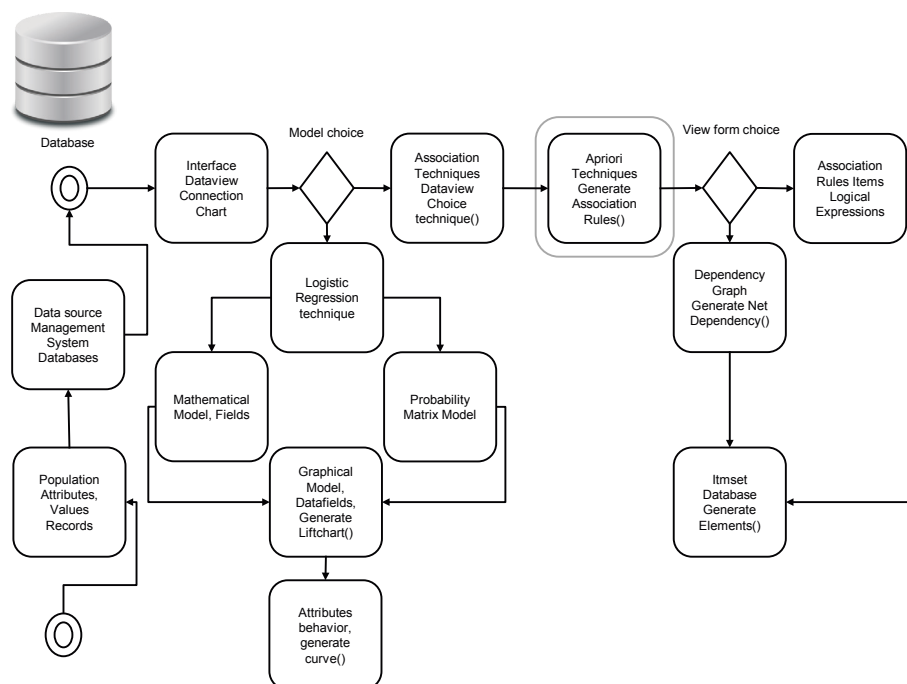
The model facilitates understanding of the functionality and features of the two association techniques

described in this work, their components, their information flows, and their relationships between objects. Therefore, it benefits those involved in and responsible for the project to decide which algorithmic technique is well suited to obtain a model and interpret the data and statistical graphics generated by the technique.

The mere fact of discovering the most appropriate technique requires the project analysts to test data from different algorithms and subsequently analyze the results to see if they are successful with respect to the requirements. In case of failure to comply with the requirements, it is necessary to apply another technique and repeat the process.

### Model Components

The conceptual model is composed of objects. Each object has an identifier, attributes and methods. The identifier permits the specification of each item; the attributes enable to establish the characteristics or nature of the object; and the methods determine the actions carried out by the objects within the model. That is what determines the data flows coming in and out of those objects (Figure 2).



**Figure 2. Conceptual Model**

Source: created by the authors



The model is equally composed of information flows, through which the necessary data can travel to feed other objects. Another component of the conceptual model is the diamond-shaped decision maker, which allows to decide whether to use the objects that describe the features and functionality of the logistic regression algorithmic technique or the Apriori technique.

### Functionality of the Model

The conceptual model shows the flow of information between the techniques offered by the two algorithmic data mining models: association rules and logistic regression. The conceptual model is composed of objects, each one of which indicates the name, features, and functionality of the techniques.

Each of the algorithmic models has techniques as options, which allow to view the data in statistical or graphic terms.

The object located at the upper left corner corresponds to the data source. This indicates the population-based sample or the training sample to feed one of the two algorithms from the selection made by the user. This object is characterized by its DBMS nature (database management system); *i.e.*, the data is contained in a database administrator. The object is fed by two flows coming from the population and the interface objects.

The flow that provides the population object corresponds to the data of characteristics, values, and records that will be stored in the database. Since the interface object provides the necessary parameters to establish connection with the database, the view is user friendly. The user can also configure or choose different types of connections, according to the training data source.

The logistic regression model allows to generate a mathematical model and a graphic model which show the probabilities with respect to the dependent and independent variables. The graphic model generates the chart called Lift. That is the model generated with respect to the ideal model proposed by the system. There the fields or variables can be selected to be taken into account when generating the graph. This is achieved from the structure of the algorithmic

technique. Additionally, this algorithm allows to observe the behavior of the variables across the graph, on the X and Y axis, as well as a matrix of probabilities.

The Apriori algorithm allows to generate two models. One of them is generated in terms of association rules which show the relationship between attributes or variables from two sets of statistics, Support and Frequency. The other model is generated in terms of a graph or Network of Dependencies. This network allows to display the most relevant variables for the algorithm, also based on the classification of input and predictive variables, or dependent and independent variables. When the algorithm determines the strength or the relationship between the variables, it then makes decisions as to which have more support and more confidence. This is reflected in the final models.

### Discussion

Even though an experienced analyst has the knowledge and experience on data mining techniques, selecting the best algorithm for a specific analytical task could be a challenge. Although analysts may use different algorithms to perform the same task, each one of them produces a different result, and some of them could produce more than one type of result. It is important to highlight that there is no reason to limit an algorithm in its solutions since analysts will sometimes use an algorithm to determine the most efficient input (independent and dependent variables), and then, they will apply a different algorithm to predict a particular result, based on such data. This shows that in some cases, the analysts' experience is not enough to determine the data source that will feed the model. That means the selection of dependent and independent variables sometimes needs an algorithmic model to help in the selection of such parameters. After the variables selection and classification, a more specific mining technique can be applied. Also, even though the classification of data mining techniques is framed in two general groups, supervised and unsupervised, each group is composed of a high number of algorithms or mining techniques, which becomes a knowledge restriction for analysts. Within the general classification of supervised techniques and those for obtaining knowledge, some of the most important regarding their application are shown (Table 1).

**Table 1.** Activities vs techniques

Activity	Proposed algorithm
<b>Predicting a discrete attribute</b> Potential customers Probability of occurrence of an event Classification and recognition of related factors	Neuronal network algorithm Decision trees Classification algorithm (Bayes naive) Clustering or grouping algorithm
<b>Predicting a continuous attribute</b> Forecasting sales Historic trends Producing risk measuring	Decision tree algorithms Linear regression algorithm Time series algorithm
<b>Predicting a sequence</b> Analyzing factors Capturing and analyzing sequences of activities	Clustering algorithm
<b>Looking for common elements in transactions</b> Using association analysis to determine product position according to sales Suggesting the purchase of additional products Analyzing data from a survey Correlated data aimed to plan activities	Association algorithm Decision tree algorithm
<b>Looking for groups of similar elements</b> Creating groups based on attributes such as demographic and behavioral data Analyzing product search and purchase patterns	Clustering algorithm Sequence clustering algorithm

Source: created by the authors

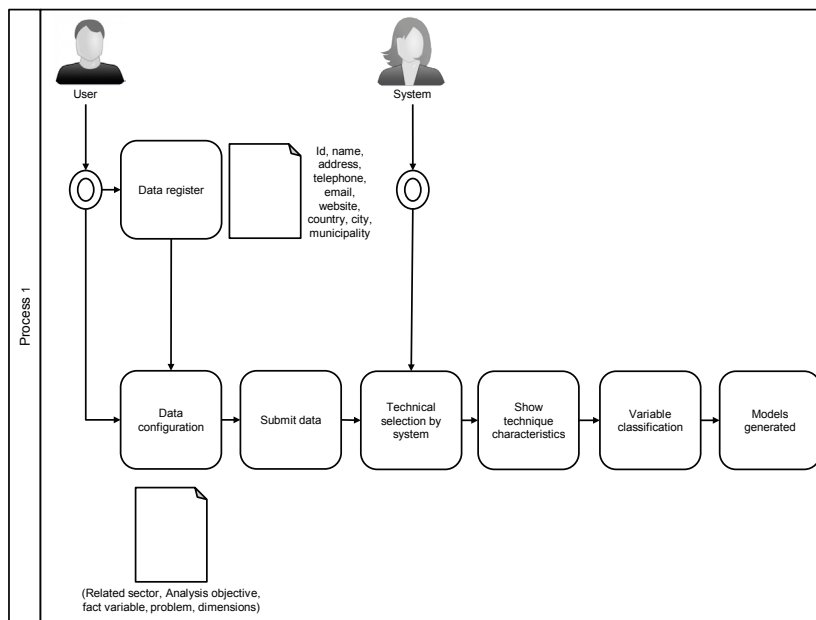
The proposed model has a component based on the explicit knowledge of some techniques and their application in cases or activities of different areas.

This allows to support decision-making when choosing a data mining technique related to a specific type of activity, considering the classification of the variables that feed the model, which are predictive or dependent variables, and input or independent ones.

## APPLICATION OF THE CONCEPTUAL MODEL IN A KBS

### Data flow diagram

The diagram below shows the specific data flow between the systems processes, starting with user interaction and ending with the systems interaction (Figure 3).



**Figure 3.** User-System Interaction

Source: created by the authors



## Interfaces

In this interface the general data is provided which corresponds to the organization, or institution related with the data mining problem. It is asked to define identification, company name, address, telephone, email and website. Then, the system permits to specify the sector or area which is related with the problem or object of the study. Similarly, it is necessary to select the object of analysis, i.e. if the user only needs to obtain data knowledge from

the relation of input variables, one must select the option: obtain knowledge. In case the user needs a prediction with the input variables, then the user must select the option prediction. The system allows to specify a variable called facts, on which the problem is analyzed; and a list of dependent variables which behaved as determinant factors for the internal relations performed by the selected technique. These factors are independent variables. Once the data are configured, they are sent to the system to let it advance to the next interface (figure 4).

**Figure 4. Data Input Configuration**

Source: created by the authors

After configuring the organization's general data and the specific data related to the context of the problem, the system has the necessary inputs to choose the right technique. In this case the selection between association rules and logistic regression is carried out.

The selected technique in the user interface, the features of the model and the expected resulting data are shown. Also, the user can see the list of variables classified as dependent and independent of the mining model.

The obtained models as well as their functionality are presented to the user in the final stage of the interface (figure 5).

**Figure 5. Selection of the DM technique**

Source: created by the authors

## Conclusions

This is a conceptual model that will support decision-making, according to the data mining techniques available to be applied. With this, a reduction in the time and cost of data mining projects will be obtained, and the understanding and functionality of some techniques described in this work will be facilitated.

There are many data mining techniques that can be studied and translated into a conceptual model, together with its features and functionality, thus facilitating analysis and decision-making processes in the exploitation phase of KDD life-cycle information. The application of the model reduces the times during the execution of a data mining project, allowing to choose the most appropriate technique, and avoiding having to test other algorithmic techniques.

Data mining is an important step in the KDD process. This is an interdisciplinary field with an overall objective of carrying out predictions and establishing relationships between data, through automated tools that employ sophisticated algorithms. Data mining consists in the generation of models based on specific patterns. It is also an iterative process supported by automatic techniques or manual methods, aimed at finding interesting and valuable information in large amounts of data. It is a great effort of human experts and computers, enabling us to provide solutions to problems. Its aim is to obtain knowledge and make predictions.

## References

- Bora, S. (2011). Data mining and ware housing. In *Electronics Computer Technology (ICECT), 2011 3rd International Conference on* (Vol. 1, pp. 1-5). IEEE.
- Graco, W.; Semenova, T. & Dubossarsky, E. (2007). Toward knowledge-driven data mining. In *Proceedings of the 2007 international workshop on Domain driven data mining* (pp. 49-54). ACM.
- Li, X. & Ye, N. (2006). A supervised clustering and classification algorithm for mining data with mixed variables. *Systems, Man and Cybernetics, Part A: Systems and Humans, IEEE Transactions on*, 36(2), 396-406.
- Luo, Q. (2008, January). Advancing knowledge discovery and data mining. In *Knowledge Discovery and Data Mining, 2008. WKDD 2008. First International Workshop on* (pp. 3-5). IEEE.
- Marban, O., Mariscal, G, y Segovia, J. (2009) A Data Mining & Knowledge. *Data Mining and Knowledge Discovery in Real Life Applications*, Austria, Julio Ponce and Adem Karahoca eds. Intechweb, pp. 1-16.
- Moine, J.; Gordillo, S. & Haedo, A. (2011). Análisis comparativo de metodologías para la gestión de proyectos de Minería de Datos. In *VIII Workshop Bases de Datos y Minería de Datos (WBDDM)*, Argentina.
- Orellana, A.; Sanchez, C.; Gonzalez, L. (2015). Aplicación del Modelo L\* de minería de proceso al módulo Almacén del Sistema de Información Hospitalaria alas HIS. 13th Laccei International Conference.
- Schluter, T. & Conrad, S. (2010). Mining several kinds of temporal association rules enhanced by tree structures. In *Information, Process, and Knowledge Management, 2010. eKNOW'10. Second International Conference on* (pp. 86-93). IEEE.
- Singh, S.; Solanki, A.; Trivedi, N. & Kumar, M. (2011). Data mining challenges and knowledge discovery in real life applications. In *Electronics Computer Technology (ICECT), 2011 3rd International Conference on* (Vol. 3, pp. 279-283). IEEE.
- Storti, E. (2010). Semantic-driven design and management of KDD processes. In *Collaborative Technologies and Systems (CTS), 2010 International Symposium on* (pp. 647-649). IEEE.
- Thuraisingham, B. (2009). Data mining for malicious code detection and security applications. In *Web Intelligence and Intelligent Agent Technologies, 2009. WI-IAT'09. IEEE/WIC/ACM International Joint Conferences on* (Vol. 2, pp. 6-7). IET.
- Van Der Aalst, W. (2013). Service Mining: Using Process Mining to Discover, Check, and Improve Service Behavior. *IEEE transactions on services Computing*.
- Vashishtha, J.; Kumar, D. & Ratnoo, S. (2012). Revisiting interestingness measures for knowledge discovery in databases. In *Advanced Computing & Communication Technologies (ACCT), 2012 Second International Conference on* (pp. 72-78). IEEE.

- Wang, G.; Hu, J.; Zhang, Q.; Liu, X. & Zhou, J. (2010). Granular computing based data mining in the views of rough set and fuzzy set. *Novel Developments in Granular Computing: Applications for Advanced Human Reasoning and Soft Computation: Applications for Advanced Human Reasoning and Soft Computation*, 148.
- Xu, L.; Jiang, C.; Wang, J.; Yuan, J. & Ren, Y. (2014). Information security in big data: privacy and data mining. Access, *IEEE*, 2, 1149-1176.
- Yang, G. (2010). Mining association rules from data with hybrid attributes based on immune genetic algorithm. In *Fuzzy Systems and Knowledge Discovery (FSKD), 2010 Seventh International Conference on* (Vol. 3, pp. 1446-1449). IEEE.
- Yang, G. (2013). A Novel Method for Mining Association Rules from Continuous Attributes Based on Cultural Immune Algorithm. *Journal of Information & Computational Science*, pp. 2845-2853, 2013