



Bragantia

ISSN: 0006-8705

editor@iac.sp.gov.br

Secretaria de Agricultura e  
Abastecimento do Estado de São Paulo  
Brasil

Arriel Saquet, Adriano; Streif, Josef  
Respiration rate and ethylene metabolism of 'Jonagold' apple and 'Conference' pear  
under regular air and controlled atmosphere  
Bragantia, vol. 76, núm. 2, abril-junio, 2017, pp. 335-344  
Secretaria de Agricultura e Abastecimento do Estado de São Paulo  
Campinas, Brasil

Available in: <http://www.redalyc.org/articulo.oa?id=90850849019>

- How to cite
- Complete issue
- More information about this article
- Journal's homepage in redalyc.org

redalyc.org

Scientific Information System  
Network of Scientific Journals from Latin America, the Caribbean, Spain and Portugal  
Non-profit academic project, developed under the open access initiative

# Respiration rate and ethylene metabolism of 'Jonagold' apple and 'Conference' pear under regular air and controlled atmosphere

Adriano Arriel Saquet<sup>1\*</sup>, Josef Streif<sup>2</sup>

1. Instituto Federal Farroupilha - Ciência e Tecnologia de Alimentos - Panambi (RS), Brazil.

2. Competence Center for Fruit Science of Bavendorf - Ravensburg (Baden-Württemberg), Germany.

**ABSTRACT:** The 1-aminocyclopropane-1-carboxylate (ACC) oxidase activity, ethylene production, CO<sub>2</sub> release and O<sub>2</sub> uptake of 'Jonagold' apple and 'Conference' pear were investigated during regular air and controlled atmosphere storage. Storage conditions tested at 0 °C during 6 months, with a further 10 d shelf-life in air at 20 °C were: 0.5 kPa O<sub>2</sub> + 6.0 kPa CO<sub>2</sub>; 3 kPa O<sub>2</sub> + 6 kPa CO<sub>2</sub>; 1 kPa O<sub>2</sub> + 3 kPa CO<sub>2</sub>; 1.5 kPa O<sub>2</sub> + 1.5 kPa CO<sub>2</sub>; 0.5 kPa O<sub>2</sub> + 0.5 kPa CO<sub>2</sub> and 2 kPa O<sub>2</sub> + 1 kPa CO<sub>2</sub>. Apple and pear kept in regular air showed higher ACC-oxidase activity, ethylene production and respiration rates. Under controlled atmosphere, lower O<sub>2</sub> and/or higher CO<sub>2</sub> partial pressures strongly inhibited ACC-oxidase

activity and ethylene production of apple and pear. Agreeing with ACC-oxidase activity and ethylene production, respiration rate was affected by the controlled atmosphere in a similar manner. The controlled atmosphere condition of 0.5 kPa O<sub>2</sub> + 6.0 kPa CO<sub>2</sub> showed the strongest suppression in ethylene production, respiration and generated higher values in the respiratory quotient. However, fruit metabolism was strongly suppressed in 'Jonagold' than in 'Conference', persisting a strong residual effect of controlled atmosphere during the full 10 d shelf-life in apple.

**Key words:** *Malus domestica* Borkh., *Pyrus communis* L., ACC-oxidase activity, respiration, respiratory quotient.

\*Corresponding author: [adriano.saquet@iffarroupilha.edu.br](mailto:adriano.saquet@iffarroupilha.edu.br)

Received: May 17, 2011 – Accepted: Aug. 16, 2016

## INTRODUCTION

In addition to the low temperature used in regular air (RA), the controlled atmosphere (CA) storage is characterized by a reduction in  $O_2$  and an increase in  $CO_2$  partial pressures depending on the tolerance of the fruit cultivar (Thompson 2013). CA set points for long-term fruit storage should be better studied, mainly for 'Conference' pear, which is very sensitive to low  $O_2$  and/or high  $CO_2$  partial pressures (Saquet et al. 2000; Saquet et al. 2003; Pedreschi et al. 2009).

During the postharvest storage of typical climacteric fruits, like pear and apple, some effects of ethylene are desirable. Most pome fruit cultivars, with some exceptions, produce large amounts of ethylene during ripening. Fruit are harvested at a mature pre-climacteric stage and stored for several months at low temperature. Mainly in pear, cooling induces, after rewarming, a uniform ripening process with the development of satisfactory aroma and fruit texture via ethylene biosynthesis (Fonseca et al. 2005).

On the other hand, ethylene also triggers fruit ripening and senescence and reduces storage life (Streif 1992; Thompson 2013), e.g. in 'Bartlett' pear with yellowing, softening and induction of internal disorders and superficial scald (Bower et al. 2003) as also in 'Conference' (De Wild et al. 1999) and 'Rocha' pears (Fonseca et al. 2005). Normally apples are more sensitive to ethylene than pears. Johnston et al. (2009) have shown that anti-sense suppression of 1-aminocyclopropane-1-carboxylate (ACC)-oxidase resulted in apples with an ethylene production sufficiently low to be able to assess ripening in the absence of ethylene.

The cell respiration is one of the most important processes in stored fruit. It generates ATP and intermediate compounds needed for cell maintenance (Fernie et al. 2004). During storage, pears, like apples, preferentially use organic acids as a respiration substrate, and depending on the conditions, the organic acid content can be drastically reduced. Fruit respiration uses sugars only after the initial levels of organic acids are reduced. Since cell respiration strongly depends on temperature and gas conditions during storage, fruit respiration rates can normally be used as an indicator of storage potential (Streif 1992).

Aerobic cell respiration predominates when enough  $O_2$  is present, and anaerobic respiration begins under conditions of low  $O_2$ . Normally, the 2 processes occur together with varying intensities depending on the environmental conditions. When anaerobic respiration is predominant,

ethanol and acetaldehyde accumulate in pear (Saquet and Streif 2006) and apple tissues (Saquet and Streif 2008). These substances are toxic to cells and can induce formation of off-flavour and alcoholic aroma (Meheriuk et al. 1994). 'Conference' pear (Saquet and Streif 2006) and 'Jonagold' apple (Saquet and Streif 2008) also produce lactate as a fermentation product. The respiratory quotient (RQ) describes the molar ratio between the quantity of released  $CO_2$  and the uptake  $O_2$  during respiration and gives information about the fermentation processes in CA. Under fermentation conditions, the RQ can increase continuously reaching high values depending on the species and cultivar (Weber et al. 2015).

This investigation evaluates the  $CO_2$  release,  $O_2$  uptake, RQ, ACC-oxidase activity and ethylene production of 'Jonagold' apple and 'Conference' pear stored under various CA-conditions and in RA at 0 °C, as well as during a 10 d shelf-life at 20 °C.

## MATERIAL AND METHODS

At-harvest, pre-climacteric 'Conference' pear and 'Jonagold' apple were selected for maturity, size, colour and freedom from damage and/or defects. Each experimental treatment used 30 fruits in 3 replicates.

Over 2 consecutive years, fruits were stored for 6 months under various CA-conditions and RA at 0 °C followed a 10 d shelf-life at 20 °C. The CA-conditions were: 0.5 kPa  $O_2$  + 6.0 kPa  $CO_2$ ; 3 kPa  $O_2$  + 6 kPa  $CO_2$ ; 1 kPa  $O_2$  + 3 kPa  $CO_2$ ; 1.5 kPa  $O_2$  + 1.5 kPa  $CO_2$ ; 0.5 kPa  $O_2$  + 0.5 kPa  $CO_2$  and 2 kPa  $O_2$  + 1 kPa  $CO_2$  as described by Saquet et al. (2000).

Measurements of respiration under CA or RA at 0 °C were carried out as described by Saquet (2001). At-harvest and every 2 months of storage after, fruit samples were removed from storage rooms and placed under CA-conditions in a laboratory device composed basically by an indirect hydro cooling and a board gas mixing system in order to reproduce the CA-conditions used in CA. For these measurements, 3 replicate samples of 3 fruits each were placed in 2.15 L sealed glass jars with flow-through CA atmospheres. After 24 h, the  $CO_2$  release and  $O_2$  uptake were measured at 0 °C. A 'Chrompack-Varian' micro gas chromatograph (CP 2002P) measured the  $CO_2$  and  $O_2$  partial pressures with a thermal conductivity detector at 45 °C; a molsieve capillary column for  $O_2$  (4 m × 0.15 mm) at 40 °C; a packed hayesep column for  $CO_2$  (25 cm) at 45 °C; carrier gas helium with flow

→

of  $2.5 \text{ mL} \cdot \text{min}^{-1}$ .  $\text{CO}_2$  release and  $\text{O}_2$  uptake were calculated and expressed in  $\text{mL} \cdot \text{kg}^{-1} \cdot \text{h}^{-1}$  and the RQs calculated.

For measurements of respiration in air at  $20^\circ\text{C}$ , after storage, 4 fruits per treatment (3 reps) were placed in sealed glass jars with continuous air stream for 10 d at  $20^\circ\text{C}$  as described by Saquet (2001). After 1 d fruits reached  $20^\circ\text{C}$ , and the  $\text{CO}_2$  release was determined with an infrared gas analyser (URAS-2, Fa. Mannesmann, Düsseldorf, Germany).

ACC-oxidase activity was determined after Choi et al. (1994). Skin samples (1.5 cm diameter and thickness) were taken from the equatorial region, and 4 g were incubated during 40 min at  $20^\circ\text{C}$  in a 5 mL solution containing  $50 \text{ mmol} \cdot \text{L}^{-1}$  MES-buffer (pH 6.0),  $2 \text{ mmol} \cdot \text{L}^{-1}$  ACC and  $0.5 \text{ mmol} \cdot \text{L}^{-1}$  cycloheximide. After incubation, samples were carefully dried and placed for 40 min in 50 mL sealed syringes containing 1 mL  $\text{CO}_2$ . The ethylene production was measured and the activity of ACC-oxidase, expressed in  $\text{nL C}_2\text{H}_4 \cdot \text{g}^{-1} \cdot \text{h}^{-1}$ .

Ethylene production of whole fruits was measured in the same samples used for  $\text{CO}_2$  release in air at  $20^\circ\text{C}$  as described before. Ethylene of both, whole fruits and skin samples for ACC-oxidase activity were measured as follows: 1 mL headspace was injected into the Varian GC Series 2700 with an activated aluminium oxide packed column (0.9 m); injector temperature at  $150^\circ\text{C}$ ; flame ionization detector and oven temperature at  $100^\circ\text{C}$ . The ethylene production of whole fruits was calculated using ethylene standard and the results are given in  $\mu\text{L C}_2\text{H}_4 \cdot \text{kg}^{-1} \cdot \text{h}^{-1}$ .

For all analyses investigated, at least 3 true replicates were used as described early in each parameter analysed. For statistical comparison it was calculated the standard deviation (SD) of replicates.

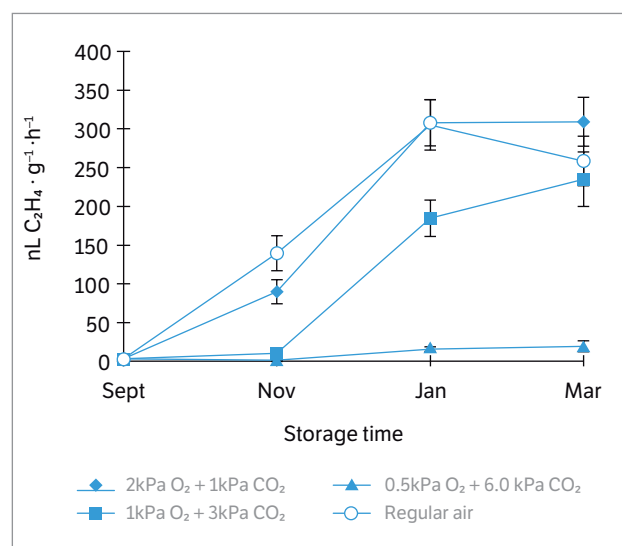
## RESULTS AND DISCUSSION

No ACC-oxidase activity was detected in 'Conference' at-harvest (Figure 1). In RA stored pears, ACC-oxidase activity increased during the first 4 months of storage reaching  $300 \text{ nL C}_2\text{H}_4 \cdot \text{g}^{-1} \cdot \text{h}^{-1}$  and then decreased. CA conditions inhibited ACC-oxidase activity according to the gas compositions. Pears under  $2 \text{ kPa O}_2 + 1 \text{ kPa CO}_2$  showed ACC-oxidase activity very similar to RA fruits. ACC-oxidase activity of pear fruits under  $0.5 \text{ kPa O}_2 + 6.0 \text{ kPa CO}_2$  was particularly reduced.

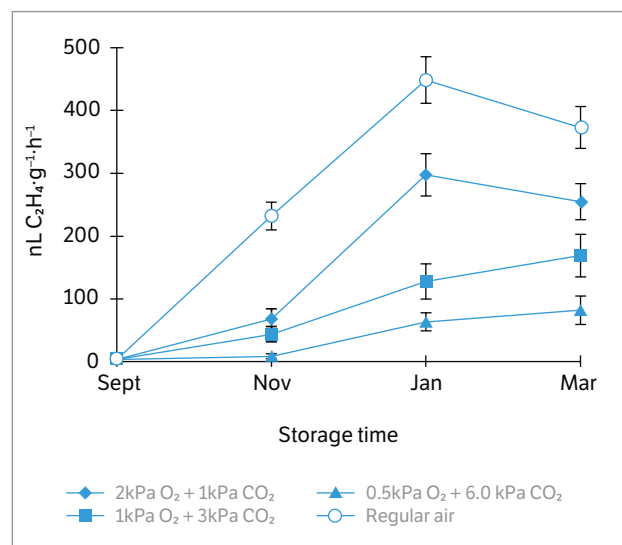
No ACC-oxidase activity was detected in 'Jonagold' apple at-harvest (Figure 2). However, in general, apple responded

more sensitively to the CA conditions than pears. RA apple showed the highest enzyme activity and significantly different compared to  $2 \text{ kPa O}_2 + 1 \text{ kPa CO}_2$ ;  $1 \text{ kPa O}_2 + 3 \text{ kPa CO}_2$  and  $0.5 \text{ kPa O}_2 + 6.0 \text{ kPa CO}_2$  treatments. The latter CA treatment showed the strongest inhibition of ACC-oxidase activity in 'Jonagold'.

ACC-oxidase and ACC-synthase are the rate limiting enzymes of ethylene biosynthesis in apple and pear. At-harvest, ACC-oxidase showed very low activity and correspondingly very low ethylene production. Similar results were reported



**Figure 1.** ACC-oxidase activity of 'Conference' pear under various storage conditions. Vertical bars indicate standard deviation of the replicates.



**Figure 2.** ACC-oxidase activity of 'Jonagold' apples under various storage conditions. Vertical bars indicate standard deviation of the replicates.

by Brackmann et al. (1993) in 'Golden Delicious' apple, Gerasopoulos and Richardson (1997) with 'Anjou' pear and Agar et al. (2000) in 'Bartlett' pear. ACC-oxidase activity increased during the first 4 months of storage and then decreased slowly until the end of storage as shown by Gerasopoulos and Richardson (1997) for 'Anjou' pear.

'Jonagold' showed a clearly inhibition of ACC-oxidase induced by the different CA conditions with a corresponding decrease in ethylene production. A residual effect of CA on ethylene production has also been measured by Brackmann et al. (1993) and Saquet et al. (2003).

The ethylene production of 'Conference' pear was very low at-harvest and increased gradually during storage (data not shown). The RA pears reached their maximum in ethylene levels at 4 months, while the CA stored fruits, only after 6 months of storage. RA fruits always showed the highest productions followed by the CA treatments of 2 kPa O<sub>2</sub> + 1 kPa CO<sub>2</sub>; 1 kPa O<sub>2</sub> + 3 kPa CO<sub>2</sub> and 0.5 kPa O<sub>2</sub> + 6.0 kPa CO<sub>2</sub>. As shown by the CO<sub>2</sub> release, the ethylene production was most inhibited in fruits held under 0.5 kPa O<sub>2</sub> + 6.0 kPa CO<sub>2</sub>. During shelf-life at 20 °C ethylene production in pear increased strongly from d 3, especially for the RA treatment, and then decreased sharply later (Figure 3).

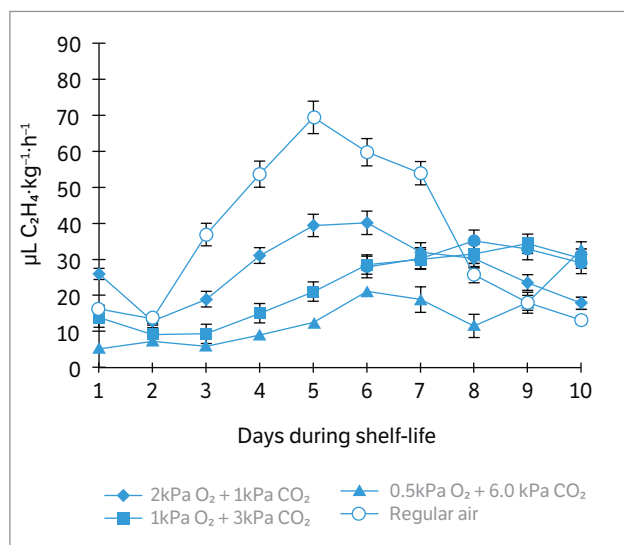
Ethylene production of 'Jonagold' apple during storage behaved similarly to 'Conference' pear (data not shown). However, for apple, the different CA conditions induced a stronger inhibition in ethylene production as well as parallel behaviour of ethylene production and CO<sub>2</sub> release. The

ethylene levels under 1 kPa O<sub>2</sub> + 3 kPa CO<sub>2</sub> and 0.5 kPa O<sub>2</sub> + 6.0 kPa CO<sub>2</sub> were substantially reduced. Low O<sub>2</sub> conditions reduce oxidative metabolism and enhance fermentation (Imahori et al. 2013) and ripening may also be delayed by ethanol (Asoda et al. 2009), especially by decreasing ACC-oxidase activity and ethylene production (Liu et al. 2012). Thewes et al. (2015) also observed lower ACC-oxidase activity in 'Royal Gala' apples when stored under O<sub>2</sub> partial pressures lower than 0.6 kPa.

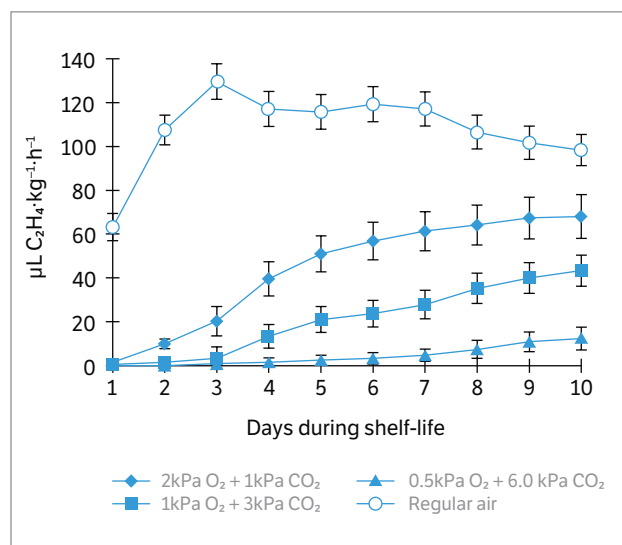
The residual effect of CA-storage on ethylene production, especially in apple fruits under 1 kPa O<sub>2</sub> + 3 kPa CO<sub>2</sub> and 0.5 kPa O<sub>2</sub> + 6.0 kPa CO<sub>2</sub>, persisted during the full 10 d shelf-life at 20 °C (Figure 4). However, the RA and the moderate CA treatment like 2 kPa O<sub>2</sub> + 1 kPa CO<sub>2</sub> proportionated high rates in ethylene production. Residual CA-effect during shelf-life are frequently verified in apples in 'Cox's Orange Pippin' and 'Royal Gala' (Johnston et al. 2006).

Lowering O<sub>2</sub> and/or increasing CO<sub>2</sub> partial pressures during CA storage can affect ethylene biosynthesis and its action on fruits. Early investigations decreasing O<sub>2</sub> from 3 to 1 kPa reduced ethylene biosynthesis by ~ 50% in apple (Burg and Thimann 1959). A further challenge was that O<sub>2</sub> is a co-substrate of ACC-oxidase and that the *K<sub>m</sub>* of this enzyme for O<sub>2</sub> *in vivo* ranges between 0.3 and 6.0 kPa in apple. Lelièvre et al. (1997) showed that low O<sub>2</sub> partial pressures decreased the activity of ACC-oxidase. However, investigations of Gorny and Kader (1996) showed that, apart from ACC-oxidase, the

→



**Figure 3.** Ethylene production of 'Conference' pear during a 10 d shelf-life at 20 °C after 6 months of storage. Vertical bars indicate standard deviation of the replicates.



**Figure 4.** Ethylene production of 'Jonagold' apples during a 10 d shelf-life at 20 °C after 6 months of storage. Vertical bars indicate standard deviation of the replicates.

activity of ACC-synthase was also reduced by lowering  $O_2$  in CA storage.

The presence of  $CO_2$  in CA affects ethylene biosynthesis by different mechanisms and biochemical pathways. Indeed  $CO_2$  stimulates ACC-oxidase activity *in vitro* with an optimal in the range of 2 kPa (John 1997). However, at higher partial pressures,  $CO_2$  acts as a competitive inhibitor of ethylene action (Burg and Burg 1967). In accordance with these observations, there are other results such as the use of  $CO_2$  partial pressures up to 5 kPa to inhibit ACC-oxidase and ACC-synthase (Bufler 1986) as well as the induction of *mRNA* (Gorny and Kader 1996). Detailed review on  $CO_2$  effects and mode of action of  $CO_2$  in ethylene metabolism are available in Pech et al. (2012).

Figure 5 shows the respiration rate of 'Conference' pear during 6 months of storage. From the low respiration at-harvest, it increased reaching a maximum at the fourth month. Pear fruit respiration was lowered as the  $O_2$  decreased and the  $CO_2$  increased partial pressures.

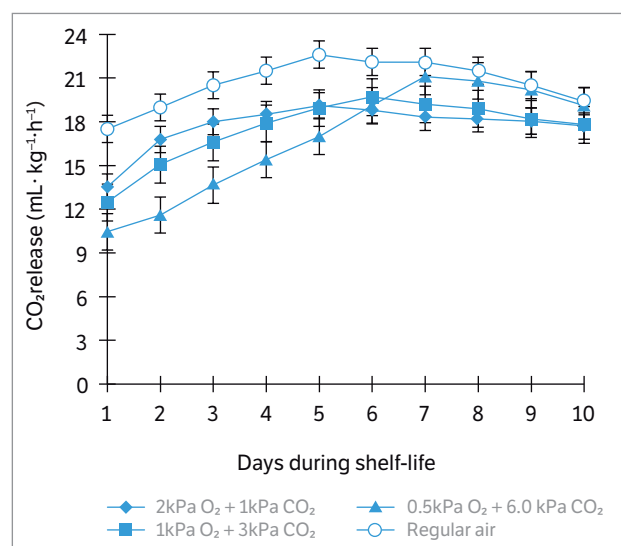
The  $CO_2$  release of pear during the 10 d shelf-life at 20 °C, after 6 months storage, is given in Figure 6. During the first 5 d a residual effect of CA conditions on pear respiration was observed; however, in the last 5 d, this effect practically disappeared.

'Jonagold' apple behaved similarly (Figure 7); however, apple showed a stronger residual effect of CA on respiration, especially when stored under 1 kPa  $O_2$  + 3 kPa  $CO_2$  or 0.5 kPa  $O_2$  + 6.0 kPa  $CO_2$ . During the full storage time, apples

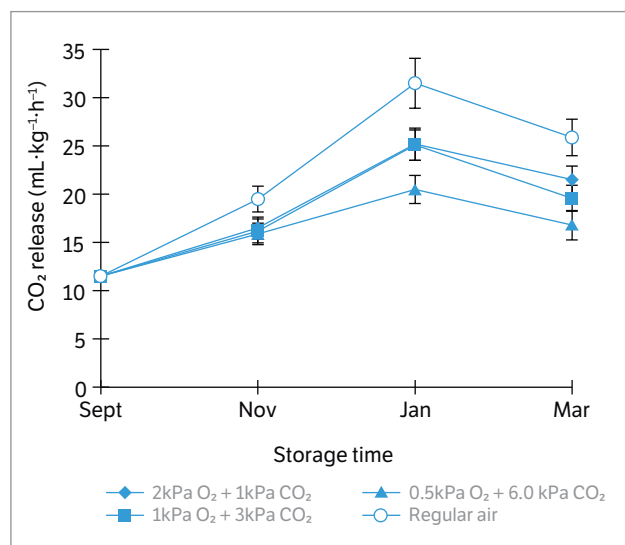
kept in RA showed the highest production of  $CO_2$ . Figure 8 shows results for  $CO_2$  release during shelf-life of 'Jonagold' apple. A pronounced inhibition of fruit metabolism even after 7 d in air at 20 °C can be seen.

Pear respiration measured at-harvest decreased in all treatments according to the CA conditions (Figure 9). The CA treatment 3 kPa  $O_2$  + 6 kPa  $CO_2$  induced an intermediary effect on respiration, with the strongest inhibition caused by 0.5 kPa  $O_2$  + 6.0 kPa  $CO_2$  followed by 0.5 kPa  $O_2$  + 0.5 kPa  $CO_2$ . Furthermore, pears in 0.5 kPa  $O_2$  + 6.0 kPa  $CO_2$

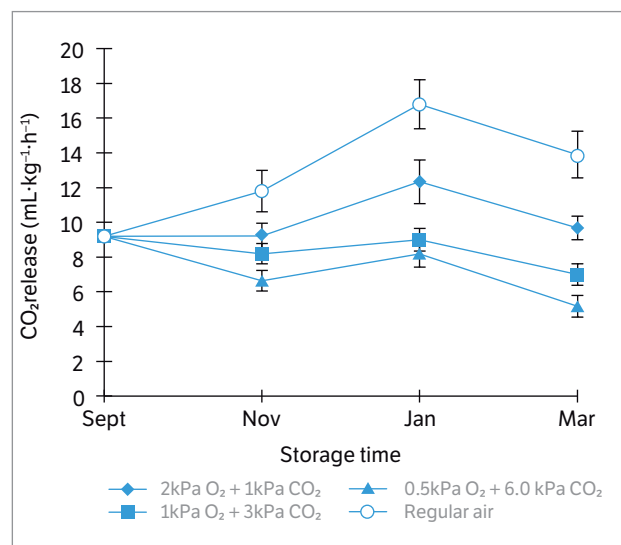
→



**Figure 6.** Respiration of 'Conference' pear during 10 d of shelf-life at 20 °C after 6 months of storage. Vertical bars indicate standard deviation of the replicates.



**Figure 5.** Respiration of 'Conference' pear during 6 months of storage.  $CO_2$  measurements were carried out every 2 months and during shelf-life at 20 °C. Vertical bars indicate standard deviation of the replicates.



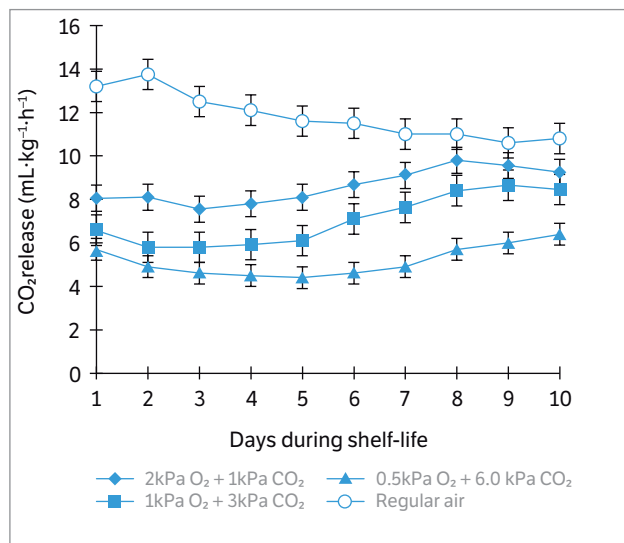
**Figure 7.** Respiration of 'Jonagold' apple during 6 months storage.  $CO_2$  measurements were carried out every 2 months and during shelf-life at 20 °C. Vertical bars indicate standard deviation of the replicates.

showed an increase in  $\text{CO}_2$  release from the second month indicating the triggering of anaerobic respiration prior to the other treatments.

The  $\text{CO}_2$  release of 'Jonagold' under CA storage at  $0^\circ\text{C}$  is presented in Figure 10. The RA stored apples released higher amounts of  $\text{CO}_2$  with maximum levels at the fourth month of storage. As observed in pear, the 0.5 kPa  $\text{O}_2$  + 6.0 kPa  $\text{CO}_2$  treatment caused the strongest inhibition in apple respiration. The 1.5 kPa  $\text{O}_2$  + 1.5 kPa  $\text{CO}_2$  and 0.5 kPa  $\text{O}_2$  + 0.5 kPa  $\text{CO}_2$  apple treatments gave a similar inhibition of  $\text{CO}_2$  release.

Figure 9b shows the  $\text{O}_2$  uptake of 'Conference' pear during storage at  $0^\circ\text{C}$ . RA stored pears took up more  $\text{O}_2$  than the other storage treatments, and the lowest values were measured in fruits kept in 0.5 kPa  $\text{O}_2$  + 6.0 kPa  $\text{CO}_2$  and 0.5 kPa  $\text{O}_2$  + 0.5 kPa  $\text{CO}_2$ . Both CA conditions proportionated very similar results indicating that the  $\text{O}_2$  uptake was more dependent on the  $\text{O}_2$  rather than on  $\text{CO}_2$  partial pressures. The strongest reduction in  $\text{O}_2$  uptake was detected after the first 2 months of storage, then  $\text{O}_2$  uptake remained low and stable up to the end of storage.

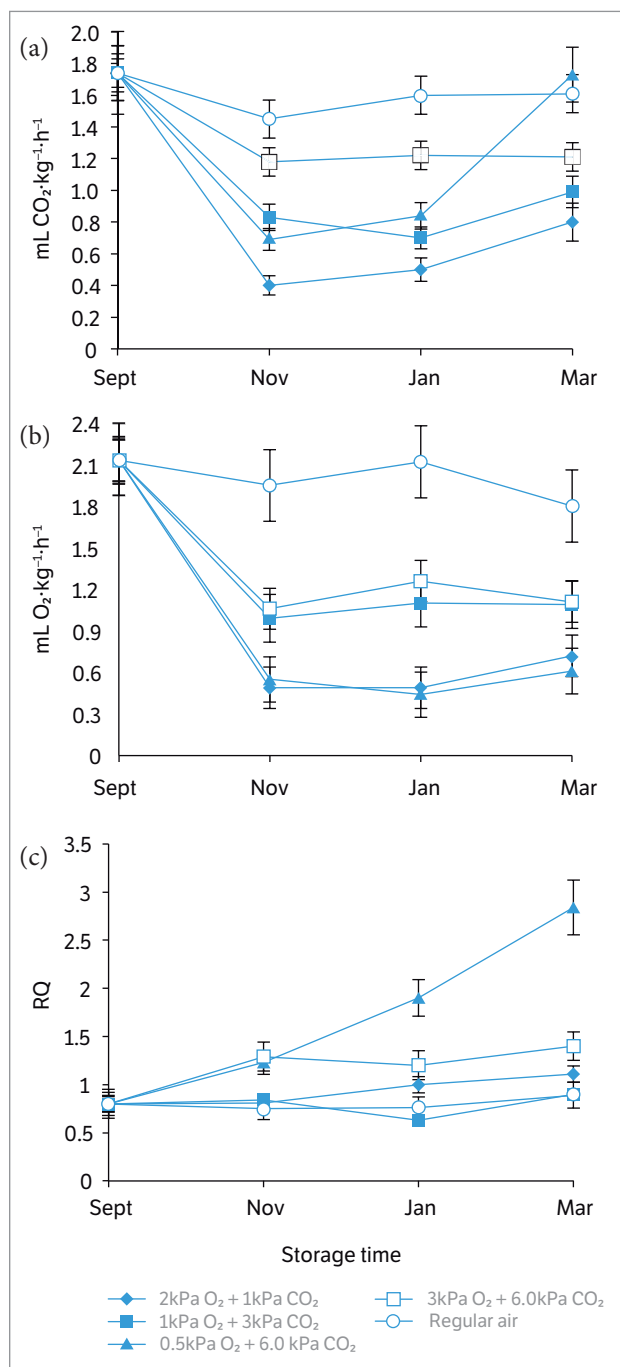
The  $\text{O}_2$  uptake of 'Jonagold' apple at  $0^\circ\text{C}$  is shown in Figure 10b. 'Jonagold' after harvest up to the second month of storage showed a marked inhibition in respiration rates. After this initial period, the  $\text{O}_2$  uptake remained constant at low levels. Apple fruits kept in RA showed a maximum  $\text{O}_2$  uptake at the fourth month of storage concomitantly with a maximum  $\text{CO}_2$  release. The lowest  $\text{O}_2$  uptake was measured



**Figure 8.** Respiration of 'Jonagold' apple during 10 d of shelf-life at  $20^\circ\text{C}$  after 6 months of storage. Vertical bars indicate standard deviation of the replicates.

under 0.5 kPa  $\text{O}_2$  + 6.0 kPa  $\text{CO}_2$  and 0.5 kPa  $\text{O}_2$  + 0.5 kPa  $\text{CO}_2$  with practically no difference between these treatments.

In 'Conference' pear (Figure 9c) and 'Jonagold' apple (Figure 10c) the extreme CA treatment with 0.5 kPa  $\text{O}_2$  + 6.0 kPa  $\text{CO}_2$  induced a continuous and very high increase in RQ during the full storage period. 'Conference' reached

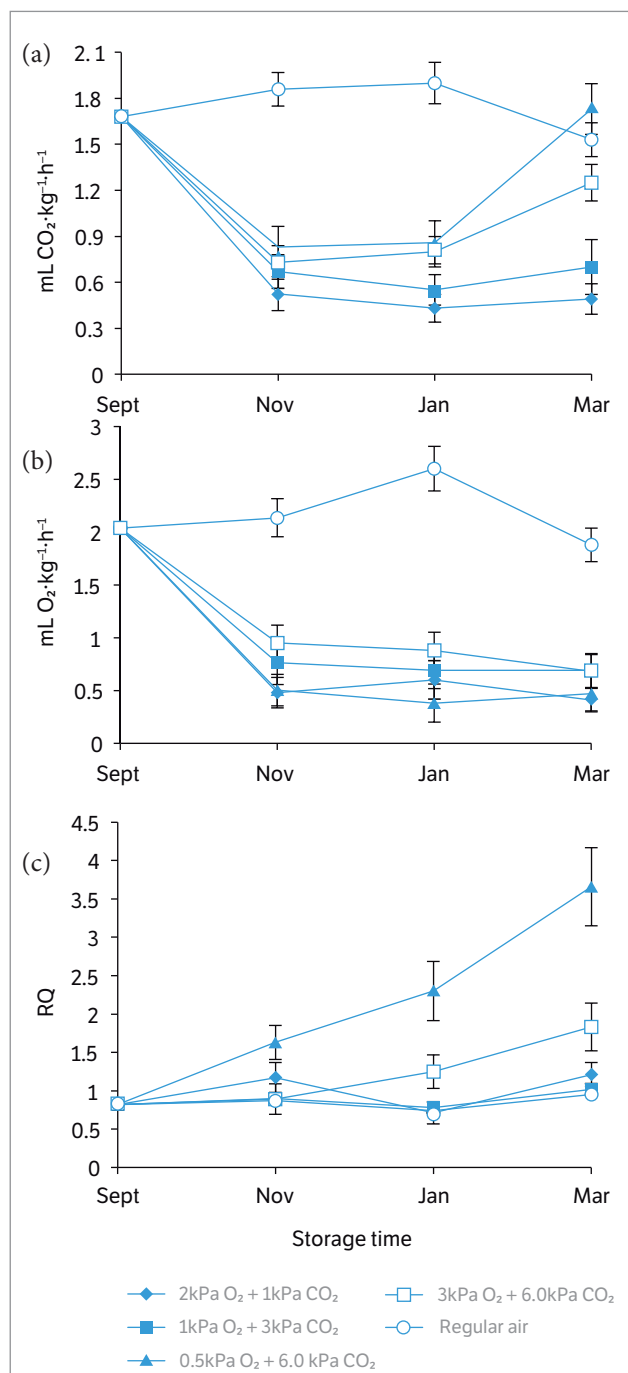


**Figure 9.**  $\text{CO}_2$  release (a),  $\text{O}_2$  uptake (b) and respiratory quotient (c) of stored 'Conference' pear. Vertical bars indicate standard deviation of replicates.



the highest RQ values of 2.8 at the end of storage, while 'Jonagold' apple increased up to 3.6. RQ values for fruits in RA and those under moderate CA conditions remained in the range of 1.0.

Results of fruit respiration showed a very good match with ethylene production during storage at 0 °C, and these



**Figure 10.** CO<sub>2</sub> release (a), O<sub>2</sub> uptake (b) and respiratory quotient (c) of stored 'Jonagold' apple. Vertical bars indicate standard deviation of replicates.

trends were very similar to the measurements during shelf-life at 20 °C; the only difference was the temperature effect on fruit metabolism.

CA treatments, which strongly inhibited fruit respiration, resulted in a corresponding lower CO<sub>2</sub> release from fruit after storage. A significant inhibition could be measured in 'Jonagold' apple even after 10 d of shelf-life. On the other hand, 'Conference' pear responded faster than apples to the restoration of aerobic conditions at 20 °C.

The increase in the RQ in these trials confirms that, under the more extreme CA conditions with 0.5 kPa O<sub>2</sub> + 6.0 kPa CO<sub>2</sub> and 3 kPa O<sub>2</sub> + 6 kPa CO<sub>2</sub>, fermentation started and at the same time increased ethanol and acetaldehyde production (data not shown). Gran and Beaudry (1993) reported about increased RQ values with a concomitant accumulation of ethanol in apple cultivars when O<sub>2</sub> partial pressures were below 2 kPa, agreeing then with Gasser et al. (2008).

Apart from the effects of CA storage on ethylene metabolism, low O<sub>2</sub> and/or high CO<sub>2</sub> partial pressures affect the activity of the various fruit respiratory enzymes. According to Kader (1986), high CO<sub>2</sub> inhibits the activity of different enzymes and can uncouple the oxidative phosphorylation. As reported by Knee (1973) and Monning (1983) the activity of succinate dehydrogenase is especially inhibited by CO<sub>2</sub>. Investigations of Lange (1997) on 'Bartlett' pear showed that the activity of cytochrome oxidase was reduced by high CO<sub>2</sub> partial pressures. Furthermore, Ke et al. (1995) reported an inhibition effect of high CO<sub>2</sub> combined with low O<sub>2</sub> partial pressures on the activity of pyruvate dehydrogenase in avocado fruit.

Investigations on the mode of action of CO<sub>2</sub> on some glycolytic enzymes are controversy. While Kerbel et al. (1988) measured a reduction in the activity of ATP- and PPI-phosphofructokinase in 'Bartlett' pear, Hess et al. (1993) could not observe this effect in avocado fruit.

Low O<sub>2</sub> partial pressures reduce the activity of cytochrome oxidase, but this, according to Solomos (1997), is improbable because the affinity of cytochrome oxidase for O<sub>2</sub> is very high. The mode of action of low O<sub>2</sub> partial pressures on the glycolytic enzymes or on the tricarboxylic acid cycle enzymes is not fully understood and, despite the advances in research technologies, not so much has been studied about this effect. According to McGlasson and Wills (1972) low O<sub>2</sub> inhibits enzymatic steps in the TCA cycle between either oxaloacetate or pyruvate and citrate or between 2-oxoglutarate and succinate. Results of Ke et al. (1995) investigating the



metabolism of avocado fruit show an inhibitory effect on the activity of pyruvate dehydrogenase. Many reviews discuss about the possible perception mechanisms and regulation of respiration in plant organs under hypoxia or anoxia, but not much in fruits (Zabalza et al. 2009; Gupta et al. 2009).

## CONCLUSION

'Jonagold' apple and 'Conference' pear stored for 6 months under regular air showed higher ACC-oxidase

activity, ethylene production and respiration rates. Under CA, the lower O<sub>2</sub> and/or the higher CO<sub>2</sub> partial pressures strongly inhibited the ACC-oxidase activity and ethylene production of apple and pear fruits. The CA condition 0.5 kPa O<sub>2</sub> + 6.0 kPa CO<sub>2</sub> caused the strongest suppression in ACC-oxidase activity, ethylene production and fruit respiration and, consequently, higher RQ values in both apple and pear fruits. Fruit metabolism was strongly suppressed in 'Jonagold' apple than in 'Conference' pear, including the persistence of a marked residual effect of CA in 'Jonagold' apple during the full 10 d shelf-life at 20 °C.

## REFERENCES

- Agar, I. T., Biasi, W. V. and Mitcham, E. J. (2000). Temperature and exposure time during ethylene conditioning affect ripening of 'Bartlett' pears. *Journal of Agricultural and Food Chemistry*, 48, 165-170.
- Asoda, T. H., Kato, M. and Suzuki, Y. (2009). Effects of postharvest ethanol vapor treatment on ethylene responsiveness in broccoli. *Postharvest Biology and Technology*, 52, 216-220. <http://dx.doi.org/10.1016/j.postharvbio.2008.09.015>.
- Bower, J. H., Biasi, W. V. and Mitcham, E. J. (2003). Effect of ethylene in the storage environment on quality of 'Bartlett pears'. *Postharvest Biology and Technology*, 28, 371-379. [http://dx.doi.org/10.1016/S0925-5214\(02\)00210-7](http://dx.doi.org/10.1016/S0925-5214(02)00210-7).
- Brackmann, A., Streif, J. and Bangerth, F. (1993). Relationship between a reduced aroma production and lipid metabolism of apples after long-term controlled atmosphere storage. *Journal of the American Society for Horticultural Science*, 118, 243-247.
- Bufler, G. (1986). Die Regulation der Ethylensynthese von Äpfeln während der Fruchtreife und Lagerung. *Erwerbsobstbau*, 28, 164-166.
- Burg, S. P. and Burg, E. A. (1967). Molecular requirements for the biological activity of ethylene. *Plant Physiology*, 42, 144-145.
- Burg, S. P. and Thimann, K. V. (1959). The physiology of ethylene formation in apples. *Proceedings of the National Academic Science*, 45, 335-344.
- Choi, S. J., Bufler, G. and Bangerth, F. (1994). Ethylensensitivität von Apfel- und Tomatenfrüchten während ihrer Entwicklung. *Gartenbauwissenschaft*, 59, 154-158.
- De Wild, H. P. J., Woltering, E. J. and Peppelenbos, H. W. (1999). Carbon dioxide and 1-MCP inhibit ethylene production and respiration of pear fruit by different mechanisms. *Journal of Experimental Botany*, 50, 837-844. <http://dx.doi.org/10.1093/jxb/50.335.837>.
- Fernie, A. R., Carrari, F. and Sweetlove, L. J. (2004). Respiratory metabolism: glycolysis, the TCA cycle and mitochondrial electron transport. *Current Opinion in Plant Biology*, 7, 254-261. <http://dx.doi.org/10.1016/j.pbi.2004.03.007>.
- Fonseca, S., Monteiro, L., Barreiro, M. G. and Pais, M. S. (2005). Expression of genes encoding cell wall modifying enzymes is induced by cold storage and reflects changes in pear fruit texture. *Journal of Experimental Botany*, 56(418), 2029-2036.
- Gasser, F., Eppler, T., Naunheim, W., Gabioud, S. and Hoehn, E. (2008). Control of the critical oxygen level during dynamic CA storage of apple by monitoring respiration as well as chlorophyll fluorescence. *Acta Horticulturae*, 796, 69-76. <http://dx.doi.org/10.17660/ActaHortic.2008.796.6>.
- Gerasopoulos, D. and Richardson, D. G. (1997). Storage-temperature-dependent time separation of softening and chlorophyll loss from the autocatalytic ethylene pathway and other ripening events of 'Anjou' pears. *Journal of the American Society for Horticultural Science*, 122, 680-685.
- Gorny, J. R. and Kader, A. A. (1996). Regulation of ethylene biosynthesis in climacteric apple fruit by elevated CO<sub>2</sub> and reduced O<sub>2</sub> atmospheres. *Postharvest Biology and Technology*, 9, 311-323. [http://dx.doi.org/10.1016/S0925-5214\(96\)00040-3](http://dx.doi.org/10.1016/S0925-5214(96)00040-3).
- Gran, C. D. and Beaudry, R. M. (1993). Determination of the low oxygen limit for several commercial apple cultivars by respiratory quotient breakpoint. *Postharvest Biology and Technology*, 3, 259-267. [http://dx.doi.org/10.1016/0925-5214\(93\)90061-7](http://dx.doi.org/10.1016/0925-5214(93)90061-7).

- Gupta, K. J., Zabalza, A. and van Dongen, J. T. (2009). Regulation of respiration when the oxygen availability changes. *Physiologia Plantarum*, 137, 383-391. <http://dx.doi.org/10.1111/j.1399-3054.2009.01253.x>.
- Hess, B., Ke, D. and Kader, A. A. (1993). Changes in intracellular pH, ATP, and glycolytic enzymes in Hass avocado in response to low O<sub>2</sub> and high CO<sub>2</sub> stresses. Proceedings of the 6<sup>th</sup> International Controlled Atmosphere Research Conference; Ithaca, USA.
- Imahori, Y., Yamamoto, K., Tanaka, H. and Bai, J. (2013). Residual effects of low oxygen storage of mature green fruit on ripening processes and ester biosynthesis during ripening in bananas. *Postharvest Biology and Technology*, 77, 19-27. <http://dx.doi.org/10.1016/j.postharvbio.2012.11.004>.
- John, P. (1997). Ethylene biosynthesis: The role of 1-aminocyclopropane-1-carboxylate (ACC) oxidase, and its possible evolutionary origin. *Physiologia Plantarum*, 100, 583-592. <http://dx.doi.org/10.1111/j.1399-3054.1997.tb03064.x>.
- Johnston, J. W., Gunaseelan, K., Pidakala, P., Wang, M. and Schaffer, R. J. (2009). Co-ordination of early and late ripening events in apples is regulated through differential sensitivities to ethylene. *Journal of Experimental Botany*, 60, 2689-2699. <http://dx.doi.org/10.1093/jxb/erp122>.
- Johnston, J. W., Hewett, E. W. and Hertog, M. L. A. T. M. (2006). Characterisation of 'Royal Gala' and 'Cox's Orange Pippin' apple (*Malus domestica*) softening during controlled atmosphere storage. *New Zealand Journal of Crop and Horticultural Science*, 34, 73-83. <http://dx.doi.org/10.1080/01140671.2006.9514390>.
- Kader, A. A. (1986). Biochemical and physiological basis for effects of controlled and modified atmospheres on fruits and vegetables. *Food Technology*, 40, 99-104.
- Kader, A. A. (1997). Biological bases of O<sub>2</sub> and CO<sub>2</sub> effects on postharvest-life of horticultural perishables. In CA 97. Seventh International Controlled Atmosphere Research Conference, Davis, California, 4, 160-163.
- Ke, D., Yahia, E., Hess, B., Zhou, L. and Kader, A. A. (1995). Regulation of fermentative metabolism in avocado fruit under oxygen and carbon dioxide stresses. *Journal of the American Society for Horticultural Science*, 120, 481-490.
- Kerbel, E. L., Kader, A. A. and Romani, R. J. (1988). Effects of elevated CO<sub>2</sub> concentrations on glycolysis in intact Bartlett pear fruit. *Plant Physiology*, 86, 1205-1209.
- Knee, M. (1973). Effects of controlled atmosphere storage on respiratory metabolism of apple fruit tissue. *Journal of Science of Food Agriculture*, 24, 1289-1298. <http://dx.doi.org/10.1002/jsfa.2740241019>.
- Lange, D. L. (1997). High CO<sub>2</sub> effects on pear fruit respiratory metabolism. Proceedings of the 17<sup>th</sup> International Controlled Atmosphere Research Conference; Davis, USA.
- Lelièvre, J. M., Latché, A., Jones, B., Bouzayen, M. and Pech, J. C. (1997). Ethylene and fruit ripening. *Physiologia Plantarum*, 101, 727-739.
- Liu, W. W., Qi, H. Y., Xu, B. H., Li, Y., Tian, X. B., Jiang, Y. Y. and Lv, D. Q. (2012). Ethanol treatment inhibits internal ethylene concentrations and enhances ethyl ester production during storage of oriental sweet melons (*Cucumis melo* var. Makuwa Makino). *Postharvest Biology and Technology*, 67, 75-83. <http://dx.doi.org/10.1016/j.postharvbio.2011.12.015>.
- McGlasson, W. B. and Wills, R. B. H. (1972). Effects of oxygen and carbon dioxide on respiration, storage life and organic acids of green bananas. *Australian Journal of Biological Science*, 25, 35-42.
- Meheriuk, M., Prange, R. K., Lidster, P. D. and Porrit, S. W. (1994). Postharvest disorders of apples and pears. Ottawa: Communications Branch, Agriculture Canada.
- Monning, A. (1983). Mitochondriale Atmungsaktivitäten von Früchten der Sorten Cox Orange und Alexander Lucas nach Belastung mit erhöhten CO<sub>2</sub>- bzw. erniedrigten O<sub>2</sub>-Konzentrationen (Master's thesis). Bonn: Bonn University.
- Pech, J. C., Purgatto, E., Bouzayen, M. and Latché, A. (2012). Ethylene and fruit ripening. In M. T. McManus (Ed.), *Annual plant reviews. Volume 44: the plant hormone ethylene*. Oxford: Wiley-Blackwell, 275-304.
- Pedreschi, R., Franck, C., Lammertyn, J., Erban, A., Kopka, J., Hertog, M. and Nicolai, B. (2009). Metabolic profiling of Conference pears under low oxygen stress. *Postharvest Biology and Technology*, 51, 123-130. <http://dx.doi.org/10.1016/j.postharvbio.2008.05.019>.
- Saquet, A. A. (2001). Untersuchungen zur Entstehung physiologischer Fruchterkrankungen sowie zur mangelhaften Aromabildung von 'Conference' Birnen und 'Jonagold' Äpfeln unter verschiedenen CA-Lagerbedingungen (PhD thesis). Stuttgart: Hohenheim University.

- Saquet, A. A. and Streif, J. (2006). Fermentative metabolism in 'Conference' pears under various storage conditions. *Journal of Horticultural Science and Biotechnology*, 81, 910-914. <http://dx.doi.org/10.1080/14620316.2006.11512158>.
- Saquet, A. A. and Streif, J. (2008). Fermentative metabolism in 'Jonagold' apples under controlled atmosphere storage. *European Journal of Horticultural Science*, 73, 43-46.
- Saquet, A. A., Streif, J. and Bangerth, F. (2000). Changes in ATP, ADP and pyridine nucleotide levels related to the incidence of physiological disorders in 'Conference' pears and 'Jonagold' apples during controlled atmosphere storage. *Journal of Horticultural Science and Biotechnology*, 75, 243-249. <http://dx.doi.org/10.1080/14620316.2000.11511231>.
- Saquet, A. A., Streif, J. and Bangerth, F. (2003). Energy metabolism and membrane lipid alterations in relation to brown heart development in 'Conference' pears during delayed controlled atmosphere storage. *Postharvest Biology and Technology*, 30, 123-132. [http://dx.doi.org/10.1016/S0925-5214\(03\)00099-1](http://dx.doi.org/10.1016/S0925-5214(03)00099-1).
- Solomos, T. (1997). Effects of hypoxia on the senescence of horticultural crops. *Proceedings of the 17<sup>th</sup> International Controlled Atmosphere Research Conference*; Davis, USA.
- Streif, J. (1992). Ernte, Lagerung und Aufbereitung. In F. Winter and E. Lucas (Eds.), *Lucas' Anleitung zum Obstbau*. 31. ed. (p. 304-337). Stuttgart: Eugen Ulmer.
- Thewes, F. R., Both, V., Brackmann, A., Weber, A. and Anese, R. O. (2015). Dynamic controlled atmosphere and ultralow oxygen on 'Gala' mutants quality maintenance. *Food Chemistry*, 188, 62-70. <http://dx.doi.org/10.1016/j.foodchem.2015.04.128>.
- Thompson, A. K. (2013). *Controlled atmosphere storage of fruits and vegetables*. 3. ed. Wallingford: CAB International.
- Weber, A., Brackmann, A., Both, V., Pavanello, E. P., Anese, R. O. and Thewes, F. R. (2015). Respiratory quotient: innovative method for monitoring 'Royal Gala' apple storage in a dynamic controlled atmosphere. *Scientia Agricola*, 72, 28-33. <http://dx.doi.org/10.1590/0103-9016-2013-0429>.
- Zabalza, A., van Dongen, J. T., Froehlich, A., Oliver, S. N., Faix, B., Gupta, K. J. and Geigenberger, P. (2009). Regulation of respiration and fermentation to control the plant internal oxygen concentration. *Plant Physiology*, 149, 1087-1098. <http://dx.doi.org/10.1104/pp.108.129288>.